

# Statement and Return Report by Election District

General Election - 11/08/2022

Queens County - All Parties and Independent Bodies

#### Statement and Return Report by ED/AD General Election - 11/08/2022 Queens County



# All Parties and Independent Bodies

001/23		
PUBLIC COUNTER	1,071	
MANUALLY COUNTED EMERGENCY	0	
ABSENTEE / MILITARY	57	
FEDERAL	0	
AFFIDAVIT	11	
Total Ballots	1,139	
Less - Inapplicable Federal/Special Presidential Ballots	0	
Total Applicable Ballots	1,139	
THOMAS P. DINAPOLI (DEMOCRATIC)	235	
PAUL RODRIGUEZ (REPUBLICAN)	688	
PAUL RODRIGUEZ (CONSERVATIVE)	162	
THOMAS P. DINAPOLI (WORKING FAMILIES)	25	
Total Votes	1,110	
Unrecorded	29	
02/23		
PUBLIC COUNTER	984	
MANUALLY COUNTED EMERGENCY	0	
ABSENTEE / MILITARY	80	
FEDERAL	0	
AFFIDAVIT	5	
Total Ballots	1,069	
Less - Inapplicable Federal/Special Presidential Ballots	0	
Total Applicable Ballots	1,069	
THOMAS P. DINAPOLI (DEMOCRATIC)	197	
PAUL RODRIGUEZ (REPUBLICAN)	706	
PAUL RODRIGUEZ (CONSERVATIVE)	110	
THOMAS P. DINAPOLI (WORKING FAMILIES)	27	
Total Votes	1,040	
Unrecorded	29	
03/23		
PUBLIC COUNTER	307	
MANUALLY COUNTED EMERGENCY	0	
ABSENTEE / MILITARY	<u></u>	
FEDERAL	0	
AFFIDAVIT	3	
Total Ballots	329	
Less - Inapplicable Federal/Special Presidential Ballots	0	
Total Applicable Ballots	329	
THOMAS P. DINAPOLI (DEMOCRATIC)	81	
PAUL RODRIGUEZ (REPUBLICAN)	208	
PAUL RODRIGUEZ (REPUBLICAN) PAUL RODRIGUEZ (CONSERVATIVE)	27	
THOMAS P. DINAPOLI (WORKING FAMILIES)	5	
Total Votes	321	
Unrecorded	8	

#### Statement and Return Report by ED/AD General Election - 11/08/2022 Queens County



#### All Parties and Independent Bodies

/23	
PUBLIC COUNTER	944
MANUALLY COUNTED EMERGENCY	0
ABSENTEE / MILITARY	71
FEDERAL	2
AFFIDAVIT	15
Total Ballots	1,032
Less - Inapplicable Federal/Special Presidential Ballots	(2)
Total Applicable Ballots	1,030
THOMAS P. DINAPOLI (DEMOCRATIC)	308
PAUL RODRIGUEZ (REPUBLICAN)	614
PAUL RODRIGUEZ (CONSERVATIVE)	57
THOMAS P. DINAPOLI (WORKING FAMILIES)	26
UNATTRIBUTABLE WRITE-IN (WRITE-IN)	1
Total Votes	1,006
Unrecorded	24
23	
PUBLIC COUNTER	1,016
MANUALLY COUNTED EMERGENCY	0
ABSENTEE / MILITARY	56
FEDERAL	1
AFFIDAVIT	13
Total Ballots	1,086
Less - Inapplicable Federal/Special Presidential Ballots	(1)
Total Applicable Ballots	1,085
THOMAS P. DINAPOLI (DEMOCRATIC)	262
PAUL RODRIGUEZ (REPUBLICAN)	706
PAUL RODRIGUEZ (CONSERVATIVE)	67
THOMAS P. DINAPOLI (WORKING FAMILIES)	29
EFFRAIM ALONI (WRITE-IN)	1
Total Votes	1,065
Unrecorded	20

#### Statement and Return Report by ED/AD General Election - 11/08/2022 **Queens County**



# All Parties and Independent Bodies

06/23		
PUBLIC COUNTER	949	
MANUALLY COUNTED EMERGENCY	0	
ABSENTEE / MILITARY	68	
FEDERAL	1	
AFFIDAVIT	20	
Total Ballots	1,038	
Less - Inapplicable Federal/Special Presidential Ballots	(1)	
Total Applicable Ballots	1,037	
THOMAS P. DINAPOLI (DEMOCRATIC)	273	
PAUL RODRIGUEZ (REPUBLICAN)	640	
PAUL RODRIGUEZ (CONSERVATIVE)	66	
THOMAS P. DINAPOLI (WORKING FAMILIES)	37	
Total Votes	1,016	
Unrecorded	21	
7/23		
PUBLIC COUNTER	1,004	
MANUALLY COUNTED EMERGENCY	0	
ABSENTEE / MILITARY	84	
FEDERAL	1	
AFFIDAVIT	11	
Total Ballots	1,100	
Less - Inapplicable Federal/Special Presidential Ballots	(1)	
Total Applicable Ballots	1,099	
THOMAS P. DINAPOLI (DEMOCRATIC)	341	
PAUL RODRIGUEZ (REPUBLICAN)	644	
PAUL RODRIGUEZ (CONSERVATIVE)	48	
THOMAS P. DINAPOLI (WORKING FAMILIES)	38	
WILLIAM K SCHMIDT (WRITE-IN)	1	
Total Votes	1,072	
Unrecorded	27	
8/23		
PUBLIC COUNTER	769	
MANUALLY COUNTED EMERGENCY	0	
ABSENTEE / MILITARY	51	
FEDERAL	2	
AFFIDAVIT	7	
Total Ballots	829	
Less - Inapplicable Federal/Special Presidential Ballots	(2)	
Total Applicable Ballots	827	
THOMAS P. DINAPOLI (DEMOCRATIC)	301	
PAUL RODRIGUEZ (REPUBLICAN)	409	
PAUL RODRIGUEZ (CONSERVATIVE)	50	
THOMAS P. DINAPOLI (WORKING FAMILIES)	45	
Total Votes	805	
Unrecorded	22	

#### Statement and Return Report by ED/AD General Election - 11/08/2022 Queens County



# All Parties and Independent Bodies

09/23		
PUBLIC COUNTER	436	
MANUALLY COUNTED EMERGENCY	0	
ABSENTEE / MILITARY	45	
FEDERAL	0	
AFFIDAVIT	6	
Total Ballots	487	
Less - Inapplicable Federal/Special Presidential Ballots	0	
Total Applicable Ballots	487	
THOMAS P. DINAPOLI (DEMOCRATIC)	221	
PAUL RODRIGUEZ (REPUBLICAN)	193	
PAUL RODRIGUEZ (CONSERVATIVE)	33	
THOMAS P. DINAPOLI (WORKING FAMILIES)	27	
Total Votes	474	
Unrecorded	13	
0/23		
PUBLIC COUNTER	903	
MANUALLY COUNTED EMERGENCY	0	
ABSENTEE / MILITARY	68	
FEDERAL	0	
AFFIDAVIT	13	
Total Ballots	984	
Less - Inapplicable Federal/Special Presidential Ballots	0	
Total Applicable Ballots	984	
THOMAS P. DINAPOLI (DEMOCRATIC)	317	
PAUL RODRIGUEZ (REPUBLICAN)	542	
PAUL RODRIGUEZ (CONSERVATIVE)	45	
THOMAS P. DINAPOLI (WORKING FAMILIES)	41	
UNATTRIBUTABLE WRITE-IN (WRITE-IN)	1	
Total Votes	946	
Unrecorded	38	
1/23		
PUBLIC COUNTER	545	
MANUALLY COUNTED EMERGENCY	0	
ABSENTEE / MILITARY	29	
FEDERAL	1	
AFFIDAVIT	4	
Total Ballots	579	
Less - Inapplicable Federal/Special Presidential Ballots	(1)	
Total Applicable Ballots	578	
THOMAS P. DINAPOLI (DEMOCRATIC)	335	
PAUL RODRIGUEZ (REPUBLICAN)	164	
PAUL RODRIGUEZ (CONSERVATIVE)	15	
THOMAS P. DINAPOLI (WORKING FAMILIES)	32	
Total Votes	546	
Unrecorded	32	

#### Statement and Return Report by ED/AD General Election - 11/08/2022 Queens County



#### **All Parties and Independent Bodies** State Comptroller (Citywide), vote for 1

State Comptroller (Citywide), vote to	/1 1	A STANDARD OF THE STANDARD OF
2/23		
PUBLIC COUNTER	170	
MANUALLY COUNTED EMERGENCY	0	
ABSENTEE / MILITARY	19	
FEDERAL	0	
AFFIDAVIT	10	
Total Ballots	199	
Less - Inapplicable Federal/Special Presidential Ballots	0	
Total Applicable Ballots	199_	
THOMAS P. DINAPOLI (DEMOCRATIC)	121	
PAUL RODRIGUEZ (REPUBLICAN)	44	
PAUL RODRIGUEZ (CONSERVATIVE)	3	
THOMAS P. DINAPOLI (WORKING FAMILIES)	19	
Total Votes	187	
Unrecorded	12	
3/23		
PUBLIC COUNTER	525	
MANUALLY COUNTED EMERGENCY	0	
ABSENTEE / MILITARY	24	
FEDERAL	2	
AFFIDAVIT	6	
Total Ballots	557	
Less - Inapplicable Federal/Special Presidential Ballots	(2)	
Total Applicable Ballots	555	
THOMAS P. DINAPOLI (DEMOCRATIC)	291	
PAUL RODRIGUEZ (REPUBLICAN)	158	
PAUL RODRIGUEZ (CONSERVATIVE)	22	
THOMAS P. DINAPOLI (WORKING FAMILIES)	66	
Total Votes	537	
Unrecorded	18	
4/23	.0	
PUBLIC COUNTER	512	
MANUALLY COUNTED EMERGENCY	0	
ABSENTEE / MILITARY	13	
FEDERAL	0	
AFFIDAVIT	5	
Total Ballots	530	
Less - Inapplicable Federal/Special Presidential Ballots	0	
Total Applicable Ballots	530	
THOMAS P. DINAPOLI (DEMOCRATIC)	235	
PAUL RODRIGUEZ (REPUBLICAN)	241	
PAUL RODRIGUEZ (CONSERVATIVE)	17	
THOMAS P. DINAPOLI (WORKING FAMILIES)	13	
Total Votes	506	
Unrecorded	24	

#### Statement and Return Report by ED/AD General Election - 11/08/2022 Queens County



## All Parties and Independent Bodies

State Comptroller (Citywide), vote to	r 1	The same of the sa
015/23		
PUBLIC COUNTER	585	
MANUALLY COUNTED EMERGENCY	0	
ABSENTEE / MILITARY	22	
FEDERAL	1	
AFFIDAVIT	5	
Total Ballots	613	
Less - Inapplicable Federal/Special Presidential Ballots	(1)	
Total Applicable Ballots	612	
THOMAS P. DINAPOLI (DEMOCRATIC)	285	
PAUL RODRIGUEZ (REPUBLICAN)	253	
PAUL RODRIGUEZ (CONSERVATIVE)	25	
THOMAS P. DINAPOLI (WORKING FAMILIES)	21	
Total Votes	584	
Unrecorded	28	
16/23		
PUBLIC COUNTER	342	
MANUALLY COUNTED EMERGENCY	0	
ABSENTEE / MILITARY	11	
FEDERAL	0	
AFFIDAVIT	1	
Total Ballots	354	
Less - Inapplicable Federal/Special Presidential Ballots	0	
Total Applicable Ballots	354	
THOMAS P. DINAPOLI (DEMOCRATIC)	179	
PAUL RODRIGUEZ (REPUBLICAN)	131	
PAUL RODRIGUEZ (CONSERVATIVE)	12	
THOMAS P. DINAPOLI (WORKING FAMILIES)	13	
Total Votes	335	
Unrecorded	19	
17/23	<del>`</del>	
PUBLIC COUNTER	525	
MANUALLY COUNTED EMERGENCY	0	
ABSENTEE / MILITARY	24	
FEDERAL	1	
AFFIDAVIT	5	
Total Ballots	555	
Less - Inapplicable Federal/Special Presidential Ballots	(1)	
Total Applicable Ballots	554	
THOMAS P. DINAPOLI (DEMOCRATIC)	140	
PAUL RODRIGUEZ (REPUBLICAN)	354	
PAUL RODRIGUEZ (CONSERVATIVE)	33	
THOMAS P. DINAPOLI (WORKING FAMILIES)	13	
Total Votes	540	
Unrecorded	14	

#### Statement and Return Report by ED/AD General Election - 11/08/2022 Queens County



# All Parties and Independent Bodies

State Comptroller	(Citywide)	), vote	for 1
-------------------	------------	---------	-------

18/23		
PUBLIC COUNTER	515	
MANUALLY COUNTED EMERGENCY	0	
ABSENTEE / MILITARY	32	
FEDERAL	0	
AFFIDAVIT	10	
Total Ballots	557	
Less - Inapplicable Federal/Special Presidential Ballots	0	
Total Applicable Ballots	557	
THOMAS P. DINAPOLI (DEMOCRATIC)	372	
PAUL RODRIGUEZ (REPUBLICAN)	125	
PAUL RODRIGUEZ (CONSERVATIVE)	11	
THOMAS P. DINAPOLI (WORKING FAMILIES)	39	
Total Votes	547	
Unrecorded	10	
19/23	10	
PUBLIC COUNTER	24	
MANUALLY COUNTED EMERGENCY	<u>34</u> 0	
ABSENTEE / MILITARY	38	
FEDERAL	0	
AFFIDAVIT	1	
Total Ballots	<b>73</b>	
Less - Inapplicable Federal/Special Presidential Ballots		
Total Applicable Ballots	73	
THOMAS P. DINAPOLI (DEMOCRATIC)	61	
PAUL RODRIGUEZ (REPUBLICAN)	3	
PAUL RODRIGUEZ (CONSERVATIVE)	1	
THOMAS P. DINAPOLI (WORKING FAMILIES)	6	
Total Votes	71	
Unrecorded	2	
0/23		
PUBLIC COUNTER	360	
MANUALLY COUNTED EMERGENCY	0	
ABSENTEE / MILITARY	28	
FEDERAL	0	
AFFIDAVIT	9	
Total Ballots	397	
Less - Inapplicable Federal/Special Presidential Ballots	0	
Total Applicable Ballots	397	
THOMAS P. DINAPOLI (DEMOCRATIC)	298	
PAUL RODRIGUEZ (REPUBLICAN)	39	
PAUL RODRIGUEZ (CONSERVATIVE)	9	
THOMAS P. DINAPOLI (WORKING FAMILIES)	20	
Total Votes	366	
Unrecorded	31	

#### Statement and Return Report by ED/AD General Election - 11/08/2022 Queens County



# All Parties and Independent Bodies

021/23		
PUBLIC COUNTER	444	
MANUALLY COUNTED EMERGENCY	0	
ABSENTEE / MILITARY	37	
FEDERAL	0	
AFFIDAVIT	11	
Total Ballots	492	
Less - Inapplicable Federal/Special Presidential Ballots	0	
Total Applicable Ballots	492	
THOMAS P. DINAPOLI (DEMOCRATIC)	322	
PAUL RODRIGUEZ (REPUBLICAN)	102	
PAUL RODRIGUEZ (CONSERVATIVE)	11	
THOMAS P. DINAPOLI (WORKING FAMILIES)	10	
UNCOUNTED WRITE-IN PER STATUTE (WRITE-IN)	1	
Total Votes	446	
Unrecorded	46	
022/23		
PUBLIC COUNTER	138	
MANUALLY COUNTED EMERGENCY	0	
ABSENTEE / MILITARY	18	
FEDERAL	0	
AFFIDAVIT	6	
Total Ballots	162	
Less - Inapplicable Federal/Special Presidential Ballots	0	
Total Applicable Ballots	162	
THOMAS P. DINAPOLI (DEMOCRATIC)	135	
PAUL RODRIGUEZ (REPUBLICAN)	9	
PAUL RODRIGUEZ (CONSERVATIVE)	1	
THOMAS P. DINAPOLI (WORKING FAMILIES)	1	
Total Votes	146	
Unrecorded	16	
023/23		
PUBLIC COUNTER	424	
MANUALLY COUNTED EMERGENCY	0	
ABSENTEE / MILITARY	33	
FEDERAL	0	
AFFIDAVIT	17	
Total Ballots	474	
Less - Inapplicable Federal/Special Presidential Ballots	0	
Total Applicable Ballots	474_	
THOMAS P. DINAPOLI (DEMOCRATIC)	269	
PAUL RODRIGUEZ (REPUBLICAN)	147	
PAUL RODRIGUEZ (CONSERVATIVE)	3	
THOMAS P. DINAPOLI (WORKING FAMILIES)	6	
Total Votes	425	
Unrecorded	49	

#### Statement and Return Report by ED/AD General Election - 11/08/2022 Queens County



#### All Parties and Independent Bodies

23	
PUBLIC COUNTER	239
MANUALLY COUNTED EMERGENCY	0
ABSENTEE / MILITARY	23
FEDERAL	0
AFFIDAVIT	12
Total Ballots	274
Less - Inapplicable Federal/Special Presidential Ballots	0
Total Applicable Ballots	274
THOMAS P. DINAPOLI (DEMOCRATIC)	204
PAUL RODRIGUEZ (REPUBLICAN)	35
PAUL RODRIGUEZ (CONSERVATIVE)	4
THOMAS P. DINAPOLI (WORKING FAMILIES)	9
Total Votes	252
Unrecorded	22
23	
PUBLIC COUNTER	500
MANUALLY COUNTED EMERGENCY	0
ABSENTEE / MILITARY	37
FEDERAL	5
AFFIDAVIT	10
Total Ballots	552
Less - Inapplicable Federal/Special Presidential Ballots	(5)
Total Applicable Ballots	547
THOMAS P. DINAPOLI (DEMOCRATIC)	266
PAUL RODRIGUEZ (REPUBLICAN)	194
PAUL RODRIGUEZ (CONSERVATIVE)	17
THOMAS P. DINAPOLI (WORKING FAMILIES)	11
MONAU LOPRANSKY (WRITE-IN)	1
UNATTRIBUTABLE WRITE-IN (WRITE-IN)	1
Total Votes	490
Unrecorded	57

#### Statement and Return Report by ED/AD General Election - 11/08/2022 Queens County



#### All Parties and Independent Bodies

/23	
PUBLIC COUNTER	317
MANUALLY COUNTED EMERGENCY	0
ABSENTEE / MILITARY	15
FEDERAL	0
AFFIDAVIT	3
Total Ballots	335
Less - Inapplicable Federal/Special Presidential Ballots	0
Total Applicable Ballots	335
THOMAS P. DINAPOLI (DEMOCRATIC)	185
PAUL RODRIGUEZ (REPUBLICAN)	114
PAUL RODRIGUEZ (CONSERVATIVE)	3
THOMAS P. DINAPOLI (WORKING FAMILIES)	8
UNCOUNTED WRITE-IN PER STATUTE (WRITE-IN)	1
Total Votes	311
Unrecorded	24
23	
PUBLIC COUNTER	893
MANUALLY COUNTED EMERGENCY	0
ABSENTEE / MILITARY	53
FEDERAL	2
AFFIDAVIT	11
Total Ballots	959
Less - Inapplicable Federal/Special Presidential Ballots	(2)
Total Applicable Ballots	957
THOMAS P. DINAPOLI (DEMOCRATIC)	179
PAUL RODRIGUEZ (REPUBLICAN)	622
PAUL RODRIGUEZ (CONSERVATIVE)	29
THOMAS P. DINAPOLI (WORKING FAMILIES)	15
JASON SOBIN (WRITE-IN)	1
UNATTRIBUTABLE WRITE-IN (WRITE-IN)	1
Total Votes	847
Unrecorded	110

#### Statement and Return Report by ED/AD General Election - 11/08/2022 Queens County



#### All Parties and Independent Bodies

)28/23		
PUBLIC COUNTER	352	
MANUALLY COUNTED EMERGENCY	0	
ABSENTEE / MILITARY	39	
FEDERAL	0	
AFFIDAVIT	7	
Total Ballots	398	
Less - Inapplicable Federal/Special Presidential Ballots	0	
Total Applicable Ballots	398	
THOMAS P. DINAPOLI (DEMOCRATIC)	216	
PAUL RODRIGUEZ (REPUBLICAN)	126	
PAUL RODRIGUEZ (CONSERVATIVE)	10	
THOMAS P. DINAPOLI (WORKING FAMILIES)	7	
THOMAS P. SULLIVAN (WRITE-IN)	1	
Total Votes	360	
Unrecorded	38	
9/23		
PUBLIC COUNTER	573	
MANUALLY COUNTED EMERGENCY	0	
ABSENTEE / MILITARY	32	
FEDERAL	3	
AFFIDAVIT	6	
Total Ballots	614	
Less - Inapplicable Federal/Special Presidential Ballots	(3)	
Total Applicable Ballots	611	
THOMAS P. DINAPOLI (DEMOCRATIC)	133	
PAUL RODRIGUEZ (REPUBLICAN)	364	
PAUL RODRIGUEZ (CONSERVATIVE)	33	
THOMAS P. DINAPOLI (WORKING FAMILIES)	5	
AHUVA BALSAM (WRITE-IN)	1	
DONALD J TRUMP (WRITE-IN)	1	
MICHAEL LEFKOWITZ (WRITE-IN)	1	
ROCHEL LEAH SOBERMAN (WRITE-IN)	1	
UNATTRIBUTABLE WRITE-IN (WRITE-IN)	1	
Total Votes	540	
Unrecorded	71	

#### Statement and Return Report by ED/AD General Election - 11/08/2022 Queens County



#### **All Parties and Independent Bodies** State Comptroller (Citywide), vote for 1

#### Statement and Return Report by ED/AD General Election - 11/08/2022 Queens County



#### All Parties and Independent Bodies

State Comptroller (Citywide), vote to	II I	The same of the sa
033/23		
PUBLIC COUNTER	882	
MANUALLY COUNTED EMERGENCY	0	
ABSENTEE / MILITARY	49	
FEDERAL	1	
AFFIDAVIT	5	
Total Ballots	937	
Less - Inapplicable Federal/Special Presidential Ballots	(1)	
Total Applicable Ballots	936	
THOMAS P. DINAPOLI (DEMOCRATIC)	190	
PAUL RODRIGUEZ (REPUBLICAN)	649	
PAUL RODRIGUEZ (CONSERVATIVE)	55	
THOMAS P. DINAPOLI (WORKING FAMILIES)	23	
CHRISTINA T SUMMO (WRITE-IN)	1	
Total Votes	918	
Unrecorded	18	
34/23		
PUBLIC COUNTER	760	
MANUALLY COUNTED EMERGENCY	0	
ABSENTEE / MILITARY	45	
FEDERAL	1	
AFFIDAVIT	3	
Total Ballots	809	
Less - Inapplicable Federal/Special Presidential Ballots	(1)	
Total Applicable Ballots	808	
THOMAS P. DINAPOLI (DEMOCRATIC)	190	
PAUL RODRIGUEZ (REPUBLICAN)	557	
PAUL RODRIGUEZ (CONSERVATIVE)	34	
THOMAS P. DINAPOLI (WORKING FAMILIES)	18	
FANHOR SANCHEZ (WRITE-IN)	1	
FRANKER SANCHEZ (WRITE-IN)	1	
Total Votes	801	
Unrecorded	7	

#### Statement and Return Report by ED/AD General Election - 11/08/2022 Queens County



# All Parties and Independent Bodies

779	
0	
30	
3	
9	
821	
(3)	
818	
151	
603	
31	
16	
2	
803	
15	
779	
0	
40	
0	
8	
827	
0	
827	
167	
588	
42	
14	
811	
16	
755	
1	
13	
(1)	
801	
 227	
	0 30 30 3 9 821 (3) 818 151 603 31 16 2 803 15 779 0 40 0 8 827 0 827 167 588 42 14 811 16 755 0 33 1 13 802 (1)

#### Statement and Return Report by ED/AD General Election - 11/08/2022 Queens County



## All Parties and Independent Bodies

8/23		
PUBLIC COUNTER	661	
MANUALLY COUNTED EMERGENCY	0	
ABSENTEE / MILITARY	51	
FEDERAL	0	
AFFIDAVIT	8	
Total Ballots	720	
Less - Inapplicable Federal/Special Presidential Ballots	0	
Total Applicable Ballots	720	
THOMAS P. DINAPOLI (DEMOCRATIC)	172	
PAUL RODRIGUEZ (REPUBLICAN)	474	
PAUL RODRIGUEZ (CONSERVATIVE)	40	
THOMAS P. DINAPOLI (WORKING FAMILIES)	21	
Total Votes	707	
Unrecorded	13	
9/23		
PUBLIC COUNTER	33	
MANUALLY COUNTED EMERGENCY	0	
ABSENTEE / MILITARY	0	
FEDERAL	0	
AFFIDAVIT	0	
Total Ballots	33	
Less - Inapplicable Federal/Special Presidential Ballots	0	
Total Applicable Ballots	33	
THOMAS P. DINAPOLI (DEMOCRATIC)	23	
PAUL RODRIGUEZ (REPUBLICAN)	7	
PAUL RODRIGUEZ (CONSERVATIVE)	2	
THOMAS P. DINAPOLI (WORKING FAMILIES)	1	
Total Votes	33	
PUBLIC COUNTER	255	
MANUALLY COUNTED EMERGENCY	0	
ABSENTEE / MILITARY	21	
FEDERAL	0	
AFFIDAVIT	2	
Total Ballots	278	
Less - Inapplicable Federal/Special Presidential Ballots	0	
Total Applicable Ballots	278	
THOMAS P. DINAPOLI (DEMOCRATIC)	146	
PAUL RODRIGUEZ (REPUBLICAN)	101	
PAUL RODRIGUEZ (CONSERVATIVE)	9	
THOMAS P. DINAPOLI (WORKING FAMILIES)	8	
Total Votes	264	
Unrecorded	14	

#### Statement and Return Report by ED/AD General Election - 11/08/2022 Queens County



# All Parties and Independent Bodies

State Comptroller	(Citywide)	), vote for 1
-------------------	------------	---------------

1/23		
PUBLIC COUNTER	408	
MANUALLY COUNTED EMERGENCY	0	
ABSENTEE / MILITARY	13	
FEDERAL	0	
AFFIDAVIT	7	
Total Ballots	428	
Less - Inapplicable Federal/Special Presidential Ballots	0	
Total Applicable Ballots	428	
THOMAS P. DINAPOLI (DEMOCRATIC)	168	
PAUL RODRIGUEZ (REPUBLICAN)	218	
PAUL RODRIGUEZ (CONSERVATIVE)	17	
THOMAS P. DINAPOLI (WORKING FAMILIES)	13	
Total Votes	416	
Unrecorded	12	
/23		
PUBLIC COUNTER	278	
MANUALLY COUNTED EMERGENCY	0	
ABSENTEE / MILITARY	19	
FEDERAL	0	
AFFIDAVIT	1	
Total Ballots	298	
Less - Inapplicable Federal/Special Presidential Ballots	0	
Total Applicable Ballots	298	
THOMAS P. DINAPOLI (DEMOCRATIC)	141	
PAUL RODRIGUEZ (REPUBLICAN)	138	
PAUL RODRIGUEZ (CONSERVATIVE)	5	
THOMAS P. DINAPOLI (WORKING FAMILIES)	6	
Total Votes	290	
Unrecorded	8	
23		
PUBLIC COUNTER	8	
MANUALLY COUNTED EMERGENCY	0	
ABSENTEE / MILITARY	2	
FEDERAL	0	
AFFIDAVIT	1	
Total Ballots	11	
Less - Inapplicable Federal/Special Presidential Ballots	0	
Total Applicable Ballots	11_	
THOMAS P. DINAPOLI (DEMOCRATIC)	6	
PAUL RODRIGUEZ (REPUBLICAN)	4	
PAUL RODRIGUEZ (CONSERVATIVE)	1	
THOMAS P. DINAPOLI (WORKING FAMILIES)	0	
Total Votes	11	

#### Statement and Return Report by ED/AD General Election - 11/08/2022 Queens County



# All Parties and Independent Bodies

144/23		
PUBLIC COUNTER	797	
MANUALLY COUNTED EMERGENCY	0	
ABSENTEE / MILITARY	90	
FEDERAL	1	
AFFIDAVIT	6	
Total Ballots	894	
Less - Inapplicable Federal/Special Presidential Ballots	(1)	
Total Applicable Ballots	893	
THOMAS P. DINAPOLI (DEMOCRATIC)	396	
PAUL RODRIGUEZ (REPUBLICAN)	411	
PAUL RODRIGUEZ (CONSERVATIVE)	35	
THOMAS P. DINAPOLI (WORKING FAMILIES)	26	
Total Votes	868	
Unrecorded	25	
45/23	-	
PUBLIC COUNTER	518	
MANUALLY COUNTED EMERGENCY	0	
ABSENTEE / MILITARY	64	
FEDERAL	1	
AFFIDAVIT	5	
Total Ballots	588	
Less - Inapplicable Federal/Special Presidential Ballots	(1)	
Total Applicable Ballots	587	
THOMAS P. DINAPOLI (DEMOCRATIC)	267	
PAUL RODRIGUEZ (REPUBLICAN)	270	
PAUL RODRIGUEZ (CONSERVATIVE)	19	
THOMAS P. DINAPOLI (WORKING FAMILIES)	16	
Total Votes	572	
Unrecorded	15	
46/23		
PUBLIC COUNTER	563	
MANUALLY COUNTED EMERGENCY	0	
ABSENTEE / MILITARY	36	
FEDERAL	0	
AFFIDAVIT	10	
Total Ballots	609	
Less - Inapplicable Federal/Special Presidential Ballots	0	
Total Applicable Ballots	609	
THOMAS P. DINAPOLI (DEMOCRATIC)	289	
PAUL RODRIGUEZ (REPUBLICAN)	252	
PAUL RODRIGUEZ (CONSERVATIVE)	15	
THOMAS P. DINAPOLI (WORKING FAMILIES)	27	
Total Votes	583	
Unrecorded	26	

#### Statement and Return Report by ED/AD General Election - 11/08/2022 Queens County



# All Parties and Independent Bodies

State Comptroller (Citywide), vote for	or 1	CITY OF WES
047/23		
PUBLIC COUNTER	423	
MANUALLY COUNTED EMERGENCY	0	
ABSENTEE / MILITARY	27	
FEDERAL	1_	
AFFIDAVIT	8	
Total Ballots	459	
Less - Inapplicable Federal/Special Presidential Ballots	(1)	
Total Applicable Ballots	458	
THOMAS P. DINAPOLI (DEMOCRATIC)	218	
PAUL RODRIGUEZ (REPUBLICAN)	204	
PAUL RODRIGUEZ (CONSERVATIVE)	11	
THOMAS P. DINAPOLI (WORKING FAMILIES)	17	
UNCOUNTED WRITE-IN PER STATUTE (WRITE-IN)	1	
Total Votes	451	
Unrecorded	7	
48/23		
PUBLIC COUNTER	506	
MANUALLY COUNTED EMERGENCY	0	
ABSENTEE / MILITARY	33	
FEDERAL	0	
AFFIDAVIT	5	
Total Ballots	544	
Less - Inapplicable Federal/Special Presidential Ballots	0	
Total Applicable Ballots	544	
THOMAS P. DINAPOLI (DEMOCRATIC)	237	
PAUL RODRIGUEZ (REPUBLICAN)	251	
PAUL RODRIGUEZ (CONSERVATIVE)	28	
THOMAS P. DINAPOLI (WORKING FAMILIES)	12	
Total Votes	528	
Unrecorded	16	
49/23		
PUBLIC COUNTER	566	
MANUALLY COUNTED EMERGENCY	0	
ABSENTEE / MILITARY	30	
FEDERAL	0	
AFFIDAVIT	8	
Total Ballots	604	
Less - Inapplicable Federal/Special Presidential Ballots	0	
Total Applicable Ballots	604	
THOMAS P. DINAPOLI (DEMOCRATIC)	294	
PAUL RODRIGUEZ (REPUBLICAN)	245	
PAUL RODRIGUEZ (CONSERVATIVE)	26	
THOMAS P. DINAPOLI (WORKING FAMILIES)	18	
Total Votes	583	
Unrecorded	21	
Onicoolded	۷۱	

#### Statement and Return Report by ED/AD General Election - 11/08/2022 Queens County



#### **All Parties and Independent Bodies** State Comptroller (Citywide), vote for 1

State Comptioner (Citywide), Vote in		Octomer Sept.
50/23		
PUBLIC COUNTER	190	
MANUALLY COUNTED EMERGENCY	0	
ABSENTEE / MILITARY	10	
FEDERAL	0	
AFFIDAVIT	2	
Total Ballots	202	
Less - Inapplicable Federal/Special Presidential Ballots	0	
Total Applicable Ballots	202	
THOMAS P. DINAPOLI (DEMOCRATIC)	95	
PAUL RODRIGUEZ (REPUBLICAN)	86	
PAUL RODRIGUEZ (CONSERVATIVE)	12	
THOMAS P. DINAPOLI (WORKING FAMILIES)	3	
Total Votes	196	
Unrecorded	6	
51/23		
PUBLIC COUNTER	329	
MANUALLY COUNTED EMERGENCY	0	
ABSENTEE / MILITARY	17	
FEDERAL	0	
AFFIDAVIT	5	
Total Ballots	351	
Less - Inapplicable Federal/Special Presidential Ballots	0	
Total Applicable Ballots	351	
THOMAS P. DINAPOLI (DEMOCRATIC)	207	
PAUL RODRIGUEZ (REPUBLICAN)	115	
PAUL RODRIGUEZ (CONSERVATIVE)	10	
THOMAS P. DINAPOLI (WORKING FAMILIES)	9	
Total Votes	341	
Unrecorded	10	
52/23		
PUBLIC COUNTER	195	
MANUALLY COUNTED EMERGENCY	0	
ABSENTEE / MILITARY	22	
FEDERAL	0	
AFFIDAVIT	1	
Total Ballots	218	
Less - Inapplicable Federal/Special Presidential Ballots	0	
Total Applicable Ballots	218	
THOMAS P. DINAPOLI (DEMOCRATIC)	127	
PAUL RODRIGUEZ (REPUBLICAN)	71	
PAUL RODRIGUEZ (CONSERVATIVE)	2	
THOMAS P. DINAPOLI (WORKING FAMILIES)	9	
Total Votes	209	
Unrecorded	9	

#### Statement and Return Report by ED/AD General Election - 11/08/2022 Queens County



# All Parties and Independent Bodies State Comptroller (Citywide), vote for 1

#### Statement and Return Report by ED/AD General Election - 11/08/2022 Queens County



# All Parties and Independent Bodies

#### Statement and Return Report by ED/AD General Election - 11/08/2022 **Queens County**



# All Parties and Independent Bodies

58
0
 15
1
10
84
(1)
83
 82
70
15
6
73
 10
· <del>-</del>
97
0
22
0
2
<u></u>
0
21
63
20
12
12
1
1
09
 12
<u>-</u>
12
0
0
0
0
12
0
12
4
8
8 0

#### Statement and Return Report by ED/AD General Election - 11/08/2022 Queens County



# All Parties and Independent Bodies

062/23		
PUBLIC COUNTER	435	
MANUALLY COUNTED EMERGENCY	0	
ABSENTEE / MILITARY	23	
FEDERAL	2	
AFFIDAVIT	9	
Total Ballots	469	
Less - Inapplicable Federal/Special Presidential Ballots	(2)	
Total Applicable Ballots	467	
THOMAS P. DINAPOLI (DEMOCRATIC)	244	
PAUL RODRIGUEZ (REPUBLICAN)	171	
PAUL RODRIGUEZ (CONSERVATIVE)	13	
THOMAS P. DINAPOLI (WORKING FAMILIES)	21	
Total Votes	449	
Unrecorded	18	
200/23 COMBINED into: 017/23		
201/23 COMBINED into: 017/23		
202/23 COMBINED into: 017/23		
203/23 COMBINED into: 017/23		
204/23 COMBINED into: 017/23		
205/23 COMBINED into: 017/23		
206/23 COMBINED into: 059/23		
207/23 COMBINED into: 059/23		
208/23		
PUBLIC COUNTER	0	
MANUALLY COUNTED EMERGENCY	0	
ABSENTEE / MILITARY	0	
FEDERAL	0	
AFFIDAVIT	0	
Total Ballots	0	
Less - Inapplicable Federal/Special Presidential Ballots	0	
Total Applicable Ballots	0	
THOMAS P. DINAPOLI (DEMOCRATIC)	0	
PAUL RODRIGUEZ (REPUBLICAN)	0	
PAUL RODRIGUEZ (CONSERVATIVE)	0	
THOMAS P. DINAPOLI (WORKING FAMILIES)	0	
Total Votes	0	
209/23 COMBINED into: 208/23		1
210/23 COMBINED into: 208/23		
211/23 COMBINED into: 208/23		
212/23 COMBINED into: 017/23		
213/23 COMBINED into: 001/23		

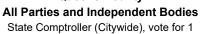
#### Statement and Return Report by ED/AD General Election - 11/08/2022 Queens County



#### All Parties and Independent Bodies

State Comptroller (Citywide), vote for 1	A Old Report to
214/23 COMBINED into: 008/23	
215/23 COMBINED into: 017/23	
216/23 COMBINED into: 017/23	
217/23 COMBINED into: 014/23	
218/23 COMBINED into: 017/23	
219/23 COMBINED into: 017/23	
220/23 COMBINED into: 017/23	
221/23 COMBINED into: 017/23	
222/23 COMBINED into: 059/23	
223/23 COMBINED into: 059/23	
224/23 COMBINED into: 059/23	
225/23 COMBINED into: 059/23	
226/23 COMBINED into: 059/23	
227/23 COMBINED into: 059/23	
228/23 COMBINED into: 001/23	
229/23 COMBINED into: 001/23	
230/23 COMBINED into: 014/23	
231/23 COMBINED into: 014/23	
232/23	
PUBLIC COUNTER	0
MANUALLY COUNTED EMERGENCY	0
ABSENTEE / MILITARY	0
FEDERAL	0
AFFIDAVIT	0
Total Ballots	0
Less - Inapplicable Federal/Special Presidential Ballots	0
Total Applicable Ballots	0
THOMAS P. DINAPOLI (DEMOCRATIC)	0
PAUL RODRIGUEZ (REPUBLICAN)	0
PAUL RODRIGUEZ (CONSERVATIVE)	0
THOMAS P. DINAPOLI (WORKING FAMILIES)	0
Total Votes	0
233/23 COMBINED into: 026/23	
234/23 COMBINED into: 026/23	
235/23 COMBINED into: 026/23	
236/23 COMBINED into: 012/23	
237/23 COMBINED into: 036/23	
238/23 COMBINED into: 017/23	
239/23 COMBINED into: 036/23	
240/23 COMBINED into: 008/23	

#### Statement and Return Report by ED/AD General Election - 11/08/2022 Queens County





241/23 COMBINED into: 017/23

242/23 COMBINED into: 036/23

#### Statement and Return Report by ED/AD General Election - 11/08/2022 Queens County



# All Parties and Independent Bodies

001/24		
PUBLIC COUNTER	117_	
MANUALLY COUNTED EMERGENCY	0	
ABSENTEE / MILITARY	9	
FEDERAL	0	
AFFIDAVIT	3	
Total Ballots	129	
Less - Inapplicable Federal/Special Presidential Ballots	0	
Total Applicable Ballots	129	
THOMAS P. DINAPOLI (DEMOCRATIC)	94	
PAUL RODRIGUEZ (REPUBLICAN)	30	
PAUL RODRIGUEZ (CONSERVATIVE)	1	
THOMAS P. DINAPOLI (WORKING FAMILIES)	1	
Total Votes	126	
Unrecorded	3	
02/24		
PUBLIC COUNTER	147	
MANUALLY COUNTED EMERGENCY	0	
ABSENTEE / MILITARY	16	
FEDERAL	0	
AFFIDAVIT	2	
Total Ballots	165	
Less - Inapplicable Federal/Special Presidential Ballots	0	
Total Applicable Ballots	165	
THOMAS P. DINAPOLI (DEMOCRATIC)	95	
PAUL RODRIGUEZ (REPUBLICAN)	47	
PAUL RODRIGUEZ (CONSERVATIVE)	7	
THOMAS P. DINAPOLI (WORKING FAMILIES)	10	
Total Votes	159	
Unrecorded	6	
03/24	<u> </u>	
PUBLIC COUNTER	335	
MANUALLY COUNTED EMERGENCY	0	
ABSENTEE / MILITARY	19	
FEDERAL	0	
AFFIDAVIT	6	
Total Ballots	360	
Less - Inapplicable Federal/Special Presidential Ballots	0	
Total Applicable Ballots	360	
THOMAS P. DINAPOLI (DEMOCRATIC)	232	
PAUL RODRIGUEZ (REPUBLICAN)	94	
PAUL RODRIGUEZ (CONSERVATIVE)	99	
THOMAS P. DINAPOLI (WORKING FAMILIES)	13	
Total Votes	348	
Unrecorded	12	

#### Statement and Return Report by ED/AD General Election - 11/08/2022 Queens County



#### All Parties and Independent Bodies

24	
PUBLIC COUNTER	281
MANUALLY COUNTED EMERGENCY	0
ABSENTEE / MILITARY	20
FEDERAL	0
AFFIDAVIT	1
Total Ballots	302
Less - Inapplicable Federal/Special Presidential Ballots	0
Total Applicable Ballots	302
THOMAS P. DINAPOLI (DEMOCRATIC)	182
PAUL RODRIGUEZ (REPUBLICAN)	91
PAUL RODRIGUEZ (CONSERVATIVE)	6
THOMAS P. DINAPOLI (WORKING FAMILIES)	16
Total Votes	295
Unrecorded	7
24	
PUBLIC COUNTER	223
MANUALLY COUNTED EMERGENCY	0
ABSENTEE / MILITARY	14
FEDERAL	1
AFFIDAVIT	0
Total Ballots	238
Less - Inapplicable Federal/Special Presidential Ballots	(1)
Total Applicable Ballots	237
THOMAS P. DINAPOLI (DEMOCRATIC)	149
PAUL RODRIGUEZ (REPUBLICAN)	60
PAUL RODRIGUEZ (CONSERVATIVE)	7
THOMAS P. DINAPOLI (WORKING FAMILIES)	6
JONATHAN SILVA (WRITE-IN)	1
Total Votes	223
Unrecorded	14

#### Statement and Return Report by ED/AD General Election - 11/08/2022 Queens County



#### All Parties and Independent Bodies

State Comptroller (Citywide), vote ic	/I I	CECTATION OF THE PARTY OF THE P
5/24		
PUBLIC COUNTER	351	
MANUALLY COUNTED EMERGENCY	0	
ABSENTEE / MILITARY	13	
FEDERAL	0	
AFFIDAVIT	4	
Total Ballots	368	
Less - Inapplicable Federal/Special Presidential Ballots	0	
Total Applicable Ballots	368	
THOMAS P. DINAPOLI (DEMOCRATIC)	225	
PAUL RODRIGUEZ (REPUBLICAN)	110	
PAUL RODRIGUEZ (CONSERVATIVE)	6	
THOMAS P. DINAPOLI (WORKING FAMILIES)	10	
UNATTRIBUTABLE WRITE-IN (WRITE-IN)	1	
WILLIAM K SCHMIDT (WRITE-IN)	1	
Total Votes	353	
Unrecorded	15	
7/24		
PUBLIC COUNTER	324	
MANUALLY COUNTED EMERGENCY	0	
ABSENTEE / MILITARY	27	
FEDERAL	0	
AFFIDAVIT	6	
Total Ballots	357	
Less - Inapplicable Federal/Special Presidential Ballots	0	
Total Applicable Ballots	357	
THOMAS P. DINAPOLI (DEMOCRATIC)	230	
PAUL RODRIGUEZ (REPUBLICAN)	99	
PAUL RODRIGUEZ (CONSERVATIVE)	4	
THOMAS P. DINAPOLI (WORKING FAMILIES)	5	
UNATTRIBUTABLE WRITE-IN (WRITE-IN)	1	
WILLIAM K. SCHMIDT (WRITE-IN)	1	
Total Votes	340	
Unrecorded	17	

#### Statement and Return Report by ED/AD General Election - 11/08/2022 Queens County



#### **All Parties and Independent Bodies** State Comptroller (Citywide), vote for 1

216	
0	
13	
0	
3	
232	
0	
232	
155	
59	
5	
3	
222	
10	
325	
0	
18	
0	
6	
349	
0	
349	
234	
4	
334	
68	
0	
4	
0	
0	
72	
0	
72	
63	
4	
0	
<u>5</u>	
 68	
	0 13 0 3 232 0 232 155 59 5 3 222 10 325 0 18 0 6 349 0 349 234 90 6 4 334 15

#### Statement and Return Report by ED/AD General Election - 11/08/2022 Queens County



#### **All Parties and Independent Bodies** State Comptroller (Citywide), vote for 1

State Comptioner (Citywide), vote in	<del></del>	The same of the sa
1/24		
PUBLIC COUNTER	314	
MANUALLY COUNTED EMERGENCY	0	
ABSENTEE / MILITARY	16	
FEDERAL	0	
AFFIDAVIT	5	
Total Ballots	335	
Less - Inapplicable Federal/Special Presidential Ballots	0	
Total Applicable Ballots	335	
THOMAS P. DINAPOLI (DEMOCRATIC)	202	
PAUL RODRIGUEZ (REPUBLICAN)	96	
PAUL RODRIGUEZ (CONSERVATIVE)	5	
THOMAS P. DINAPOLI (WORKING FAMILIES)	8	
Total Votes	311	
Unrecorded	24	
2/24	2.	
PUBLIC COUNTER	196	
MANUALLY COUNTED EMERGENCY	0	
ABSENTEE / MILITARY	3	
FEDERAL	0	
AFFIDAVIT	0	
Total Ballots	199	
Less - Inapplicable Federal/Special Presidential Ballots	0	
Total Applicable Ballots	199	
THOMAS P. DINAPOLI (DEMOCRATIC)	116	
PAUL RODRIGUEZ (REPUBLICAN)	57	
PAUL RODRIGUEZ (CONSERVATIVE)	4	
THOMAS P. DINAPOLI (WORKING FAMILIES)	11	
Total Votes	188	
Unrecorded	11	
3/24		
PUBLIC COUNTER	239	
MANUALLY COUNTED EMERGENCY	0	
ABSENTEE / MILITARY	13	
FEDERAL	0	
AFFIDAVIT	2	
Total Ballots	254	
Less - Inapplicable Federal/Special Presidential Ballots	0	
Total Applicable Ballots	254	
THOMAS P. DINAPOLI (DEMOCRATIC)	178	
PAUL RODRIGUEZ (REPUBLICAN)	54	
PAUL RODRIGUEZ (CONSERVATIVE)	3	
THOMAS P. DINAPOLI (WORKING FAMILIES)	9	
Total Votes	244	
Unrecorded	10	

#### Statement and Return Report by ED/AD General Election - 11/08/2022 Queens County



# All Parties and Independent Bodies

State Comptroller (Citywide), vote f	or 1	TOP OF WEST
14/24		
PUBLIC COUNTER	281	
MANUALLY COUNTED EMERGENCY	0	
ABSENTEE / MILITARY	18	
FEDERAL	0	
AFFIDAVIT	5	
Total Ballots	304	
Less - Inapplicable Federal/Special Presidential Ballots	0	
Total Applicable Ballots	304	
THOMAS P. DINAPOLI (DEMOCRATIC)	189	
PAUL RODRIGUEZ (REPUBLICAN)	82	
PAUL RODRIGUEZ (CONSERVATIVE)	6	
THOMAS P. DINAPOLI (WORKING FAMILIES)	13	
Total Votes	290	
Unrecorded	14	
5/24		
PUBLIC COUNTER	183	
MANUALLY COUNTED EMERGENCY	0	
ABSENTEE / MILITARY	10	
FEDERAL	1	
AFFIDAVIT	1	
Total Ballots	195	
Less - Inapplicable Federal/Special Presidential Ballots	(1)	
Total Applicable Ballots	194	
THOMAS P. DINAPOLI (DEMOCRATIC)	118	
PAUL RODRIGUEZ (REPUBLICAN)	57	
PAUL RODRIGUEZ (CONSERVATIVE)	8	
THOMAS P. DINAPOLI (WORKING FAMILIES)	6	
Total Votes	189	
Unrecorded	5	
6/24		
PUBLIC COUNTER	15	
MANUALLY COUNTED EMERGENCY	0	
ABSENTEE / MILITARY	1	
FEDERAL	<u>.</u>	
AFFIDAVIT	0	
Total Ballots	17	
Less - Inapplicable Federal/Special Presidential Ballots	(1)	
Total Applicable Ballots	16	
THOMAS P. DINAPOLI (DEMOCRATIC)	10	
PAUL RODRIGUEZ (REPUBLICAN)	2	
PAUL RODRIGUEZ (CONSERVATIVE)	1	
THOMAS P. DINAPOLI (WORKING FAMILIES)	<u></u>	
Total Votes	14	
Unrecorded		
Officoorded	2	

#### Statement and Return Report by ED/AD General Election - 11/08/2022 Queens County



# All Parties and Independent Bodies

#### Statement and Return Report by ED/AD General Election - 11/08/2022 Queens County



# All Parties and Independent Bodies State Comptroller (Citywide), vote for 1

State Comptroller (Citywide), vote for	or 1	A OF MAN
20/24		
PUBLIC COUNTER	589	
MANUALLY COUNTED EMERGENCY	0	
ABSENTEE / MILITARY	24	
FEDERAL	2	
AFFIDAVIT	5	
Total Ballots	620	
Less - Inapplicable Federal/Special Presidential Ballots	(2)	
Total Applicable Ballots	618	
THOMAS P. DINAPOLI (DEMOCRATIC)	327	
PAUL RODRIGUEZ (REPUBLICAN)	197	
PAUL RODRIGUEZ (CONSERVATIVE)	25	
THOMAS P. DINAPOLI (WORKING FAMILIES)	40	
Total Votes	589	
Unrecorded	29	
1/24		
PUBLIC COUNTER	298	
MANUALLY COUNTED EMERGENCY	0	
ABSENTEE / MILITARY	22	
FEDERAL	0	
AFFIDAVIT	4	
Total Ballots	324	
Less - Inapplicable Federal/Special Presidential Ballots	0	
Total Applicable Ballots	324	
THOMAS P. DINAPOLI (DEMOCRATIC)	141	
PAUL RODRIGUEZ (REPUBLICAN)	133	
PAUL RODRIGUEZ (CONSERVATIVE)	13	
THOMAS P. DINAPOLI (WORKING FAMILIES)	24	
Total Votes	311	
Unrecorded	13	
2/24		
PUBLIC COUNTER	66	
MANUALLY COUNTED EMERGENCY	0	
ABSENTEE / MILITARY	7	
FEDERAL	0	
AFFIDAVIT	0	
Total Ballots	73	
Less - Inapplicable Federal/Special Presidential Ballots	0	
Total Applicable Ballots	73	
THOMAS P. DINAPOLI (DEMOCRATIC)	30	
PAUL RODRIGUEZ (REPUBLICAN)	35	
PAUL RODRIGUEZ (CONSERVATIVE)	4	
THOMAS P. DINAPOLI (WORKING FAMILIES)	2	
Total Votes	71	
Unrecorded	2	
3/24 COMBINED into: 034/24		

#### Statement and Return Report by ED/AD General Election - 11/08/2022 Queens County



#### All Parties and Independent Bodies

л I	Octominator .
377	
0	
38	
0	
12	
427	
0	
427	
212	
148	
18	
31	
1	
1	
411	
16	
139	
0	
5	
1	
1	
146	
(1)	
145	
80	
47	
7	
6	
140	
5	
	377 0 38 0 12 427 0 427 212 148 18 31 1 1 411 16  139 0 5 1 1 146 (1) 145 80 47 7 6 140

#### Statement and Return Report by ED/AD General Election - 11/08/2022 **Queens County**



# All Parties and Independent Bodies

212	
0	
12	
4	
3	
231	
(4)	
227	
146	
59	
7	
218	
<u> </u>	
1/10	
156	
111	
34	
2	
6	
153	
3	
226	
0	
15	
0	
0	
241	
0	
241	
137	
73	
4	
16	
230	
`	0 12 4 3 231 (4) 227 146 59 6 7 218 9  149 0 6 1 1 1 157 (1) 156 111 34 2 6 153 3  226 0 0 15 0 0 241 137 73 4 16

#### Statement and Return Report by ED/AD General Election - 11/08/2022 Queens County



### All Parties and Independent Bodies

029/24		
PUBLIC COUNTER	286	
MANUALLY COUNTED EMERGENCY	0	
ABSENTEE / MILITARY	11	
FEDERAL	1	
AFFIDAVIT	2	
Total Ballots	300	
Less - Inapplicable Federal/Special Presidential Ballots	(1)	
Total Applicable Ballots	299	
THOMAS P. DINAPOLI (DEMOCRATIC)	192	
PAUL RODRIGUEZ (REPUBLICAN)	72	
PAUL RODRIGUEZ (CONSERVATIVE)		
THOMAS P. DINAPOLI (WORKING FAMILIES)	10	
Total Votes	276	
Unrecorded	23	
30/24		
PUBLIC COUNTER	277	
MANUALLY COUNTED EMERGENCY	0	
ABSENTEE / MILITARY	15	
FEDERAL	2	
AFFIDAVIT		
Total Ballots	298	
Less - Inapplicable Federal/Special Presidential Ballots	(2)	
Total Applicable Ballots	296	
THOMAS P. DINAPOLI (DEMOCRATIC)	173	
PAUL RODRIGUEZ (REPUBLICAN)	90	
PAUL RODRIGUEZ (CONSERVATIVE)	7	
THOMAS P. DINAPOLI (WORKING FAMILIES)	12	
Total Votes	282	
Unrecorded		
31/24	14	
PUBLIC COUNTER	412	
MANUALLY COUNTED EMERGENCY	0	
ABSENTEE / MILITARY FEDERAL	25	
	1	
AFFIDAVIT	3 441	
Total Ballots Less - Inapplicable Federal/Special Presidential Ballots	(1)	
Total Applicable Ballots	440	
THOMAS P. DINAPOLI (DEMOCRATIC)	248	
PAUL RODRIGUEZ (REPUBLICAN)	129	
PAUL RODRIGUEZ (CONSERVATIVE)	18	
THOMAS P. DINAPOLI (WORKING FAMILIES)	24	
Total Votes	419	
Unrecorded	21	

#### Statement and Return Report by ED/AD General Election - 11/08/2022 **Queens County**



# All Parties and Independent Bodies

/24		
PUBLIC COUNTER	244	
MANUALLY COUNTED EMERGENCY	0	
ABSENTEE / MILITARY	23	
FEDERAL	2	
AFFIDAVIT	2	
Total Ballots	271	
Less - Inapplicable Federal/Special Presidential Ballots	(2)	
Total Applicable Ballots	269	
THOMAS P. DINAPOLI (DEMOCRATIC)	169	
PAUL RODRIGUEZ (REPUBLICAN)	71	
PAUL RODRIGUEZ (CONSERVATIVE)	9	
THOMAS P. DINAPOLI (WORKING FAMILIES)	6	
Total Votes	255	
Unrecorded	14	
/24		
PUBLIC COUNTER	26	
MANUALLY COUNTED EMERGENCY	0	
ABSENTEE / MILITARY	0	
FEDERAL	0	
AFFIDAVIT	0	
Total Ballots	26	
Less - Inapplicable Federal/Special Presidential Ballots	0	
Total Applicable Ballots	26	
THOMAS P. DINAPOLI (DEMOCRATIC)	10	
PAUL RODRIGUEZ (REPUBLICAN)	14	
PAUL RODRIGUEZ (CONSERVATIVE)	1	
THOMAS P. DINAPOLI (WORKING FAMILIES)	1	
Total Votes	26	
PUBLIC COUNTER	34	
MANUALLY COUNTED EMERGENCY	0	
ABSENTEE / MILITARY	3	
FEDERAL	0	
AFFIDAVIT	0	
Total Ballots	37	
Less - Inapplicable Federal/Special Presidential Ballots	0	
Total Applicable Ballots	37	
THOMAS P. DINAPOLI (DEMOCRATIC)	30	
PAUL RODRIGUEZ (REPUBLICAN)	3	
PAUL RODRIGUEZ (CONSERVATIVE)		
THOMAS P. DINAPOLI (WORKING FAMILIES)	2	
Total Votes	36	
Unrecorded	1	

#### Statement and Return Report by ED/AD General Election - 11/08/2022 Queens County



### All Parties and Independent Bodies

35/24		
PUBLIC COUNTER	131	
MANUALLY COUNTED EMERGENCY	0	
ABSENTEE / MILITARY	14	
FEDERAL	1	
AFFIDAVIT	0	
Total Ballots	146	
Less - Inapplicable Federal/Special Presidential Ballots	(1)	
Total Applicable Ballots	145	
THOMAS P. DINAPOLI (DEMOCRATIC)	95	
PAUL RODRIGUEZ (REPUBLICAN)	41	
PAUL RODRIGUEZ (CONSERVATIVE)	4	
THOMAS P. DINAPOLI (WORKING FAMILIES)	4	
Total Votes	144	
Unrecorded	1	
36/24		
PUBLIC COUNTER	431	
MANUALLY COUNTED EMERGENCY	1	
ABSENTEE / MILITARY	61	
FEDERAL	5	
AFFIDAVIT	15	
Total Ballots	513	
Less - Inapplicable Federal/Special Presidential Ballots	(5)	
Total Applicable Ballots	508	
THOMAS P. DINAPOLI (DEMOCRATIC)	336	
PAUL RODRIGUEZ (REPUBLICAN)	125	
PAUL RODRIGUEZ (CONSERVATIVE)	10	
THOMAS P. DINAPOLI (WORKING FAMILIES)	26	
Total Votes	497	
Unrecorded	11	
7/24		
PUBLIC COUNTER	147	
MANUALLY COUNTED EMERGENCY	0	
ABSENTEE / MILITARY	3	
FEDERAL	0	
AFFIDAVIT	8	
Total Ballots	158	
Less - Inapplicable Federal/Special Presidential Ballots	0	
Total Applicable Ballots	158	
THOMAS P. DINAPOLI (DEMOCRATIC)	107	
PAUL RODRIGUEZ (REPUBLICAN)	37	
PAUL RODRIGUEZ (CONSERVATIVE)	4	
THOMAS P. DINAPOLI (WORKING FAMILIES)	7	
Total Votes	155	

#### Statement and Return Report by ED/AD General Election - 11/08/2022 Queens County



State Comptioner (Citywide), vote to	• •	- Commontain
38/24		
PUBLIC COUNTER	537	
MANUALLY COUNTED EMERGENCY	0	
ABSENTEE / MILITARY	33	
FEDERAL	0	
AFFIDAVIT	8	
Total Ballots	578	
Less - Inapplicable Federal/Special Presidential Ballots	0	
Total Applicable Ballots	578	
THOMAS P. DINAPOLI (DEMOCRATIC)	386	
PAUL RODRIGUEZ (REPUBLICAN)	123	
PAUL RODRIGUEZ (CONSERVATIVE)	13	
THOMAS P. DINAPOLI (WORKING FAMILIES)	35	
Total Votes	557	
Unrecorded	21	
39/24		
PUBLIC COUNTER	408	
MANUALLY COUNTED EMERGENCY	0	
ABSENTEE / MILITARY	31	
FEDERAL	1	
AFFIDAVIT	5	
Total Ballots	445	
Less - Inapplicable Federal/Special Presidential Ballots	(1)	
Total Applicable Ballots	444	
THOMAS P. DINAPOLI (DEMOCRATIC)	265	
PAUL RODRIGUEZ (REPUBLICAN)	122	
PAUL RODRIGUEZ (CONSERVATIVE)	16	
THOMAS P. DINAPOLI (WORKING FAMILIES)	32	
Total Votes	435	
Unrecorded	9	
10/24		
PUBLIC COUNTER	180	
MANUALLY COUNTED EMERGENCY	0	
ABSENTEE / MILITARY	12	
FEDERAL	0	
AFFIDAVIT	2	
Total Ballots	194	
Less - Inapplicable Federal/Special Presidential Ballots	0	
Total Applicable Ballots	194	
THOMAS P. DINAPOLI (DEMOCRATIC)	124	
PAUL RODRIGUEZ (REPUBLICAN)	49	
PAUL RODRIGUEZ (CONSERVATIVE)	3	
THOMAS P. DINAPOLI (WORKING FAMILIES)	12	
UNATTRIBUTABLE WRITE-IN (WRITE-IN)	1	
Total Votes	189	
Unrecorded	5	

#### Statement and Return Report by ED/AD General Election - 11/08/2022 Queens County



#### All Parties and Independent Bodies

1/24	
PUBLIC COUNTER	235
MANUALLY COUNTED EMERGENCY	0
ABSENTEE / MILITARY	11
FEDERAL	0
AFFIDAVIT	3
Total Ballots	249
Less - Inapplicable Federal/Special Presidential Ballots	0
Total Applicable Ballots	249
THOMAS P. DINAPOLI (DEMOCRATIC)	135
PAUL RODRIGUEZ (REPUBLICAN)	89
PAUL RODRIGUEZ (CONSERVATIVE)	5
THOMAS P. DINAPOLI (WORKING FAMILIES)	16
Total Votes	245
Unrecorded	4
/24	
PUBLIC COUNTER	157
MANUALLY COUNTED EMERGENCY	0
ABSENTEE / MILITARY	4
FEDERAL	0
AFFIDAVIT	4
Total Ballots	165
Less - Inapplicable Federal/Special Presidential Ballots	0
Total Applicable Ballots	165
THOMAS P. DINAPOLI (DEMOCRATIC)	117
PAUL RODRIGUEZ (REPUBLICAN)	40
PAUL RODRIGUEZ (CONSERVATIVE)	4
THOMAS P. DINAPOLI (WORKING FAMILIES)	1
Total Votes	162
Unrecorded	3

#### Statement and Return Report by ED/AD General Election - 11/08/2022 Queens County



## All Parties and Independent Bodies

043/24		
PUBLIC COUNTER	369	
MANUALLY COUNTED EMERGENCY	0	
ABSENTEE / MILITARY	15	
FEDERAL	0	
AFFIDAVIT	4	
Total Ballots	388	
Less - Inapplicable Federal/Special Presidential Ballots	0	
Total Applicable Ballots	388	
THOMAS P. DINAPOLI (DEMOCRATIC)	243	
PAUL RODRIGUEZ (REPUBLICAN)	107	
PAUL RODRIGUEZ (CONSERVATIVE)	5	
THOMAS P. DINAPOLI (WORKING FAMILIES)	23	
UNATTRIBUTABLE WRITE-IN (WRITE-IN)	1	
UNCOUNTED WRITE-IN PER STATUTE (WRITE-IN)	2	
Total Votes	381	
Unrecorded	7	
044/24		
PUBLIC COUNTER	189	
MANUALLY COUNTED EMERGENCY	0	
ABSENTEE / MILITARY	4	
FEDERAL	1	
AFFIDAVIT	2	
Total Ballots	196	
Less - Inapplicable Federal/Special Presidential Ballots	(1)	
Total Applicable Ballots	195	
THOMAS P. DINAPOLI (DEMOCRATIC)	149	
PAUL RODRIGUEZ (REPUBLICAN)	35	
PAUL RODRIGUEZ (CONSERVATIVE)	0	
THOMAS P. DINAPOLI (WORKING FAMILIES)	8	
Total Votes	192	
Unrecorded	3	
045/24		
PUBLIC COUNTER	74	
MANUALLY COUNTED EMERGENCY	0	
ABSENTEE / MILITARY	5	
FEDERAL	0	
AFFIDAVIT	1	
Total Ballots	80	
Less - Inapplicable Federal/Special Presidential Ballots	0	
Total Applicable Ballots	80	
THOMAS P. DINAPOLI (DEMOCRATIC)	64	
PAUL RODRIGUEZ (REPUBLICAN)	12	
PAUL RODRIGUEZ (CONSERVATIVE)	1	
THOMAS P. DINAPOLI (WORKING FAMILIES)	3	
Total Votes	80	

#### Statement and Return Report by ED/AD General Election - 11/08/2022 Queens County



State Comptroller	(Citywide), vote for 1
-------------------	------------------------

State Comptroller (Citywide), vote it	/I I	The same of the sa
6/24		
PUBLIC COUNTER	625	
MANUALLY COUNTED EMERGENCY	0	
ABSENTEE / MILITARY	54	
FEDERAL	1	
AFFIDAVIT	7	
Total Ballots	687	
Less - Inapplicable Federal/Special Presidential Ballots	(1)	
Total Applicable Ballots	686	
THOMAS P. DINAPOLI (DEMOCRATIC)	488	
PAUL RODRIGUEZ (REPUBLICAN)	131	
PAUL RODRIGUEZ (CONSERVATIVE)	12	
THOMAS P. DINAPOLI (WORKING FAMILIES)	38	
Total Votes	669	
Unrecorded	17	
7/24		
PUBLIC COUNTER	524	
MANUALLY COUNTED EMERGENCY	0	
ABSENTEE / MILITARY	52	
FEDERAL	<u></u>	
AFFIDAVIT	3	
Total Ballots	580	
Less - Inapplicable Federal/Special Presidential Ballots	(1)	
Total Applicable Ballots	579	
THOMAS P. DINAPOLI (DEMOCRATIC)	407	
PAUL RODRIGUEZ (REPUBLICAN)	125	
PAUL RODRIGUEZ (CONSERVATIVE)	9	
THOMAS P. DINAPOLI (WORKING FAMILIES)	27	
UNCOUNTED WRITE-IN PER STATUTE (WRITE-IN)	1	
Total Votes	569	
Unrecorded	10	
8/24		
PUBLIC COUNTER	187	
MANUALLY COUNTED EMERGENCY	0	
ABSENTEE / MILITARY	16	
FEDERAL	1	
AFFIDAVIT	2	
Total Ballots	206	
Less - Inapplicable Federal/Special Presidential Ballots	(1)	
Total Applicable Ballots	205	
THOMAS P. DINAPOLI (DEMOCRATIC)	122	
PAUL RODRIGUEZ (REPUBLICAN)	56	
PAUL RODRIGUEZ (CONSERVATIVE)	8	
THOMAS P. DINAPOLI (WORKING FAMILIES)	11	
Total Votes	197	
IOIGI VOIGO	131	

#### Statement and Return Report by ED/AD General Election - 11/08/2022 **Queens County**



## All Parties and Independent Bodies

Cate Companier (Citywae), vote is		
19/24		
PUBLIC COUNTER	775	
MANUALLY COUNTED EMERGENCY	0	
ABSENTEE / MILITARY	51	
FEDERAL	3	
AFFIDAVIT	13	
Total Ballots	842	
Less - Inapplicable Federal/Special Presidential Ballots	(3)	
Total Applicable Ballots	839	
THOMAS P. DINAPOLI (DEMOCRATIC)	265	
PAUL RODRIGUEZ (REPUBLICAN)	517	
PAUL RODRIGUEZ (CONSERVATIVE)	31	
THOMAS P. DINAPOLI (WORKING FAMILIES)	13	
Total Votes	826	
Unrecorded	13	
0/24		
PUBLIC COUNTER	232	
MANUALLY COUNTED EMERGENCY	0	
ABSENTEE / MILITARY	14	
FEDERAL	0	
AFFIDAVIT	4	
Total Ballots	250	
Less - Inapplicable Federal/Special Presidential Ballots	0	
Total Applicable Ballots	250	
	87	
THOMAS P. DINAPOLI (DEMOCRATIC)	142	
PAUL RODRIGUEZ (REPUBLICAN) PAUL RODRIGUEZ (CONSERVATIVE)	7	
THOMAS P. DINAPOLI (WORKING FAMILIES)	<i>r</i> 5	
·		
Total Votes	241	
Unrecorded	9	
1/24		
PUBLIC COUNTER	601	
MANUALLY COUNTED EMERGENCY	0	
ABSENTEE / MILITARY	36	
FEDERAL	3	
AFFIDAVIT	10	
Total Ballots	650	
Less - Inapplicable Federal/Special Presidential Ballots	(3)	
Total Applicable Ballots	647	
THOMAS P. DINAPOLI (DEMOCRATIC)	388	
PAUL RODRIGUEZ (REPUBLICAN)	208	
PAUL RODRIGUEZ (CONSERVATIVE)	11	
THOMAS P. DINAPOLI (WORKING FAMILIES)	22	
JASON BLACK (WRITE-IN)	1	
Total Votes	630	
Unrecorded	17	

#### Statement and Return Report by ED/AD General Election - 11/08/2022 Queens County



641	
0	
49	
2	
5	
697	
(2)	
695	
494	
12	
15	
6/16	
40	
92	
0	
3	
0	
0	
95	
69	
23	
0	
2	
	0 49 2 5 697 (2) 695 494 151 12 15 672 23 646 0 57 0 14 717 0 717 590 67 4 14 2 677 40 92 0 3 0 0 95 0 95 69 23 0

#### Statement and Return Report by ED/AD General Election - 11/08/2022 Queens County



55/24		
PUBLIC COUNTER	317	
MANUALLY COUNTED EMERGENCY	0	
ABSENTEE / MILITARY	13	
FEDERAL	0	
AFFIDAVIT	4	
Total Ballots	334	
Less - Inapplicable Federal/Special Presidential Ballots	0	
Total Applicable Ballots	334	
THOMAS P. DINAPOLI (DEMOCRATIC)	237	
PAUL RODRIGUEZ (REPUBLICAN)	53	
PAUL RODRIGUEZ (CONSERVATIVE)	8	
THOMAS P. DINAPOLI (WORKING FAMILIES)	19	
Total Votes	317	
Unrecorded	17	
56/24		
PUBLIC COUNTER	529	
MANUALLY COUNTED EMERGENCY	0	
ABSENTEE / MILITARY	52	
FEDERAL	1	
AFFIDAVIT	5	
Total Ballots	587	
Less - Inapplicable Federal/Special Presidential Ballots	(1)	
Total Applicable Ballots	586	
THOMAS P. DINAPOLI (DEMOCRATIC)	371	
PAUL RODRIGUEZ (REPUBLICAN)	149	
PAUL RODRIGUEZ (CONSERVATIVE)	17	
THOMAS P. DINAPOLI (WORKING FAMILIES)	29	
Total Votes	566	
Unrecorded	20	
7/24		
PUBLIC COUNTER	373	
MANUALLY COUNTED EMERGENCY	0	
ABSENTEE / MILITARY	25	
FEDERAL	0	
AFFIDAVIT	<u> </u>	
Total Ballots	399	
Less - Inapplicable Federal/Special Presidential Ballots	0	
Total Applicable Ballots	399_	
THOMAS P. DINAPOLI (DEMOCRATIC)	242	
PAUL RODRIGUEZ (REPUBLICAN)	113	
PAUL RODRIGUEZ (CONSERVATIVE)	16	
THOMAS P. DINAPOLI (WORKING FAMILIES)	19	
Total Votes	390	

#### Statement and Return Report by ED/AD General Election - 11/08/2022 Queens County



State Comptroller (Citywide), vote for	or 1	P. O. M. William
958/24		
PUBLIC COUNTER	638	
MANUALLY COUNTED EMERGENCY	0	
ABSENTEE / MILITARY	53	
FEDERAL	3	
AFFIDAVIT	7	
Total Ballots	701	
Less - Inapplicable Federal/Special Presidential Ballots	(3)	
Total Applicable Ballots	698	
THOMAS P. DINAPOLI (DEMOCRATIC)	330	
PAUL RODRIGUEZ (REPUBLICAN)	311	
PAUL RODRIGUEZ (CONSERVATIVE)	19	
THOMAS P. DINAPOLI (WORKING FAMILIES)	20	
HOWIE HAWKINS (WRITE-IN)	1	
Total Votes	681	
Unrecorded	17	
9/24		
PUBLIC COUNTER	566	
MANUALLY COUNTED EMERGENCY	0	
ABSENTEE / MILITARY	55	
FEDERAL	2	
AFFIDAVIT	4	
Total Ballots	627	
Less - Inapplicable Federal/Special Presidential Ballots	(2)	
Total Applicable Ballots	625	
THOMAS P. DINAPOLI (DEMOCRATIC)	335	
PAUL RODRIGUEZ (REPUBLICAN)	228	
PAUL RODRIGUEZ (CONSERVATIVE)	24	
THOMAS P. DINAPOLI (WORKING FAMILIES)	23	
Total Votes	610	
Unrecorded	15	
0/24		
PUBLIC COUNTER	864	
MANUALLY COUNTED EMERGENCY	0	
ABSENTEE / MILITARY	65	
FEDERAL	3	
AFFIDAVIT	11	
Total Ballots	943	
Less - Inapplicable Federal/Special Presidential Ballots	(3)	
Total Applicable Ballots	940	
THOMAS P. DINAPOLI (DEMOCRATIC)	504	
PAUL RODRIGUEZ (REPUBLICAN)	356	
PAUL RODRIGUEZ (CONSERVATIVE)	23	
THOMAS P. DINAPOLI (WORKING FAMILIES)	38	
Total Votes	921	
Unrecorded	19	
	10	

#### Statement and Return Report by ED/AD General Election - 11/08/2022 Queens County



#### All Parties and Independent Bodies

4	
PUBLIC COUNTER	701
MANUALLY COUNTED EMERGENCY	0
ABSENTEE / MILITARY	61
FEDERAL	1
AFFIDAVIT	8
Total Ballots	771
Less - Inapplicable Federal/Special Presidential Ballots	(1)
Total Applicable Ballots	770
THOMAS P. DINAPOLI (DEMOCRATIC)	445
PAUL RODRIGUEZ (REPUBLICAN)	244
PAUL RODRIGUEZ (CONSERVATIVE)	18
THOMAS P. DINAPOLI (WORKING FAMILIES)	43
Total Votes	750
Unrecorded	20
4	
PUBLIC COUNTER	756
MANUALLY COUNTED EMERGENCY	0
ABSENTEE / MILITARY	80
FEDERAL	1
AFFIDAVIT	17
Total Ballots	854
Less - Inapplicable Federal/Special Presidential Ballots	(1)
Total Applicable Ballots	853
THOMAS P. DINAPOLI (DEMOCRATIC)	479
PAUL RODRIGUEZ (REPUBLICAN)	296
PAUL RODRIGUEZ (CONSERVATIVE)	27
THOMAS P. DINAPOLI (WORKING FAMILIES)	24
JOHN INDEPENDENT (WRITE-IN)	1
Total Votes	827
Unrecorded	26

#### Statement and Return Report by ED/AD General Election - 11/08/2022 Queens County



#### **All Parties and Independent Bodies**

State Comptioner (Citywide), vote for	<u> </u>	The same of the sa
063/24		
PUBLIC COUNTER	339	
MANUALLY COUNTED EMERGENCY	0	
ABSENTEE / MILITARY	47	
FEDERAL	1	
AFFIDAVIT	5	
Total Ballots	392	
Less - Inapplicable Federal/Special Presidential Ballots	(1)	
Total Applicable Ballots	391	
THOMAS P. DINAPOLI (DEMOCRATIC)	217	
PAUL RODRIGUEZ (REPUBLICAN)	130	
PAUL RODRIGUEZ (CONSERVATIVE)	16	
THOMAS P. DINAPOLI (WORKING FAMILIES)	17	
HUGH REILLY (WRITE-IN)	1	
WILLIAM K. SCHMIDT (WRITE-IN)	1	
Total Votes	382	
Unrecorded	9	
64/24		
PUBLIC COUNTER	546	
MANUALLY COUNTED EMERGENCY	0	
ABSENTEE / MILITARY	67	
FEDERAL	0	
AFFIDAVIT	6	
Total Ballots	619	
Less - Inapplicable Federal/Special Presidential Ballots	0	
Total Applicable Ballots	619	
THOMAS P. DINAPOLI (DEMOCRATIC)	299	
PAUL RODRIGUEZ (REPUBLICAN)	253	
PAUL RODRIGUEZ (CONSERVATIVE)	11	
THOMAS P. DINAPOLI (WORKING FAMILIES)	22	
Total Votes	585	
Unrecorded	34	

#### Statement and Return Report by ED/AD General Election - 11/08/2022 Queens County



State Comptroller (Citywide), vote to	<u>r 1</u>	
065/24		
PUBLIC COUNTER	442	
MANUALLY COUNTED EMERGENCY	0	
ABSENTEE / MILITARY	41	
FEDERAL	2	
AFFIDAVIT	6	
Total Ballots	491	
Less - Inapplicable Federal/Special Presidential Ballots	(2)	
Total Applicable Ballots	489	
THOMAS P. DINAPOLI (DEMOCRATIC)	347	
PAUL RODRIGUEZ (REPUBLICAN)	99	
PAUL RODRIGUEZ (CONSERVATIVE)	12	
THOMAS P. DINAPOLI (WORKING FAMILIES)	21	
SAIF AZAD (WRITE-IN)	1	
Total Votes	480	
Unrecorded	9	
200/24 COMBINED into: 037/24		
	<u></u>	
PUBLIC COUNTER	0	
MANUALLY COUNTED EMERGENCY	0	
ABSENTEE / MILITARY	0	
FEDERAL	0	
AFFIDAVIT	0	
Total Ballots	0	
Less - Inapplicable Federal/Special Presidential Ballots	0	
Total Applicable Ballots	0	
THOMAS P. DINAPOLI (DEMOCRATIC)	0	
PAUL RODRIGUEZ (REPUBLICAN)	0	
PAUL RODRIGUEZ (CONSERVATIVE)	0	
THOMAS P. DINAPOLI (WORKING FAMILIES)	0	
Total Votes	<u>o</u>	
202/24		
PUBLIC COUNTER	0	
MANUALLY COUNTED EMERGENCY	0	
ABSENTEE / MILITARY	0	
FEDERAL AFFIDAVIT	0	
	0	
Total Ballots Less - Inapplicable Federal/Special Presidential Ballots	<b>0</b>	
Total Applicable Ballots	0	
THOMAS P. DINAPOLI (DEMOCRATIC)	0	
PAUL RODRIGUEZ (REPUBLICAN)	0	
PAUL RODRIGUEZ (CONSERVATIVE)	0	
THOMAS P. DINAPOLI (WORKING FAMILIES)	0	
Total Votes	<u> </u>	

#### Statement and Return Report by ED/AD General Election - 11/08/2022 Queens County



#### All Parties and Independent Bodies

203/24	
PUBLIC COUNTER	0
MANUALLY COUNTED EMERGENCY	0
ABSENTEE / MILITARY	0
FEDERAL	0
AFFIDAVIT	0
Total Ballots	0
Less - Inapplicable Federal/Special Presidential Ballots	0
Total Applicable Ballots	0
THOMAS P. DINAPOLI (DEMOCRATIC)	0
PAUL RODRIGUEZ (REPUBLICAN)	0
PAUL RODRIGUEZ (CONSERVATIVE)	0
THOMAS P. DINAPOLI (WORKING FAMILIES)	0
Total Votes	0
204/24	
PUBLIC COUNTER	0
MANUALLY COUNTED EMERGENCY	0
ABSENTEE / MILITARY	0
FEDERAL	0
AFFIDAVIT	0
Total Ballots	0
Less - Inapplicable Federal/Special Presidential Ballots	0
Total Applicable Ballots	0
THOMAS P. DINAPOLI (DEMOCRATIC)	0
PAUL RODRIGUEZ (REPUBLICAN)	0
PAUL RODRIGUEZ (CONSERVATIVE)	0
THOMAS P. DINAPOLI (WORKING FAMILIES)	0
Total Votes	0
205/24 COMBINED into: 055/24	

#### Statement and Return Report by ED/AD General Election - 11/08/2022 Queens County



#### **All Parties and Independent Bodies**

001/25	
PUBLIC COUNTER	625
MANUALLY COUNTED EMERGENCY	0
ABSENTEE / MILITARY	67
FEDERAL	3
AFFIDAVIT	14
Total Ballots	709
Less - Inapplicable Federal/Special Presidential Ballots	(3)
Total Applicable Ballots	706
THOMAS P. DINAPOLI (DEMOCRATIC)	449
PAUL RODRIGUEZ (REPUBLICAN)	179
PAUL RODRIGUEZ (CONSERVATIVE)	17
THOMAS P. DINAPOLI (WORKING FAMILIES)	40
Total Votes	685
Unrecorded	21
2/25	
PUBLIC COUNTER	535
MANUALLY COUNTED EMERGENCY	0
ABSENTEE / MILITARY	84
FEDERAL	4
AFFIDAVIT	10
Total Ballots	633
Less - Inapplicable Federal/Special Presidential Ballots	(4)
Total Applicable Ballots	629
THOMAS P. DINAPOLI (DEMOCRATIC)	410
PAUL RODRIGUEZ (REPUBLICAN)	140
PAUL RODRIGUEZ (CONSERVATIVE)	11
THOMAS P. DINAPOLI (WORKING FAMILIES)	50
SYLVESTER YAUANA (WRITE-IN)	1
UNATTRIBUTABLE WRITE-IN (WRITE-IN)	1
Total Votes	613
Unrecorded	16

#### Statement and Return Report by ED/AD General Election - 11/08/2022 Queens County



#### All Parties and Independent Bodies

5	
PUBLIC COUNTER	122
MANUALLY COUNTED EMERGENCY	0
ABSENTEE / MILITARY	11
FEDERAL	0
AFFIDAVIT	1
Total Ballots	134
Less - Inapplicable Federal/Special Presidential Ballots	0
Total Applicable Ballots	134
THOMAS P. DINAPOLI (DEMOCRATIC)	57
PAUL RODRIGUEZ (REPUBLICAN)	65
PAUL RODRIGUEZ (CONSERVATIVE)	2
THOMAS P. DINAPOLI (WORKING FAMILIES)	9
Total Votes	133
Unrecorded	1
5	
PUBLIC COUNTER	251
MANUALLY COUNTED EMERGENCY	0
ABSENTEE / MILITARY	7
FEDERAL	0
AFFIDAVIT	5
Total Ballots	263
Less - Inapplicable Federal/Special Presidential Ballots	0
Total Applicable Ballots	263
THOMAS P. DINAPOLI (DEMOCRATIC)	156
PAUL RODRIGUEZ (REPUBLICAN)	70
PAUL RODRIGUEZ (CONSERVATIVE)	9
THOMAS P. DINAPOLI (WORKING FAMILIES)	21
UNATTRIBUTABLE WRITE-IN (WRITE-IN)	1
Total Votes	257
Unrecorded	6

#### Statement and Return Report by ED/AD General Election - 11/08/2022 Queens County



05/25		
PUBLIC COUNTER	673	
MANUALLY COUNTED EMERGENCY	0	
ABSENTEE / MILITARY	45	
FEDERAL	6	
AFFIDAVIT	11	
Total Ballots	735	
Less - Inapplicable Federal/Special Presidential Ballots	(6)	
Total Applicable Ballots	729	
THOMAS P. DINAPOLI (DEMOCRATIC)	453	
PAUL RODRIGUEZ (REPUBLICAN)	188	
PAUL RODRIGUEZ (CONSERVATIVE)	21	
THOMAS P. DINAPOLI (WORKING FAMILIES)	46	
UNATTRIBUTABLE WRITE-IN (WRITE-IN)	1	
Total Votes	709	
Unrecorded	20	
06/25		
PUBLIC COUNTER	374	
MANUALLY COUNTED EMERGENCY	0	
ABSENTEE / MILITARY	22	
FEDERAL	0	
AFFIDAVIT	11	
Total Ballots	407	
Less - Inapplicable Federal/Special Presidential Ballots	0	
Total Applicable Ballots	407	
THOMAS P. DINAPOLI (DEMOCRATIC)	209	
PAUL RODRIGUEZ (REPUBLICAN)	160	
PAUL RODRIGUEZ (CONSERVATIVE)	8	
THOMAS P. DINAPOLI (WORKING FAMILIES)	23	
Total Votes	400	
Unrecorded	7	
07/25		
PUBLIC COUNTER	61	
MANUALLY COUNTED EMERGENCY	0	
ABSENTEE / MILITARY	4	
FEDERAL	0	
AFFIDAVIT	2	
Total Ballots	67	
Less - Inapplicable Federal/Special Presidential Ballots	0	
Total Applicable Ballots	67_	
THOMAS P. DINAPOLI (DEMOCRATIC)	33	
PAUL RODRIGUEZ (REPUBLICAN)	28	
PAUL RODRIGUEZ (CONSERVATIVE)	2	
THOMAS P. DINAPOLI (WORKING FAMILIES)	4	
Total Votes	67	

#### Statement and Return Report by ED/AD General Election - 11/08/2022 Queens County



### All Parties and Independent Bodies

0/05		
8/25		
PUBLIC COUNTER	38	
MANUALLY COUNTED EMERGENCY	0	
ABSENTEE / MILITARY	2	
FEDERAL	0	
AFFIDAVIT	1	
Total Ballots	41	
Less - Inapplicable Federal/Special Presidential Ballots	0	
Total Applicable Ballots	41_	
THOMAS P. DINAPOLI (DEMOCRATIC)	22	
PAUL RODRIGUEZ (REPUBLICAN)	15	
PAUL RODRIGUEZ (CONSERVATIVE)	1	
THOMAS P. DINAPOLI (WORKING FAMILIES)	0	
Total Votes	38	
Unrecorded	3	
9/25		
PUBLIC COUNTER	491	
MANUALLY COUNTED EMERGENCY	0	
ABSENTEE / MILITARY	43	
FEDERAL	1	
AFFIDAVIT	1	
Total Ballots Less - Inapplicable Federal/Special Presidential Ballots	<b>536</b> (1)	
	535	
Total Applicable Ballots		
THOMAS P. DINAPOLI (DEMOCRATIC)	230	
PAUL RODRIGUEZ (REPUBLICAN)	250	
PAUL RODRIGUEZ (CONSERVATIVE)	16	
THOMAS P. DINAPOLI (WORKING FAMILIES)	21	
Total Votes	517	
Unrecorded	18	
0/25		
PUBLIC COUNTER	21	
MANUALLY COUNTED EMERGENCY	0	
ABSENTEE / MILITARY	1	
FEDERAL	0	
AFFIDAVIT	0	
Total Ballots	22	
Less - Inapplicable Federal/Special Presidential Ballots	0	
Total Applicable Ballots	22	
THOMAS P. DINAPOLI (DEMOCRATIC)	8	
PAUL RODRIGUEZ (REPUBLICAN)	8	
PAUL RODRIGUEZ (CONSERVATIVE)	3	
THOMAS P. DINAPOLI (WORKING FAMILIES)	<u>3</u> 1	
Total Votes	20	
Unrecorded	20	

#### Statement and Return Report by ED/AD General Election - 11/08/2022 Queens County



#### All Parties and Independent Bodies

1/25	
PUBLIC COUNTER	427
MANUALLY COUNTED EMERGENCY	0
ABSENTEE / MILITARY	44
FEDERAL	5
AFFIDAVIT	3
Total Ballots	479
Less - Inapplicable Federal/Special Presidential Ballots	(5)
Total Applicable Ballots	474
THOMAS P. DINAPOLI (DEMOCRATIC)	199
PAUL RODRIGUEZ (REPUBLICAN)	237
PAUL RODRIGUEZ (CONSERVATIVE)	16
THOMAS P. DINAPOLI (WORKING FAMILIES)	7
Total Votes	459
Unrecorded	15
25	
PUBLIC COUNTER	634
MANUALLY COUNTED EMERGENCY	0
ABSENTEE / MILITARY	70
FEDERAL	2
AFFIDAVIT	10
Total Ballots	716
Less - Inapplicable Federal/Special Presidential Ballots	(2)
Total Applicable Ballots	714
THOMAS P. DINAPOLI (DEMOCRATIC)	296
PAUL RODRIGUEZ (REPUBLICAN)	344
PAUL RODRIGUEZ (CONSERVATIVE)	23
THOMAS P. DINAPOLI (WORKING FAMILIES)	27
UNATTRIBUTABLE WRITE-IN (WRITE-IN)	1
USMAN CHOHAN (WRITE-IN)	1
Total Votes	692
Unrecorded	22

#### Statement and Return Report by ED/AD General Election - 11/08/2022 Queens County



State Comptroller	(Citywide)	), vote for 1
-------------------	------------	---------------

594	
0	
54	
0	
9	
657	
0	
657	
265	
321	
20	
32	
638	
19	
<del></del>	
537	
0	
38	
7	
11	
593	
(7)	
586	
234	
296	
23	
568	
18	
366	
0	
39	
6	
8	
419	
(6)	
413	
153	
205	
19	
21	
398	
15	
	0 54 0 9 657 0 657 265 321 20 32 638 19  537 0 38 7 11 593 (7) 586 234 296 15 23 568 18  366 0 39 6 8 419 (6) 413 153 205 19 21 398

#### Statement and Return Report by ED/AD General Election - 11/08/2022 Queens County



6/25		
PUBLIC COUNTER	522	
MANUALLY COUNTED EMERGENCY	0	
ABSENTEE / MILITARY	53	
FEDERAL	6	
AFFIDAVIT	9	
Total Ballots	590	
Less - Inapplicable Federal/Special Presidential Ballots	(6)	
Total Applicable Ballots	584	
THOMAS P. DINAPOLI (DEMOCRATIC)	235	
PAUL RODRIGUEZ (REPUBLICAN)	296	
PAUL RODRIGUEZ (CONSERVATIVE)	15	
THOMAS P. DINAPOLI (WORKING FAMILIES)	20	
	566	
Total Votes		
Unrecorded	18	
7/25		
PUBLIC COUNTER	594	
MANUALLY COUNTED EMERGENCY	0	
ABSENTEE / MILITARY	47_	
FEDERAL	2	
AFFIDAVIT	13	
Total Ballots	656	
Less - Inapplicable Federal/Special Presidential Ballots	(2)	
Total Applicable Ballots	654	
THOMAS P. DINAPOLI (DEMOCRATIC)	273	
PAUL RODRIGUEZ (REPUBLICAN)	308	
PAUL RODRIGUEZ (CONSERVATIVE)	21	
THOMAS P. DINAPOLI (WORKING FAMILIES)	28	
Total Votes	630	
Unrecorded	24	
8/25	<del>-</del> ·	
PUBLIC COUNTER	541	
MANUALLY COUNTED EMERGENCY	0	
ABSENTEE / MILITARY	43	
FEDERAL	3	
AFFIDAVIT	14	
Total Ballots	601	
Less - Inapplicable Federal/Special Presidential Ballots	(3)	
Total Applicable Ballots	598	
THOMAS P. DINAPOLI (DEMOCRATIC)	346	
PAUL RODRIGUEZ (REPUBLICAN)	198	
PAUL RODRIGUEZ (CONSERVATIVE)	15	
THOMAS P. DINAPOLI (WORKING FAMILIES)	29	
· · · · · · · · · · · · · · · · · · ·	588	
Total Votes Unrecorded	10	

#### Statement and Return Report by ED/AD General Election - 11/08/2022 Queens County



State Comptroller	(Citywide)	), vote for 1
-------------------	------------	---------------

503	
0	
48	
1	
5	
557	
(1)	
556	
369	
144	
11	
21	
1	
546	
10	
452	
(1)	
521	
346	
20	
503	
18	
-	
216	
0	
17	
1	
3	
237	
(1)	
236	
130	
 15	
227	
	0 48 1 5 557 (1) 556 369 144 11 21 1 546 10  452 0 64 1 5 522 (1) 521 346 126 11 20 503 18  216 0 17 1 3 237 (1) 236 130 71 11 15

#### Statement and Return Report by ED/AD General Election - 11/08/2022 Queens County



State Comptioner (Citywide), vote in		The same of the sa
22/25		
PUBLIC COUNTER	635	
MANUALLY COUNTED EMERGENCY	0	
ABSENTEE / MILITARY	36	
FEDERAL	1	
AFFIDAVIT	17	
Total Ballots	689	
Less - Inapplicable Federal/Special Presidential Ballots	(1)	
Total Applicable Ballots	688	
THOMAS P. DINAPOLI (DEMOCRATIC)	367	
PAUL RODRIGUEZ (REPUBLICAN)	243	
PAUL RODRIGUEZ (CONSERVATIVE)	17	
THOMAS P. DINAPOLI (WORKING FAMILIES)	35	
Total Votes	662	
Unrecorded	26	
23/25		
PUBLIC COUNTER	366	
MANUALLY COUNTED EMERGENCY	0	
ABSENTEE / MILITARY	34	
FEDERAL	3	
AFFIDAVIT	6	
Total Ballots	409	
Less - Inapplicable Federal/Special Presidential Ballots	(3)	
Total Applicable Ballots	406	
THOMAS P. DINAPOLI (DEMOCRATIC)	202	
PAUL RODRIGUEZ (REPUBLICAN)	167	
PAUL RODRIGUEZ (CONSERVATIVE)	8	
THOMAS P. DINAPOLI (WORKING FAMILIES)	16	
Total Votes	393	
Unrecorded	13	
24/25		
PUBLIC COUNTER	361	
MANUALLY COUNTED EMERGENCY	0	
ABSENTEE / MILITARY	47	
FEDERAL	2	
AFFIDAVIT	1	
Total Ballots	411	
Less - Inapplicable Federal/Special Presidential Ballots	(2)	
Total Applicable Ballots	409	
THOMAS P. DINAPOLI (DEMOCRATIC)	208	
PAUL RODRIGUEZ (REPUBLICAN)	160	
PAUL RODRIGUEZ (CONSERVATIVE)	19	
THOMAS P. DINAPOLI (WORKING FAMILIES)	15	
Total Votes	402	
Unrecorded	7	

#### Statement and Return Report by ED/AD General Election - 11/08/2022 Queens County



State Comptroller (Citywide), vote to	<u> </u>	The same of the sa
025/25		
PUBLIC COUNTER	639	
MANUALLY COUNTED EMERGENCY	0	
ABSENTEE / MILITARY	43	
FEDERAL	4	
AFFIDAVIT	5	
Total Ballots	691	
Less - Inapplicable Federal/Special Presidential Ballots	(4)	
Total Applicable Ballots	687	
THOMAS P. DINAPOLI (DEMOCRATIC)	295	
PAUL RODRIGUEZ (REPUBLICAN)	311	
PAUL RODRIGUEZ (CONSERVATIVE)	29	
THOMAS P. DINAPOLI (WORKING FAMILIES)	32	
Total Votes	667	
Unrecorded	20	
6/25		
PUBLIC COUNTER	599	
MANUALLY COUNTED EMERGENCY	0	
ABSENTEE / MILITARY	50	
FEDERAL	1	
AFFIDAVIT	7	
Total Ballots	657	
Less - Inapplicable Federal/Special Presidential Ballots	(1)	
Total Applicable Ballots	656	
THOMAS P. DINAPOLI (DEMOCRATIC)	285	
PAUL RODRIGUEZ (REPUBLICAN)	299	
PAUL RODRIGUEZ (CONSERVATIVE)	35	
THOMAS P. DINAPOLI (WORKING FAMILIES)	14	
Total Votes	633	
Unrecorded	23	
7/25		
PUBLIC COUNTER	603	
MANUALLY COUNTED EMERGENCY	0	
ABSENTEE / MILITARY	39	
FEDERAL	1	
AFFIDAVIT	9	
Total Ballots	652	
Less - Inapplicable Federal/Special Presidential Ballots	(1)	
Total Applicable Ballots	651	
THOMAS P. DINAPOLI (DEMOCRATIC)	343	
PAUL RODRIGUEZ (REPUBLICAN)	249	
PAUL RODRIGUEZ (CONSERVATIVE)	20	
THOMAS P. DINAPOLI (WORKING FAMILIES)	19	
Total Votes	631	
Unrecorded	20	
Onicoorded	20	

#### Statement and Return Report by ED/AD General Election - 11/08/2022 Queens County



State Comptroller (Citywide), vote in	<del></del>	- Common
028/25		
PUBLIC COUNTER	426	
MANUALLY COUNTED EMERGENCY	0	
ABSENTEE / MILITARY	33	
FEDERAL	0	
AFFIDAVIT	7	
Total Ballots	466	
Less - Inapplicable Federal/Special Presidential Ballots	0	
Total Applicable Ballots	466	
THOMAS P. DINAPOLI (DEMOCRATIC)	251	
PAUL RODRIGUEZ (REPUBLICAN)	166	
PAUL RODRIGUEZ (CONSERVATIVE)	6	
THOMAS P. DINAPOLI (WORKING FAMILIES)	27	
Total Votes	450	
Unrecorded	16	
029/25		
PUBLIC COUNTER	576	
MANUALLY COUNTED EMERGENCY	0	
ABSENTEE / MILITARY	28	
FEDERAL	5	
AFFIDAVIT	9	
Total Ballots	618	
Less - Inapplicable Federal/Special Presidential Ballots	(5)	
Total Applicable Ballots	613	
THOMAS P. DINAPOLI (DEMOCRATIC)	252	
PAUL RODRIGUEZ (REPUBLICAN)	298	
PAUL RODRIGUEZ (CONSERVATIVE)	24	
THOMAS P. DINAPOLI (WORKING FAMILIES)	27	
Total Votes	601	
Unrecorded	12	
030/25		
PUBLIC COUNTER	515	
MANUALLY COUNTED EMERGENCY	0	
ABSENTEE / MILITARY	40	
FEDERAL	5	
AFFIDAVIT	3	
Total Ballots	563	
Less - Inapplicable Federal/Special Presidential Ballots	(5)	
Total Applicable Ballots	558	
THOMAS P. DINAPOLI (DEMOCRATIC)	207	
PAUL RODRIGUEZ (REPUBLICAN)	294	
PAUL RODRIGUEZ (CONSERVATIVE)	23	
THOMAS P. DINAPOLI (WORKING FAMILIES)	13	
Total Votes	537	
Unrecorded	21	

#### Statement and Return Report by ED/AD General Election - 11/08/2022 **Queens County**



# All Parties and Independent Bodies

#### Statement and Return Report by ED/AD General Election - 11/08/2022 Queens County



4/25		
PUBLIC COUNTER	562	
MANUALLY COUNTED EMERGENCY	0	
ABSENTEE / MILITARY	33	
FEDERAL	1	
AFFIDAVIT	2	
Total Ballots	598	
Less - Inapplicable Federal/Special Presidential Ballots	(1)	
Total Applicable Ballots	597	
THOMAS P. DINAPOLI (DEMOCRATIC)	239	
PAUL RODRIGUEZ (REPUBLICAN)	295	
PAUL RODRIGUEZ (CONSERVATIVE)	25	
THOMAS P. DINAPOLI (WORKING FAMILIES)	22	
Total Votes	581	
Unrecorded	16	
5/25		
PUBLIC COUNTER	415	
MANUALLY COUNTED EMERGENCY	0	
ABSENTEE / MILITARY	26	
FEDERAL	1	
AFFIDAVIT	3	
Total Ballots	445	
Less - Inapplicable Federal/Special Presidential Ballots	(1)	
Total Applicable Ballots	444	
THOMAS P. DINAPOLI (DEMOCRATIC)	207	
PAUL RODRIGUEZ (REPUBLICAN)	184	
PAUL RODRIGUEZ (CONSERVATIVE)	17	
THOMAS P. DINAPOLI (WORKING FAMILIES)	18	
Total Votes	426	
Unrecorded	18	
6/25		
PUBLIC COUNTER	9	
MANUALLY COUNTED EMERGENCY	0	
ABSENTEE / MILITARY	0	
FEDERAL	0	
AFFIDAVIT	0	
Total Ballots	9	
Less - Inapplicable Federal/Special Presidential Ballots	0	
Total Applicable Ballots	9	
THOMAS P. DINAPOLI (DEMOCRATIC)	4	
PAUL RODRIGUEZ (REPUBLICAN)	5	
PAUL RODRIGUEZ (CONSERVATIVE)	0	
THOMAS P. DINAPOLI (WORKING FAMILIES)	0	
Total Votes	9	

#### Statement and Return Report by ED/AD General Election - 11/08/2022 Queens County



#### All Parties and Independent Bodies

/25	
PUBLIC COUNTER	336
MANUALLY COUNTED EMERGENCY	0
ABSENTEE / MILITARY	34
FEDERAL	2
AFFIDAVIT	1
Total Ballots	373
Less - Inapplicable Federal/Special Presidential Ballots	(2)
Total Applicable Ballots	371
THOMAS P. DINAPOLI (DEMOCRATIC)	169
PAUL RODRIGUEZ (REPUBLICAN)	157
PAUL RODRIGUEZ (CONSERVATIVE)	9
THOMAS P. DINAPOLI (WORKING FAMILIES)	21
Total Votes	356
Unrecorded	15
/25	
PUBLIC COUNTER	312
MANUALLY COUNTED EMERGENCY	0
ABSENTEE / MILITARY	44
FEDERAL	1
AFFIDAVIT	6
Total Ballots	363
Less - Inapplicable Federal/Special Presidential Ballots	(1)
Total Applicable Ballots	362
THOMAS P. DINAPOLI (DEMOCRATIC)	162
PAUL RODRIGUEZ (REPUBLICAN)	172
PAUL RODRIGUEZ (CONSERVATIVE)	12
THOMAS P. DINAPOLI (WORKING FAMILIES)	6
Total Votes	352
Unrecorded	10

#### Statement and Return Report by ED/AD General Election - 11/08/2022 Queens County



#### All Parties and Independent Bodies

39/25	
PUBLIC COUNTER	345
MANUALLY COUNTED EMERGENCY	0
ABSENTEE / MILITARY	18
FEDERAL	2
AFFIDAVIT	6
Total Ballots	371
Less - Inapplicable Federal/Special Presidential Ballots	(2)
Total Applicable Ballots	369
THOMAS P. DINAPOLI (DEMOCRATIC)	157
PAUL RODRIGUEZ (REPUBLICAN)	174
PAUL RODRIGUEZ (CONSERVATIVE)	6
THOMAS P. DINAPOLI (WORKING FAMILIES)	10
UNATTRIBUTABLE WRITE-IN (WRITE-IN)	1
XIN JIN PING (WRITE-IN)	1
Total Votes	349
Unrecorded	20
0/25	
PUBLIC COUNTER	368
MANUALLY COUNTED EMERGENCY	0
ABSENTEE / MILITARY	23
FEDERAL	1
AFFIDAVIT	8
Total Ballots	400
Less - Inapplicable Federal/Special Presidential Ballots	(1)
Total Applicable Ballots	399
THOMAS P. DINAPOLI (DEMOCRATIC)	171
PAUL RODRIGUEZ (REPUBLICAN)	188
PAUL RODRIGUEZ (CONSERVATIVE)	8
THOMAS P. DINAPOLI (WORKING FAMILIES)	18
Total Votes	385
Unrecorded	14

#### Statement and Return Report by ED/AD General Election - 11/08/2022 Queens County



## All Parties and Independent Bodies

041/25		
PUBLIC COUNTER	280	
MANUALLY COUNTED EMERGENCY	0	
ABSENTEE / MILITARY	28	
FEDERAL	1	
AFFIDAVIT	4	
Total Ballots	313	
Less - Inapplicable Federal/Special Presidential Ballots	(1)	
Total Applicable Ballots	312	
THOMAS P. DINAPOLI (DEMOCRATIC)	153	
PAUL RODRIGUEZ (REPUBLICAN)	118	
PAUL RODRIGUEZ (CONSERVATIVE)	9	
THOMAS P. DINAPOLI (WORKING FAMILIES)	8	
Total Votes	288	
Unrecorded	24	
042/25		
PUBLIC COUNTER	366	
MANUALLY COUNTED EMERGENCY	0	
ABSENTEE / MILITARY	39	
FEDERAL	0	
AFFIDAVIT	7	
Total Ballots	412	
Less - Inapplicable Federal/Special Presidential Ballots	0	
Total Applicable Ballots	412	
THOMAS P. DINAPOLI (DEMOCRATIC)	203	
PAUL RODRIGUEZ (REPUBLICAN)	168	
PAUL RODRIGUEZ (CONSERVATIVE)	3	
THOMAS P. DINAPOLI (WORKING FAMILIES)	15	
Total Votes	389	
Unrecorded	23	
043/25		
PUBLIC COUNTER	394	
MANUALLY COUNTED EMERGENCY	0	
ABSENTEE / MILITARY	58	
FEDERAL	0	
AFFIDAVIT	4	
Total Ballots	456	
Less - Inapplicable Federal/Special Presidential Ballots	0	
Total Applicable Ballots	456	
THOMAS P. DINAPOLI (DEMOCRATIC)	214	
PAUL RODRIGUEZ (REPUBLICAN)	170	
PAUL RODRIGUEZ (CONSERVATIVE)	8	
THOMAS P. DINAPOLI (WORKING FAMILIES)	22	
Total Votes	414	
Unrecorded	42	

#### Statement and Return Report by ED/AD General Election - 11/08/2022 Queens County



State Comptioner (Citywide), vo	Site IOI I	The same of the sa
4/25		
PUBLIC COUNTER	401	
MANUALLY COUNTED EMERGENCY	0	
ABSENTEE / MILITARY	28_	
FEDERAL	1_	
AFFIDAVIT	3	
Total Ballots	433	
Less - Inapplicable Federal/Special Presidential Ballots	(1)	
Total Applicable Ballots	432	
THOMAS P. DINAPOLI (DEMOCRATIC)	248	
PAUL RODRIGUEZ (REPUBLICAN)	129	
PAUL RODRIGUEZ (CONSERVATIVE)	6	
THOMAS P. DINAPOLI (WORKING FAMILIES)	16	
DIANE SARE (WRITE-IN)	1	
Total Votes	400	
Unrecorded	32	
5/25		
PUBLIC COUNTER	393	
MANUALLY COUNTED EMERGENCY	0	
ABSENTEE / MILITARY	22	
FEDERAL	1	
AFFIDAVIT	4	
Total Ballots	420	
Less - Inapplicable Federal/Special Presidential Ballots	(1)	
Total Applicable Ballots	419	
THOMAS P. DINAPOLI (DEMOCRATIC)	202	
PAUL RODRIGUEZ (REPUBLICAN)	184	
PAUL RODRIGUEZ (CONSERVATIVE)	13	
THOMAS P. DINAPOLI (WORKING FAMILIES)	8	
Total Votes	407	
Unrecorded	12	
6/25	<del></del>	
PUBLIC COUNTER	261	
MANUALLY COUNTED EMERGENCY	0	
ABSENTEE / MILITARY	30	
FEDERAL	1	
·		
· · · · · · · · · · · · · · · · · · ·		
· · · · · · · · · · · · · · · · · · ·		
AFFIDAVIT  Total Ballots  Less - Inapplicable Federal/Special Presidential Ballots  Total Applicable Ballots  THOMAS P. DINAPOLI (DEMOCRATIC)  PAUL RODRIGUEZ (REPUBLICAN)  PAUL RODRIGUEZ (CONSERVATIVE)  THOMAS P. DINAPOLI (WORKING FAMILIES)  Total Votes  Unrecorded	2 294 (1) 293 132 134 13 10 289 4	

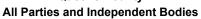
#### Statement and Return Report by ED/AD General Election - 11/08/2022 **Queens County**



## All Parties and Independent Bodies

147/25		
	400	
PUBLIC COUNTER	192	
MANUALLY COUNTED EMERGENCY	0	
ABSENTEE / MILITARY	34	
FEDERAL	1	
AFFIDAVIT	6	
Total Ballots	(1)	
Less - Inapplicable Federal/Special Presidential Ballots	(1)	
Total Applicable Ballots	232	
THOMAS P. DINAPOLI (DEMOCRATIC)	122	
PAUL RODRIGUEZ (REPUBLICAN)	84	
PAUL RODRIGUEZ (CONSERVATIVE)	5	
THOMAS P. DINAPOLI (WORKING FAMILIES)	16	
Total Votes	227	
Unrecorded	5	
48/25		
PUBLIC COUNTER	434	
MANUALLY COUNTED EMERGENCY	0	
ABSENTEE / MILITARY	25	
FEDERAL	0	
AFFIDAVIT	5	
Total Ballots	464	
Less - Inapplicable Federal/Special Presidential Ballots	0	
Total Applicable Ballots	464	
THOMAS P. DINAPOLI (DEMOCRATIC)	186	
PAUL RODRIGUEZ (REPUBLICAN)	230	
PAUL RODRIGUEZ (CONSERVATIVE)	18	
THOMAS P. DINAPOLI (WORKING FAMILIES)	17	
Total Votes	451	
Unrecorded	13	
00/25	10	
PUBLIC COUNTER	0	
MANUALLY COUNTED EMERGENCY	0	
ABSENTEE / MILITARY	0	
FEDERAL	0	
AFFIDAVIT	0	
	<del>0</del>	
Total Ballots Less - Inapplicable Federal/Special Presidential Ballots	0	
	0	
Total Applicable Ballots		
THOMAS P. DINAPOLI (DEMOCRATIC)	0	
PAUL RODRIGUEZ (REPUBLICAN)	0	
PAUL RODRIGUEZ (CONSERVATIVE)	0	
THOMAS P. DINAPOLI (WORKING FAMILIES)	0	
Total Votes	0	

#### Statement and Return Report by ED/AD General Election - 11/08/2022 Queens County





202/25 COMBINED into: 029/25	
203/25 COMBINED into: 038/25	
204/25 COMBINED into: 029/25	
205/25 COMBINED into: 032/25	
206/25 COMBINED into: 032/25	
207/25	
PUBLIC COUNTER	0
MANUALLY COUNTED EMERGENCY	0
ABSENTEE / MILITARY	0
FEDERAL	0
AFFIDAVIT	0
Total Ballots	0
Less - Inapplicable Federal/Special Presidential Ballots	0
Total Applicable Ballots	0_
THOMAS P. DINAPOLI (DEMOCRATIC)	0
PAUL RODRIGUEZ (REPUBLICAN)	0
PAUL RODRIGUEZ (CONSERVATIVE)	0
THOMAS P. DINAPOLI (WORKING FAMILIES)	0
Total Votes	0
208/25 COMBINED into: 207/25	
209/25 COMBINED into: 036/25	
210/25	
PUBLIC COUNTER	0_
MANUALLY COUNTED EMERGENCY	0
ABSENTEE / MILITARY	0
FEDERAL	0
AFFIDAVIT	0
Total Ballots	0
Less - Inapplicable Federal/Special Presidential Ballots	0
Total Applicable Ballots	0_
THOMAS P. DINAPOLI (DEMOCRATIC)	0_
PAUL RODRIGUEZ (REPUBLICAN)	0
PAUL RODRIGUEZ (CONSERVATIVE)	0
THOMAS P. DINAPOLI (WORKING FAMILIES)	0
Total Votes	0

#### Statement and Return Report by ED/AD General Election - 11/08/2022 Queens County



4/26	<u> </u>	
1/26	100	
PUBLIC COUNTER	180	
MANUALLY COUNTED EMERGENCY	0	
ABSENTEE / MILITARY	7	
FEDERAL	0	
AFFIDAVIT	4	
Total Ballots	191	
Less - Inapplicable Federal/Special Presidential Ballots	0	
Total Applicable Ballots	191	
THOMAS P. DINAPOLI (DEMOCRATIC)	109	
PAUL RODRIGUEZ (REPUBLICAN)	69	
PAUL RODRIGUEZ (CONSERVATIVE)	3	
THOMAS P. DINAPOLI (WORKING FAMILIES)	7	
Total Votes	188	
Unrecorded	3	
2/26	-	
PUBLIC COUNTER	84	
MANUALLY COUNTED EMERGENCY	0	
ABSENTEE / MILITARY	4	
FEDERAL	0	
AFFIDAVIT	2	
Total Ballots	90	
Less - Inapplicable Federal/Special Presidential Ballots	0	
Total Applicable Ballots	90	
THOMAS P. DINAPOLI (DEMOCRATIC)	66	
PAUL RODRIGUEZ (REPUBLICAN)	16	
PAUL RODRIGUEZ (CONSERVATIVE)	1	
THOMAS P. DINAPOLI (WORKING FAMILIES)	3	
Total Votes	86	
Unrecorded	4	
3/26		
PUBLIC COUNTER	94	
MANUALLY COUNTED EMERGENCY	0	
ABSENTEE / MILITARY	0	
FEDERAL	0	
AFFIDAVIT	2	
Total Ballots	96	
Less - Inapplicable Federal/Special Presidential Ballots	0	
Total Applicable Ballots	96	
	61	
,		
· · · · · · · · · · · · · · · · · · ·		
·		
Total Ballots Less - Inapplicable Federal/Special Presidential Ballots	<b>96</b> 0	

#### Statement and Return Report by ED/AD General Election - 11/08/2022 Queens County



#### All Parties and Independent Bodies

State Comptioner (Citywide), vote	5 IOI 1	- Comming
004/26		
PUBLIC COUNTER	134	
MANUALLY COUNTED EMERGENCY	0	
ABSENTEE / MILITARY	25	
FEDERAL	0	
AFFIDAVIT	1	
Total Ballots	160	
Less - Inapplicable Federal/Special Presidential Ballots	0	
Total Applicable Ballots	160	
THOMAS P. DINAPOLI (DEMOCRATIC)	108	
PAUL RODRIGUEZ (REPUBLICAN)	42	
PAUL RODRIGUEZ (CONSERVATIVE)	5	
THOMAS P. DINAPOLI (WORKING FAMILIES)	5	
Total Votes	160	
005/26 COMBINED into: 002/26		
006/26		
PUBLIC COUNTER	439	
MANUALLY COUNTED EMERGENCY	0	
ABSENTEE / MILITARY	33	
FEDERAL	7	
AFFIDAVIT	4	
Total Ballots	483	
Less - Inapplicable Federal/Special Presidential Ballots	(7)	
Total Applicable Ballots	476	
THOMAS P. DINAPOLI (DEMOCRATIC)	240	
PAUL RODRIGUEZ (REPUBLICAN)	200	
PAUL RODRIGUEZ (CONSERVATIVE)	9	
THOMAS P. DINAPOLI (WORKING FAMILIES)	15	
DONALD DUCK (WRITE-IN)	1	
Total Votes	465	
Unrecorded	11	

#### Statement and Return Report by ED/AD General Election - 11/08/2022 Queens County



#### All Parties and Independent Bodies

//26	
PUBLIC COUNTER	594
MANUALLY COUNTED EMERGENCY	0
ABSENTEE / MILITARY	48
FEDERAL	3
AFFIDAVIT	8
Total Ballots	653
Less - Inapplicable Federal/Special Presidential Ballots	(3)
Total Applicable Ballots	650
THOMAS P. DINAPOLI (DEMOCRATIC)	403
PAUL RODRIGUEZ (REPUBLICAN)	183
PAUL RODRIGUEZ (CONSERVATIVE)	16
THOMAS P. DINAPOLI (WORKING FAMILIES)	27
UNATTRIBUTABLE WRITE-IN (WRITE-IN)	1
Total Votes	630
Unrecorded	20
/26	
PUBLIC COUNTER	689
MANUALLY COUNTED EMERGENCY	0
ABSENTEE / MILITARY	67
FEDERAL	0
AFFIDAVIT	13
Total Ballots	769
	<b>769</b> 0
Total Ballots	
Total Ballots Less - Inapplicable Federal/Special Presidential Ballots	0
Total Ballots Less - Inapplicable Federal/Special Presidential Ballots Total Applicable Ballots	7 <b>69</b>
Total Ballots Less - Inapplicable Federal/Special Presidential Ballots Total Applicable Ballots THOMAS P. DINAPOLI (DEMOCRATIC)	0 <b>769</b> 425
Total Ballots Less - Inapplicable Federal/Special Presidential Ballots  Total Applicable Ballots  THOMAS P. DINAPOLI (DEMOCRATIC)  PAUL RODRIGUEZ (REPUBLICAN)	0 769 425 270
Total Ballots Less - Inapplicable Federal/Special Presidential Ballots  Total Applicable Ballots  THOMAS P. DINAPOLI (DEMOCRATIC)  PAUL RODRIGUEZ (REPUBLICAN)  PAUL RODRIGUEZ (CONSERVATIVE)	0 769 425 270 26
Total Ballots Less - Inapplicable Federal/Special Presidential Ballots Total Applicable Ballots THOMAS P. DINAPOLI (DEMOCRATIC) PAUL RODRIGUEZ (REPUBLICAN) PAUL RODRIGUEZ (CONSERVATIVE) THOMAS P. DINAPOLI (WORKING FAMILIES)	0 769 425 270 26 36
Total Ballots  Less - Inapplicable Federal/Special Presidential Ballots  Total Applicable Ballots  THOMAS P. DINAPOLI (DEMOCRATIC)  PAUL RODRIGUEZ (REPUBLICAN)  PAUL RODRIGUEZ (CONSERVATIVE)  THOMAS P. DINAPOLI (WORKING FAMILIES)  UNATTRIBUTABLE WRITE-IN (WRITE-IN)	0 769 425 270 26 36 1

#### Statement and Return Report by ED/AD General Election - 11/08/2022 Queens County



State Comptroller (Citywide), vote for	or i	De Man
09/26		
PUBLIC COUNTER	237	
MANUALLY COUNTED EMERGENCY	0	
ABSENTEE / MILITARY	35	
FEDERAL	1	
AFFIDAVIT	5	
Total Ballots	278	
Less - Inapplicable Federal/Special Presidential Ballots	(1)	
Total Applicable Ballots	277	
THOMAS P. DINAPOLI (DEMOCRATIC)	160	
PAUL RODRIGUEZ (REPUBLICAN)	76	
PAUL RODRIGUEZ (CONSERVATIVE)	10	
THOMAS P. DINAPOLI (WORKING FAMILIES)	20	
Total Votes	266	
Unrecorded	11	
10/26		
PUBLIC COUNTER	724	
MANUALLY COUNTED EMERGENCY	0	
ABSENTEE / MILITARY	118	
FEDERAL	2	
AFFIDAVIT	15	
Total Ballots	859	
Less - Inapplicable Federal/Special Presidential Ballots	(2)	
Total Applicable Ballots	857	
THOMAS P. DINAPOLI (DEMOCRATIC)	678	
PAUL RODRIGUEZ (REPUBLICAN)	142	
PAUL RODRIGUEZ (CONSERVATIVE)	12	
THOMAS P. DINAPOLI (WORKING FAMILIES)	11	
Total Votes	843	
Unrecorded	14	
11/26		
PUBLIC COUNTER	378	
MANUALLY COUNTED EMERGENCY	0	
ABSENTEE / MILITARY	70	
FEDERAL	1	
AFFIDAVIT	<u>.</u> 11	
Total Ballots	460	
Less - Inapplicable Federal/Special Presidential Ballots	(1)	
Total Applicable Ballots	459	
	354	
THOMAS P. DINAPOLI (DEMOCRATIC) PAUL RODRIGUEZ (REPUBLICAN)		
PAUL RODRIGUEZ (REPUBLICAN) PAUL RODRIGUEZ (CONSERVATIVE)	<u>80</u> 	
THOMAS P. DINAPOLI (WORKING FAMILIES)	9	
	<u>9</u> 1	
UNCOUNTED WRITE-IN PER STATUTE (WRITE-IN)	·	
Total Votes Unrecorded	<b>452</b> 7	

#### Statement and Return Report by ED/AD General Election - 11/08/2022 Queens County



1	PP OF WAR
771	
0	
77	
1	
4	
853	
(1)	
852	
441	
333	
30	
38	
842	
10	
630	
0	
56	
3	
3	
692	
(3)	
689	
342	
276	
25	
29	
672	
17	
638	
0	
43	
4	
8	
693	
(4)	
689	
354	
269	
25	
29	
677	
	771 0 77 1 4 853 (1) 852 441 333 30 38 842 10 630 0 56 3 3 692 (3) 689 342 276 25 29 672 17  638 0 43 4 8 693 (4) 689 354 269 25 29

#### Statement and Return Report by ED/AD General Election - 11/08/2022 Queens County



# All Parties and Independent Bodies

State Somptioner (Sity Mass), vote 10	•	
15/26		
PUBLIC COUNTER	646	
MANUALLY COUNTED EMERGENCY	0	
ABSENTEE / MILITARY	44	
FEDERAL	0	
AFFIDAVIT	9	
Total Ballots	699	
Less - Inapplicable Federal/Special Presidential Ballots	0	
Total Applicable Ballots	699	
THOMAS P. DINAPOLI (DEMOCRATIC)	418	
PAUL RODRIGUEZ (REPUBLICAN)	224	
PAUL RODRIGUEZ (CONSERVATIVE)	19	
THOMAS P. DINAPOLI (WORKING FAMILIES)	22	
Total Votes	683	
Unrecorded	16	
6/26		
PUBLIC COUNTER	633	
MANUALLY COUNTED EMERGENCY	033	
ABSENTEE / MILITARY	63	
FEDERAL	00	
AFFIDAVIT	12	
Total Ballots  Less - Inapplicable Federal/Special Presidential Ballots	<b>708</b>	
	708	
Total Applicable Ballots		
THOMAS P. DINAPOLI (DEMOCRATIC)	355	
PAUL RODRIGUEZ (REPUBLICAN)	295	
PAUL RODRIGUEZ (CONSERVATIVE)	24	
THOMAS P. DINAPOLI (WORKING FAMILIES)	24	
Total Votes	698	
Unrecorded	10	
7/26		
PUBLIC COUNTER	757	
MANUALLY COUNTED EMERGENCY	0	
ABSENTEE / MILITARY	103	
FEDERAL	1	
AFFIDAVIT	4	
Total Ballots	865	
Less - Inapplicable Federal/Special Presidential Ballots	(1)	
Total Applicable Ballots	864	
THOMAS P. DINAPOLI (DEMOCRATIC)	469	
PAUL RODRIGUEZ (REPUBLICAN)	302	
PAUL RODRIGUEZ (CONSERVATIVE)	35	
THOMAS P. DINAPOLI (WORKING FAMILIES)	38	
JOSEPH FINN (WRITE-IN)	<u></u>	
Total Votes	845	
Unrecorded	19	

#### Statement and Return Report by ED/AD General Election - 11/08/2022 Queens County



## All Parties and Independent Bodies

State Comptroller (Citywide), vote i		To constant of the constant of
18/26		
PUBLIC COUNTER	412	
MANUALLY COUNTED EMERGENCY	0	
ABSENTEE / MILITARY	62	
FEDERAL	0	
AFFIDAVIT	8	
Total Ballots	482	
Less - Inapplicable Federal/Special Presidential Ballots	0	
Total Applicable Ballots	482	
THOMAS P. DINAPOLI (DEMOCRATIC)	245	
PAUL RODRIGUEZ (REPUBLICAN)	183	
PAUL RODRIGUEZ (CONSERVATIVE)	8	
THOMAS P. DINAPOLI (WORKING FAMILIES)	28	
Total Votes	464	
Unrecorded	18	
19/26	10	
	004	
PUBLIC COUNTER	261	
MANUALLY COUNTED EMERGENCY	0	
ABSENTEE / MILITARY	37	
FEDERAL	0	
AFFIDAVIT	3	
Total Ballots	301	
Less - Inapplicable Federal/Special Presidential Ballots	0	
Total Applicable Ballots	301	
THOMAS P. DINAPOLI (DEMOCRATIC)	136	
PAUL RODRIGUEZ (REPUBLICAN)	129	
PAUL RODRIGUEZ (CONSERVATIVE)	14	
THOMAS P. DINAPOLI (WORKING FAMILIES)	14	
Total Votes	293	
Unrecorded	8	
20/26		
PUBLIC COUNTER	754	
MANUALLY COUNTED EMERGENCY	0	
ABSENTEE / MILITARY	87	
FEDERAL	1	
AFFIDAVIT	7	
Total Ballots	849	
Less - Inapplicable Federal/Special Presidential Ballots	(1)	
Total Applicable Ballots	848	
THOMAS P. DINAPOLI (DEMOCRATIC)	433	
PAUL RODRIGUEZ (REPUBLICAN)	342	
PAUL RODRIGUEZ (CONSERVATIVE)	22	
THOMAS P. DINAPOLI (WORKING FAMILIES)	27	
Total Votes Unrecorded	824	

#### Statement and Return Report by ED/AD General Election - 11/08/2022 Queens County



## All Parties and Independent Bodies

021/26		
PUBLIC COUNTER	733	
MANUALLY COUNTED EMERGENCY	0	
ABSENTEE / MILITARY	87	
FEDERAL	5	
AFFIDAVIT	11	
Total Ballots	836	
Less - Inapplicable Federal/Special Presidential Ballots	(5)	
Total Applicable Ballots	831	
THOMAS P. DINAPOLI (DEMOCRATIC)	342	
PAUL RODRIGUEZ (REPUBLICAN)	409	
PAUL RODRIGUEZ (CONSERVATIVE)	38	
THOMAS P. DINAPOLI (WORKING FAMILIES)	28	
Total Votes	817	
Unrecorded	14	
22/26		
PUBLIC COUNTER	821	
MANUALLY COUNTED EMERGENCY	0	
ABSENTEE / MILITARY	72	
FEDERAL	1	
AFFIDAVIT	4	
Total Ballots		
Less - Inapplicable Federal/Special Presidential Ballots	(1)	
Total Applicable Ballots	897	
THOMAS P. DINAPOLI (DEMOCRATIC)	361	
PAUL RODRIGUEZ (REPUBLICAN)	439	
PAUL RODRIGUEZ (CONSERVATIVE)	38	
THOMAS P. DINAPOLI (WORKING FAMILIES)	38	
	876	
Total Votes		
Unrecorded	21	
23/26		
PUBLIC COUNTER	680	
MANUALLY COUNTED EMERGENCY	0	
ABSENTEE / MILITARY	59	
FEDERAL	4	
AFFIDAVIT	7	
Total Ballots	750	
Less - Inapplicable Federal/Special Presidential Ballots	(4)	
Total Applicable Ballots	746	
THOMAS P. DINAPOLI (DEMOCRATIC)	355	
PAUL RODRIGUEZ (REPUBLICAN)	294	
PAUL RODRIGUEZ (CONSERVATIVE)	41	
THOMAS P. DINAPOLI (WORKING FAMILIES)	42	
Total Votes	732	
Unrecorded	14	

#### Statement and Return Report by ED/AD General Election - 11/08/2022 Queens County



## All Parties and Independent Bodies

024/26		
PUBLIC COUNTER	787	
MANUALLY COUNTED EMERGENCY	0	
ABSENTEE / MILITARY	65	
FEDERAL	3	
AFFIDAVIT	10	
Total Ballots	865	
Less - Inapplicable Federal/Special Presidential Ballots	(3)	
Total Applicable Ballots	862	
THOMAS P. DINAPOLI (DEMOCRATIC)	420	
PAUL RODRIGUEZ (REPUBLICAN)	349	
PAUL RODRIGUEZ (CONSERVATIVE)	43	
THOMAS P. DINAPOLI (WORKING FAMILIES)	34	
Total Votes	846	
Unrecorded	16	
25/26		
PUBLIC COUNTER	496	
MANUALLY COUNTED EMERGENCY	0	
ABSENTEE / MILITARY	45	
FEDERAL	0	
AFFIDAVIT	2	
Total Ballots	543	
Less - Inapplicable Federal/Special Presidential Ballots	0	
Total Applicable Ballots	543	
THOMAS P. DINAPOLI (DEMOCRATIC)	268	
PAUL RODRIGUEZ (REPUBLICAN)	217	
PAUL RODRIGUEZ (CONSERVATIVE)	24	
THOMAS P. DINAPOLI (WORKING FAMILIES)	26	
Total Votes	535	
Unrecorded	8	
26/26	0	
PUBLIC COUNTER	578	
MANUALLY COUNTED EMERGENCY	0	
ABSENTEE / MILITARY	49	
FEDERAL	2	
AFFIDAVIT	9	
Total Ballots	638	
Less - Inapplicable Federal/Special Presidential Ballots	(2)	
Total Applicable Ballots	636	
THOMAS P. DINAPOLI (DEMOCRATIC)	284	
PAUL RODRIGUEZ (REPUBLICAN)	288	
·		
· · · · · · · · · · · · · · · · · · ·		
PAUL RODRIGUEZ (CONSERVATIVE) THOMAS P. DINAPOLI (WORKING FAMILIES)  Total Votes Unrecorded	29 24 <b>625</b> 11	

#### Statement and Return Report by ED/AD General Election - 11/08/2022 Queens County



## All Parties and Independent Bodies

Ciate Companier (Citywide), vote in	· ·	~4299935
027/26		
PUBLIC COUNTER	48	
MANUALLY COUNTED EMERGENCY	0	
ABSENTEE / MILITARY	4	
FEDERAL	1	
AFFIDAVIT	1	
Total Ballots	54	
Less - Inapplicable Federal/Special Presidential Ballots	(1)	
Total Applicable Ballots	53	
THOMAS P. DINAPOLI (DEMOCRATIC)	20	
PAUL RODRIGUEZ (REPUBLICAN)	26	
PAUL RODRIGUEZ (CONSERVATIVE)	3	
THOMAS P. DINAPOLI (WORKING FAMILIES)	2	
Total Votes		
Unrecorded	2	
8/26	۷	
	400	
PUBLIC COUNTER	492	
MANUALLY COUNTED EMERGENCY	0	
ABSENTEE / MILITARY	43	
FEDERAL	1	
AFFIDAVIT	2	
Total Ballots	538	
Less - Inapplicable Federal/Special Presidential Ballots	(1)	
Total Applicable Ballots	537	
THOMAS P. DINAPOLI (DEMOCRATIC)	227	
PAUL RODRIGUEZ (REPUBLICAN)	257	
PAUL RODRIGUEZ (CONSERVATIVE)	24	
THOMAS P. DINAPOLI (WORKING FAMILIES)	21	
Total Votes	529	
Unrecorded	8	
9/26		
PUBLIC COUNTER	345	
MANUALLY COUNTED EMERGENCY	0	
ABSENTEE / MILITARY	33	
FEDERAL	0	
AFFIDAVIT	3	
Total Ballots	381	
Less - Inapplicable Federal/Special Presidential Ballots	0	
Total Applicable Ballots	381	
THOMAS P. DINAPOLI (DEMOCRATIC)	 151	
PAUL RODRIGUEZ (REPUBLICAN)	186	
PAUL RODRIGUEZ (CONSERVATIVE)	18	
THOMAS P. DINAPOLI (WORKING FAMILIES)	12	
MARK WEPRIN (WRITE-IN)	12	
·	368	
Total Votes		
Unrecorded	13	

#### Statement and Return Report by ED/AD General Election - 11/08/2022 Queens County



State Comptroller (Citywide), vote to	/I I	The same of the sa
0/26		
PUBLIC COUNTER	12	
MANUALLY COUNTED EMERGENCY	0	
ABSENTEE / MILITARY	1	
FEDERAL	1	
AFFIDAVIT	0	
Total Ballots	14	
Less - Inapplicable Federal/Special Presidential Ballots	(1)	
Total Applicable Ballots	13	
THOMAS P. DINAPOLI (DEMOCRATIC)	4	
PAUL RODRIGUEZ (REPUBLICAN)	7	
PAUL RODRIGUEZ (CONSERVATIVE)	0	
THOMAS P. DINAPOLI (WORKING FAMILIES)	<del>_</del>	
Total Votes	12	
Unrecorded	<u></u> 1	
1/26	ı	
PUBLIC COUNTER	561	
MANUALLY COUNTED EMERGENCY	0	
ABSENTEE / MILITARY	83	
FEDERAL	5	
AFFIDAVIT	12	
	661	
Total Ballots  Less - Inapplicable Federal/Special Presidential Ballots	(5)	
	656	
Total Applicable Ballots		
THOMAS P. DINAPOLI (DEMOCRATIC)	337	
PAUL RODRIGUEZ (REPUBLICAN)	258	
PAUL RODRIGUEZ (CONSERVATIVE)	19	
THOMAS P. DINAPOLI (WORKING FAMILIES)	30	
Total Votes	644	
Unrecorded	12	
//26		
PUBLIC COUNTER	552	
MANUALLY COUNTED EMERGENCY	0	
ABSENTEE / MILITARY	47	
FEDERAL	0	
AFFIDAVIT	4	
Total Ballots	603	
Less - Inapplicable Federal/Special Presidential Ballots	0	
Total Applicable Ballots	603	
THOMAS P. DINAPOLI (DEMOCRATIC)	304	
PAUL RODRIGUEZ (REPUBLICAN)	225	
PAUL RODRIGUEZ (CONSERVATIVE)	17	
THOMAS P. DINAPOLI (WORKING FAMILIES)	42	
WILLIAM K. SCHMIDT (WRITE-IN)	1	
Total Votes	589	
Unrecorded	14	

#### Statement and Return Report by ED/AD General Election - 11/08/2022 Queens County



#### All Parties and Independent Bodies

26	
PUBLIC COUNTER	683
MANUALLY COUNTED EMERGENCY	2
ABSENTEE / MILITARY	51
FEDERAL	0
AFFIDAVIT	16
Total Ballots	752
Less - Inapplicable Federal/Special Presidential Ballots	0
Total Applicable Ballots	752
THOMAS P. DINAPOLI (DEMOCRATIC)	318
PAUL RODRIGUEZ (REPUBLICAN)	350
PAUL RODRIGUEZ (CONSERVATIVE)	31
THOMAS P. DINAPOLI (WORKING FAMILIES)	40
Total Votes	739
Unrecorded	13
26	
PUBLIC COUNTER	783
MANUALLY COUNTED EMERGENCY	3
ABSENTEE / MILITARY	53
FEDERAL	1
AFFIDAVIT	15
Total Ballots	855
Less - Inapplicable Federal/Special Presidential Ballots	(1)
Total Applicable Ballots	854
THOMAS P. DINAPOLI (DEMOCRATIC)	349
PAUL RODRIGUEZ (REPUBLICAN)	418
PAUL RODRIGUEZ (CONSERVATIVE)	29
THOMAS P. DINAPOLI (WORKING FAMILIES)	40
RICK SANCHEZ (WRITE-IN)	1
Total Votes	837
Unrecorded	17

Unrecorded

#### Statement and Return Report by ED/AD General Election - 11/08/2022 Queens County



## All Parties and Independent Bodies

State Comptroller (Citywide), vote f		GAP OF ME
035/26		
PUBLIC COUNTER	462	
MANUALLY COUNTED EMERGENCY	0	
ABSENTEE / MILITARY	43	
FEDERAL	4	
AFFIDAVIT	3	
Total Ballots	512	
Less - Inapplicable Federal/Special Presidential Ballots	(4)	
Total Applicable Ballots	508	
THOMAS P. DINAPOLI (DEMOCRATIC)	224	
PAUL RODRIGUEZ (REPUBLICAN)	223	
PAUL RODRIGUEZ (CONSERVATIVE)	23	
THOMAS P. DINAPOLI (WORKING FAMILIES)	27	
LUKE A SCOTCHIC (WRITE-IN)	1	
Total Votes	498	
Unrecorded	10	
36/26		
PUBLIC COUNTER	701	
MANUALLY COUNTED EMERGENCY	1	
ABSENTEE / MILITARY	44	
FEDERAL	2	
AFFIDAVIT	6	
Total Ballots	754	
Less - Inapplicable Federal/Special Presidential Ballots	(2)	
Total Applicable Ballots	752	
THOMAS P. DINAPOLI (DEMOCRATIC)	311	
PAUL RODRIGUEZ (REPUBLICAN)	342	
PAUL RODRIGUEZ (CONSERVATIVE)	51	
THOMAS P. DINAPOLI (WORKING FAMILIES)	29	
Total Votes	733	
Unrecorded	19	
37/26		
PUBLIC COUNTER	511	
MANUALLY COUNTED EMERGENCY	0	
ABSENTEE / MILITARY	39	
FEDERAL	2	
AFFIDAVIT	4	
Total Ballots	556	
Less - Inapplicable Federal/Special Presidential Ballots	(2)	
Total Applicable Ballots	554	
THOMAS P. DINAPOLI (DEMOCRATIC)	240	
PAUL RODRIGUEZ (REPUBLICAN)	266	
PAUL RODRIGUEZ (CONSERVATIVE)	19	
THOMAS P. DINAPOLI (WORKING FAMILIES)	8	
Total Votes	533	
	0.1	

21

#### Statement and Return Report by ED/AD General Election - 11/08/2022 Queens County



## All Parties and Independent Bodies

689	
1	
136	
4	
4	
834	
(4)	
830	
500	
20	
204	
451	
235	
181	
12	
12	
440	
11	
371	
2	
42	
1	
7	
423	
(1)	
422	
223	
13	
	1 136 4 4 834 (4) 830 500 261 18 28 807 23 391 1 52 1 7 452 (1) 451 235 181 12 12 440 11 371 2 423 (1) 422 223 166 9 11 409

#### Statement and Return Report by ED/AD General Election - 11/08/2022 Queens County



### All Parties and Independent Bodies

State Comptioner (Citywide), vote it		The same of the sa
1/26		
PUBLIC COUNTER	779	
MANUALLY COUNTED EMERGENCY	0	
ABSENTEE / MILITARY	153	
FEDERAL	2	
AFFIDAVIT	4	
Total Ballots	938	
Less - Inapplicable Federal/Special Presidential Ballots	(2)	
Total Applicable Ballots	936	
THOMAS P. DINAPOLI (DEMOCRATIC)	572	
PAUL RODRIGUEZ (REPUBLICAN)	290	
PAUL RODRIGUEZ (CONSERVATIVE)	21	
THOMAS P. DINAPOLI (WORKING FAMILIES)	24	
UNATTRIBUTABLE WRITE-IN (WRITE-IN)	1	
Total Votes	908	
Unrecorded	28	
2/26		
PUBLIC COUNTER	529	
MANUALLY COUNTED EMERGENCY	0	
ABSENTEE / MILITARY	68	
FEDERAL	1	
AFFIDAVIT	7	
Total Ballots	605	
Less - Inapplicable Federal/Special Presidential Ballots	(1)	
Total Applicable Ballots	604	
THOMAS P. DINAPOLI (DEMOCRATIC)	324	
PAUL RODRIGUEZ (REPUBLICAN)	229	
PAUL RODRIGUEZ (CONSERVATIVE)	23	
THOMAS P. DINAPOLI (WORKING FAMILIES)	14	
Total Votes	590	
Unrecorded	14	
3/26		
PUBLIC COUNTER	620	
MANUALLY COUNTED EMERGENCY	1	
ABSENTEE / MILITARY	103	
FEDERAL	6	
AFFIDAVIT	7	
Total Ballots	737	
Less - Inapplicable Federal/Special Presidential Ballots	(6)	
Total Applicable Ballots	731	
THOMAS P. DINAPOLI (DEMOCRATIC)	417	
PAUL RODRIGUEZ (REPUBLICAN)	258	
PAUL RODRIGUEZ (CONSERVATIVE)	12	
THOMAS P. DINAPOLI (WORKING FAMILIES)	32	
Total Votes	719	
Unrecorded	12	

#### Statement and Return Report by ED/AD General Election - 11/08/2022 Queens County



State Comptroller (Citywide), vote for	or 1	PP OF ME
044/26		
PUBLIC COUNTER	591	
MANUALLY COUNTED EMERGENCY	0	
ABSENTEE / MILITARY	110	
FEDERAL	2	
AFFIDAVIT	7	
Total Ballots	710	
Less - Inapplicable Federal/Special Presidential Ballots	(2)	
Total Applicable Ballots	708	
THOMAS P. DINAPOLI (DEMOCRATIC)	392	
PAUL RODRIGUEZ (REPUBLICAN)	256	
PAUL RODRIGUEZ (CONSERVATIVE)	24	
THOMAS P. DINAPOLI (WORKING FAMILIES)	14	
Total Votes	686	
Unrecorded	22	
5/26		
PUBLIC COUNTER	780	
MANUALLY COUNTED EMERGENCY	0	
ABSENTEE / MILITARY	107	
FEDERAL	1	
AFFIDAVIT	15	
Total Ballots	903	
Less - Inapplicable Federal/Special Presidential Ballots	(1)	
Total Applicable Ballots	902	
THOMAS P. DINAPOLI (DEMOCRATIC)	452	
PAUL RODRIGUEZ (REPUBLICAN)	374	
PAUL RODRIGUEZ (CONSERVATIVE)	29	
THOMAS P. DINAPOLI (WORKING FAMILIES)	28	
Total Votes	883	
Unrecorded	19	
6/26		
PUBLIC COUNTER	514	
MANUALLY COUNTED EMERGENCY	0	
ABSENTEE / MILITARY	74	
FEDERAL	1	
AFFIDAVIT	4	
Total Ballots	593	
Less - Inapplicable Federal/Special Presidential Ballots	(1)	
Total Applicable Ballots	592	
THOMAS P. DINAPOLI (DEMOCRATIC)	285	
PAUL RODRIGUEZ (REPUBLICAN)	266	
PAUL RODRIGUEZ (CONSERVATIVE)	18	
THOMAS P. DINAPOLI (WORKING FAMILIES)	5	
Total Votes	574	
Unrecorded	18	
C 222. 404	10	

#### Statement and Return Report by ED/AD General Election - 11/08/2022 Queens County



State Comptroller (Citywide), vote for	OI I	LA OL MA
7/26		
PUBLIC COUNTER	24	
MANUALLY COUNTED EMERGENCY	0	
ABSENTEE / MILITARY	2	
FEDERAL	0	
AFFIDAVIT	3	
Total Ballots	29	
Less - Inapplicable Federal/Special Presidential Ballots	0	
Total Applicable Ballots	29	
THOMAS P. DINAPOLI (DEMOCRATIC)	13	
PAUL RODRIGUEZ (REPUBLICAN)	10	
PAUL RODRIGUEZ (CONSERVATIVE)	0	
THOMAS P. DINAPOLI (WORKING FAMILIES)	3	
Total Votes	26	
Unrecorded	3	
3/26		
PUBLIC COUNTER	572	
MANUALLY COUNTED EMERGENCY	0	
ABSENTEE / MILITARY	45	
FEDERAL	2	
AFFIDAVIT	11	
Total Ballots	630	
Less - Inapplicable Federal/Special Presidential Ballots	(2)	
Total Applicable Ballots	628	
THOMAS P. DINAPOLI (DEMOCRATIC)	273	
PAUL RODRIGUEZ (REPUBLICAN)	285	
PAUL RODRIGUEZ (CONSERVATIVE)	32	
THOMAS P. DINAPOLI (WORKING FAMILIES)	26	
Total Votes	616	
Unrecorded	12	
/26	12	
PUBLIC COUNTER	481	
MANUALLY COUNTED EMERGENCY	0	
ABSENTEE / MILITARY	39	
FEDERAL	0	
AFFIDAVIT	9	
Total Ballots	529	
Less - Inapplicable Federal/Special Presidential Ballots	0	
Total Applicable Ballots	529	
THOMAS P. DINAPOLI (DEMOCRATIC)	207	
PAUL RODRIGUEZ (REPUBLICAN)	261	
PAUL RODRIGUEZ (CONSERVATIVE)	17	
THOMAS P. DINAPOLI (WORKING FAMILIES)	20	
UNATTRIBUTABLE WRITE-IN (WRITE-IN)	1	
Total Votes Unrecorded	<b>506</b> 23	

#### Statement and Return Report by ED/AD General Election - 11/08/2022 Queens County



#### All Parties and Independent Bodies

0/26	
PUBLIC COUNTER	804
MANUALLY COUNTED EMERGENCY	0
ABSENTEE / MILITARY	53
FEDERAL	1
AFFIDAVIT	5
Total Ballots	863
Less - Inapplicable Federal/Special Presidential Ballots	(1)
Total Applicable Ballots	862
THOMAS P. DINAPOLI (DEMOCRATIC)	275
PAUL RODRIGUEZ (REPUBLICAN)	495
PAUL RODRIGUEZ (CONSERVATIVE)	42
THOMAS P. DINAPOLI (WORKING FAMILIES)	33
Total Votes	845
Unrecorded	17
/26	
PUBLIC COUNTER	303
MANUALLY COUNTED EMERGENCY	0
ABSENTEE / MILITARY	35
FEDERAL	0
AFFIDAVIT	2
Total Ballots	340
Less - Inapplicable Federal/Special Presidential Ballots	0
Total Applicable Ballots	340
to	
THOMAS P. DINAPOLI (DEMOCRATIC)	139
	139 160
THOMAS P. DINAPOLI (DEMOCRATIC)	
THOMAS P. DINAPOLI (DEMOCRATIC) PAUL RODRIGUEZ (REPUBLICAN)	160
THOMAS P. DINAPOLI (DEMOCRATIC) PAUL RODRIGUEZ (REPUBLICAN) PAUL RODRIGUEZ (CONSERVATIVE)	160 15
THOMAS P. DINAPOLI (DEMOCRATIC)  PAUL RODRIGUEZ (REPUBLICAN)  PAUL RODRIGUEZ (CONSERVATIVE)  THOMAS P. DINAPOLI (WORKING FAMILIES)	160 15 14
THOMAS P. DINAPOLI (DEMOCRATIC)  PAUL RODRIGUEZ (REPUBLICAN)  PAUL RODRIGUEZ (CONSERVATIVE)  THOMAS P. DINAPOLI (WORKING FAMILIES)  ANDREW CUOMO (WRITE-IN)	160 15 14 1
THOMAS P. DINAPOLI (DEMOCRATIC)  PAUL RODRIGUEZ (REPUBLICAN)  PAUL RODRIGUEZ (CONSERVATIVE)  THOMAS P. DINAPOLI (WORKING FAMILIES)  ANDREW CUOMO (WRITE-IN)  JOHN ALEXANDER SAKELOS (WRITE-IN)	160 15 14 1

#### Statement and Return Report by ED/AD General Election - 11/08/2022 Queens County



## All Parties and Independent Bodies

32/26		
PUBLIC COUNTER	570	
MANUALLY COUNTED EMERGENCY	0	
ABSENTEE / MILITARY	34	
FEDERAL	0	
AFFIDAVIT	8	
Total Ballots	612	
Less - Inapplicable Federal/Special Presidential Ballots	0	
Total Applicable Ballots	612	
THOMAS P. DINAPOLI (DEMOCRATIC)	250	
PAUL RODRIGUEZ (REPUBLICAN)	294	
PAUL RODRIGUEZ (CONSERVATIVE)	33	
THOMAS P. DINAPOLI (WORKING FAMILIES)	24	
Total Votes	601	
Unrecorded	11	
33/26		
PUBLIC COUNTER	554	
MANUALLY COUNTED EMERGENCY	2	
ABSENTEE / MILITARY	49	
FEDERAL	0	
AFFIDAVIT	5	
	610	
Total Ballots Less - Inapplicable Federal/Special Presidential Ballots	0	
Total Applicable Ballots	610	
THOMAS P. DINAPOLI (DEMOCRATIC)	244	
PAUL RODRIGUEZ (REPUBLICAN)	300	
PAUL RODRIGUEZ (CONSERVATIVE)	21	
THOMAS P. DINAPOLI (WORKING FAMILIES)	23	
Total Votes	588	
Unrecorded	22	
34/26		
PUBLIC COUNTER	673	
MANUALLY COUNTED EMERGENCY	0	
ABSENTEE / MILITARY	51	
FEDERAL	0	
AFFIDAVIT	5	
Total Ballots	729	
Less - Inapplicable Federal/Special Presidential Ballots	0	
Total Applicable Ballots	729	
THOMAS P. DINAPOLI (DEMOCRATIC)	337	
PAUL RODRIGUEZ (REPUBLICAN)	314	
PAUL RODRIGUEZ (CONSERVATIVE)	28	
THOMAS P. DINAPOLI (WORKING FAMILIES)	33	
Total Votes	712	
Unrecorded	17	

#### Statement and Return Report by ED/AD General Election - 11/08/2022 Queens County



## All Parties and Independent Bodies

055/26		
PUBLIC COUNTER	717	
MANUALLY COUNTED EMERGENCY	0	
ABSENTEE / MILITARY	61	
FEDERAL	1	
AFFIDAVIT	2	
Total Ballots	781	
Less - Inapplicable Federal/Special Presidential Ballots	(1)	
Total Applicable Ballots	780_	
THOMAS P. DINAPOLI (DEMOCRATIC)	341	
PAUL RODRIGUEZ (REPUBLICAN)	359	
PAUL RODRIGUEZ (CONSERVATIVE)	30	
THOMAS P. DINAPOLI (WORKING FAMILIES)	30	
Total Votes	760	
Unrecorded	20	
56/26	-	
PUBLIC COUNTER	606	
MANUALLY COUNTED EMERGENCY	0	
ABSENTEE / MILITARY	49	
FEDERAL	1	
AFFIDAVIT	12	
Total Ballots	668	
Less - Inapplicable Federal/Special Presidential Ballots	(1)	
Total Applicable Ballots	667	
THOMAS P. DINAPOLI (DEMOCRATIC)	301	
PAUL RODRIGUEZ (REPUBLICAN)	287	
PAUL RODRIGUEZ (CONSERVATIVE)	31	
THOMAS P. DINAPOLI (WORKING FAMILIES)	34	
Total Votes	653	
Unrecorded	14	
57/26		
PUBLIC COUNTER	639	
MANUALLY COUNTED EMERGENCY	0	
ABSENTEE / MILITARY	35	
FEDERAL	3	
AFFIDAVIT	11	
Total Ballots	688	
Less - Inapplicable Federal/Special Presidential Ballots	(3)	
Total Applicable Ballots	685	
THOMAS P. DINAPOLI (DEMOCRATIC)	336	
PAUL RODRIGUEZ (REPUBLICAN)	291	
PAUL RODRIGUEZ (CONSERVATIVE)	24	
THOMAS P. DINAPOLI (WORKING FAMILIES)	26	
Total Votes	677	
Unrecorded	8	

#### Statement and Return Report by ED/AD General Election - 11/08/2022 Queens County



State Comptioner (Citywide), vote it		The same of the sa
8/26		
PUBLIC COUNTER	155	
MANUALLY COUNTED EMERGENCY	0	
ABSENTEE / MILITARY	11_	
FEDERAL	0	
AFFIDAVIT	2	
Total Ballots	168	
Less - Inapplicable Federal/Special Presidential Ballots	0	
Total Applicable Ballots	168	
THOMAS P. DINAPOLI (DEMOCRATIC)	78	
PAUL RODRIGUEZ (REPUBLICAN)	78	
PAUL RODRIGUEZ (CONSERVATIVE)	1	
THOMAS P. DINAPOLI (WORKING FAMILIES)	8	
Total Votes	165	
Unrecorded	3	
9/26		
PUBLIC COUNTER	630	
MANUALLY COUNTED EMERGENCY	0	
ABSENTEE / MILITARY	34	
FEDERAL	2	
AFFIDAVIT	2	
Total Ballots	668	
Less - Inapplicable Federal/Special Presidential Ballots	(2)	
Total Applicable Ballots	666	
THOMAS P. DINAPOLI (DEMOCRATIC)	310	
PAUL RODRIGUEZ (REPUBLICAN)	270	
PAUL RODRIGUEZ (CONSERVATIVE)	34	
THOMAS P. DINAPOLI (WORKING FAMILIES)	33	
Total Votes	647	
Unrecorded	19	
0/26		
PUBLIC COUNTER	420	
MANUALLY COUNTED EMERGENCY	0	
ABSENTEE / MILITARY	36	
FEDERAL	7	
AFFIDAVIT	2	
Total Ballots	465	
Less - Inapplicable Federal/Special Presidential Ballots	(7)	
Total Applicable Ballots	458	
THOMAS P. DINAPOLI (DEMOCRATIC)	207	
PAUL RODRIGUEZ (REPUBLICAN)	206	
PAUL RODRIGUEZ (CONSERVATIVE)	17	
THOMAS P. DINAPOLI (WORKING FAMILIES)	20	
NOAH DOBSON (WRITE-IN)	1	
Total Votes	451	
Unrecorded	7	

#### Statement and Return Report by ED/AD General Election - 11/08/2022 Queens County



State Comptroller (Citywide), vote to	/! !	The same of the sa
061/26		
PUBLIC COUNTER	531	
MANUALLY COUNTED EMERGENCY	0	
ABSENTEE / MILITARY	48	
FEDERAL	0	
AFFIDAVIT	7	
Total Ballots	586	
Less - Inapplicable Federal/Special Presidential Ballots	0	
Total Applicable Ballots	586	
THOMAS P. DINAPOLI (DEMOCRATIC)	264	
PAUL RODRIGUEZ (REPUBLICAN)	254	
PAUL RODRIGUEZ (CONSERVATIVE)	23	
THOMAS P. DINAPOLI (WORKING FAMILIES)	26	
OTTO DIX (WRITE-IN)	1	
Total Votes	568	
Unrecorded	18	
62/26		
PUBLIC COUNTER	536	
MANUALLY COUNTED EMERGENCY	0	
ABSENTEE / MILITARY	44	
FEDERAL	0	
AFFIDAVIT	1	
Total Ballots	581	
Less - Inapplicable Federal/Special Presidential Ballots	0	
Total Applicable Ballots	581	
THOMAS P. DINAPOLI (DEMOCRATIC)	261	
PAUL RODRIGUEZ (REPUBLICAN)	266	
PAUL RODRIGUEZ (CONSERVATIVE)	25	
THOMAS P. DINAPOLI (WORKING FAMILIES)	18	
Total Votes	570	
Unrecorded	11	
00/26		
PUBLIC COUNTER	0	
MANUALLY COUNTED EMERGENCY	0	
ABSENTEE / MILITARY	0	
FEDERAL	0	
AFFIDAVIT	0	
Total Ballots	0	
Less - Inapplicable Federal/Special Presidential Ballots	0	
Total Applicable Ballots	0	
THOMAS P. DINAPOLI (DEMOCRATIC)	0	
PAUL RODRIGUEZ (REPUBLICAN)	0	
PAUL RODRIGUEZ (CONSERVATIVE)	0	
THOMAS P. DINAPOLI (WORKING FAMILIES)	0	
Total Votes	0	
201/26 COMBINED into: 024/26		

#### Statement and Return Report by ED/AD General Election - 11/08/2022 Queens County





02/26 COMBINED into: 024/26
03/26 COMBINED into: 024/26
04/26 COMBINED into: 021/26
05/26 COMBINED into: 024/26
06/26 COMBINED into: 030/26
07/26 COMBINED into: 045/26
08/26 COMBINED into: 045/26

#### Statement and Return Report by ED/AD General Election - 11/08/2022 **Queens County**



## All Parties and Independent Bodies

State Comptroller (Citywide), vote to		The same of the sa
1/27		
PUBLIC COUNTER	139	
MANUALLY COUNTED EMERGENCY	0	
ABSENTEE / MILITARY	5	
FEDERAL	2	
AFFIDAVIT	4	
Total Ballots	150	
Less - Inapplicable Federal/Special Presidential Ballots	(2)	
Total Applicable Ballots	148	
THOMAS P. DINAPOLI (DEMOCRATIC)	93	
PAUL RODRIGUEZ (REPUBLICAN)	41	
PAUL RODRIGUEZ (CONSERVATIVE)	3	
THOMAS P. DINAPOLI (WORKING FAMILIES)	10	
Total Votes	147	
Unrecorded	1	
2/27	ı	
PUBLIC COUNTER	515	
MANUALLY COUNTED EMERGENCY	0	
ABSENTEE / MILITARY	42	
FEDERAL	42	
AFFIDAVIT	4	
	572	
Total Ballots Less - Inapplicable Federal/Special Presidential Ballots	(4)	
Total Applicable Ballots	( <del>-'</del> )	
THOMAS P. DINAPOLI (DEMOCRATIC)	386	
PAUL RODRIGUEZ (REPUBLICAN)	113	
PAUL RODRIGUEZ (CONSERVATIVE)	9	
THOMAS P. DINAPOLI (WORKING FAMILIES)	38	
Total Votes	546	
Unrecorded	22	
3/27		
PUBLIC COUNTER	716	
MANUALLY COUNTED EMERGENCY	1	
ABSENTEE / MILITARY	52	
FEDERAL	0	
AFFIDAVIT	12	
Total Ballots	781	
Less - Inapplicable Federal/Special Presidential Ballots	0	
Total Applicable Ballots	781	
THOMAS P. DINAPOLI (DEMOCRATIC)	492	
PAUL RODRIGUEZ (REPUBLICAN)	198	
PAUL RODRIGUEZ (CONSERVATIVE)	14	
THOMAS P. DINAPOLI (WORKING FAMILIES)	62	
UNATTRIBUTABLE WRITE-IN (WRITE-IN)	2	
Total Votes	768	
Unrecorded	13	

#### Statement and Return Report by ED/AD General Election - 11/08/2022 Queens County



State Comptroller (Citywide), vote to	OI 1	The same of the sa
4/27		
PUBLIC COUNTER	460	
MANUALLY COUNTED EMERGENCY	0	
ABSENTEE / MILITARY	68	
FEDERAL	2	
AFFIDAVIT	5	
Total Ballots	535	
Less - Inapplicable Federal/Special Presidential Ballots	(2)	
Total Applicable Ballots	533	
THOMAS P. DINAPOLI (DEMOCRATIC)	343	
PAUL RODRIGUEZ (REPUBLICAN)	130	
PAUL RODRIGUEZ (CONSERVATIVE)	5	
THOMAS P. DINAPOLI (WORKING FAMILIES)	42	
WILIAM K. SCHMIDT (WRITE-IN)	1	
Total Votes	521	
Unrecorded	12	
5/27		
PUBLIC COUNTER	293	
MANUALLY COUNTED EMERGENCY	0	
ABSENTEE / MILITARY	34	
FEDERAL	4	
AFFIDAVIT	<u></u>	
Total Ballots	332	
Less - Inapplicable Federal/Special Presidential Ballots	(4)	
Total Applicable Ballots	328	
THOMAS P. DINAPOLI (DEMOCRATIC)	239	
PAUL RODRIGUEZ (REPUBLICAN)	63	
PAUL RODRIGUEZ (CONSERVATIVE)	5	
THOMAS P. DINAPOLI (WORKING FAMILIES)	17	
Total Votes	324	
Unrecorded	4	
3/27	·	
PUBLIC COUNTER	430	
MANUALLY COUNTED EMERGENCY	0	
ABSENTEE / MILITARY	50	
FEDERAL	5	
AFFIDAVIT	8	
Total Ballots	493	
Less - Inapplicable Federal/Special Presidential Ballots	(5)	
Total Applicable Ballots	488	
THOMAS P. DINAPOLI (DEMOCRATIC)	301	
PAUL RODRIGUEZ (REPUBLICAN)	126	
PAUL RODRIGUEZ (CONSERVATIVE)	13	
THOMAS P. DINAPOLI (WORKING FAMILIES)	36	
Total Votes	476	
Unrecorded	12	

#### Statement and Return Report by ED/AD General Election - 11/08/2022 Queens County



or 1	PV OF WE
129	
0	
1	
4	
14	
148	
(4)	
144	
42	
86	
3	
9	
140	
4	
262	
0	
29	
1	
4	
296	
(1)	
295	
146	
124	
5	
13	
288	
7	
367	
0	
23	
1	
4	
395	
(1)	
394	
150	
213	
7	
15	
385	
9	
·	129 0 1 4 14 148 (4) 144 42 86 3 9 140 4 262 0 29 1 4 296 (1) 295 146 124 5 13 288 7 367 0 23 1 4 395 (1) 394 150 213 7 15

#### Statement and Return Report by ED/AD General Election - 11/08/2022 Queens County



State Comptroller (Citywide), vote		The same of the sa
10/27		
PUBLIC COUNTER	197	
MANUALLY COUNTED EMERGENCY	0	
ABSENTEE / MILITARY	6	
FEDERAL	1	
AFFIDAVIT	1	
Total Ballots	205	
Less - Inapplicable Federal/Special Presidential Ballots	(1)	
Total Applicable Ballots	204	
THOMAS P. DINAPOLI (DEMOCRATIC)	133	
PAUL RODRIGUEZ (REPUBLICAN)	44	
PAUL RODRIGUEZ (CONSERVATIVE)	8	
THOMAS P. DINAPOLI (WORKING FAMILIES)	8	
Total Votes	193	
Unrecorded	11	
11/27		
PUBLIC COUNTER	167	
MANUALLY COUNTED EMERGENCY	0	
ABSENTEE / MILITARY	11	
FEDERAL	0	
AFFIDAVIT	0	
Total Ballots	178	
Less - Inapplicable Federal/Special Presidential Ballots	0	
Total Applicable Ballots	178	
THOMAS P. DINAPOLI (DEMOCRATIC)	115	
PAUL RODRIGUEZ (REPUBLICAN)	47	
PAUL RODRIGUEZ (CONSERVATIVE)	2	
THOMAS P. DINAPOLI (WORKING FAMILIES)	3	
Total Votes	167	
Unrecorded	11	
2/27		
PUBLIC COUNTER	463	
MANUALLY COUNTED EMERGENCY	0	
ABSENTEE / MILITARY	58	
FEDERAL	0	
AFFIDAVIT	11	
Total Ballots	532	
Less - Inapplicable Federal/Special Presidential Ballots	0	
Total Applicable Ballots	532	
THOMAS P. DINAPOLI (DEMOCRATIC)	327	
PAUL RODRIGUEZ (REPUBLICAN)	154	
PAUL RODRIGUEZ (CONSERVATIVE)	14	
THOMAS P. DINAPOLI (WORKING FAMILIES)	15	
Total Votes	510	
Unrecorded	22	

#### Statement and Return Report by ED/AD General Election - 11/08/2022 Queens County



### All Parties and Independent Bodies

1	
303	
0	
59	
4	
16	
382	
(4)	
378	
196	
142	
10	
612	
432	
163	
13_	
33	
641	
18	
589	
0	
66	
3	
10	
668	
(3)	
665	
439	
3/	
	303 0 59 4 16 382 (4) 378 196 142 12 15 365 13 612 0 42 1 5 660 (1) 659 432 163 13 33 641 18

#### Statement and Return Report by ED/AD General Election - 11/08/2022 Queens County



State Comptioner (Citywide), vote i		Common of the Co
16/27		
PUBLIC COUNTER	305	
MANUALLY COUNTED EMERGENCY	0	
ABSENTEE / MILITARY	27	
FEDERAL	0	
AFFIDAVIT	4	
Total Ballots	336	
Less - Inapplicable Federal/Special Presidential Ballots	0	
Total Applicable Ballots	336	
THOMAS P. DINAPOLI (DEMOCRATIC)	234	
PAUL RODRIGUEZ (REPUBLICAN)	68	
PAUL RODRIGUEZ (CONSERVATIVE)	5	
THOMAS P. DINAPOLI (WORKING FAMILIES)	19	
Total Votes	326	
Unrecorded	10	
17/27		
PUBLIC COUNTER	374	
MANUALLY COUNTED EMERGENCY	0	
ABSENTEE / MILITARY	23	
FEDERAL	0	
AFFIDAVIT	3	
Total Ballots	400	
Less - Inapplicable Federal/Special Presidential Ballots	0	
Total Applicable Ballots	400	
THOMAS P. DINAPOLI (DEMOCRATIC)	254	
PAUL RODRIGUEZ (REPUBLICAN)	95	
PAUL RODRIGUEZ (CONSERVATIVE)	13	
THOMAS P. DINAPOLI (WORKING FAMILIES)	13	
Total Votes	375	
Unrecorded	25	
8/27		
PUBLIC COUNTER	219	
MANUALLY COUNTED EMERGENCY	0	
ABSENTEE / MILITARY	16	
FEDERAL	0	
AFFIDAVIT	5	
Total Ballots	240	
Less - Inapplicable Federal/Special Presidential Ballots	0	
Total Applicable Ballots	240	
THOMAS P. DINAPOLI (DEMOCRATIC)	164	
PAUL RODRIGUEZ (REPUBLICAN)	40	
PAUL RODRIGUEZ (CONSERVATIVE)	8	
THOMAS P. DINAPOLI (WORKING FAMILIES)	12	
Total Votes	224	
Unrecorded	16	

#### Statement and Return Report by ED/AD General Election - 11/08/2022 Queens County



## All Parties and Independent Bodies

140/07	·· ·	
19/27		
PUBLIC COUNTER	314	
MANUALLY COUNTED EMERGENCY	0	
ABSENTEE / MILITARY	28	
FEDERAL	0	
AFFIDAVIT	5	
Total Ballots	347	
Less - Inapplicable Federal/Special Presidential Ballots	0	
Total Applicable Ballots	347	
THOMAS P. DINAPOLI (DEMOCRATIC)	140	
PAUL RODRIGUEZ (REPUBLICAN)	169	
PAUL RODRIGUEZ (CONSERVATIVE)	10	
THOMAS P. DINAPOLI (WORKING FAMILIES)	16	
Total Votes	335	
Unrecorded	12	
20/27		
PUBLIC COUNTER	560	
MANUALLY COUNTED EMERGENCY	0	
ABSENTEE / MILITARY	62	
FEDERAL	7	
AFFIDAVIT	18	
Total Ballots	647	
Less - Inapplicable Federal/Special Presidential Ballots	(7)	
Total Applicable Ballots	640	
THOMAS P. DINAPOLI (DEMOCRATIC)	317	
PAUL RODRIGUEZ (REPUBLICAN)	253	
PAUL RODRIGUEZ (CONSERVATIVE)	15	
THOMAS P. DINAPOLI (WORKING FAMILIES)	35	
Total Votes	620	
Unrecorded	20	
-	20	
21/27	550	
PUBLIC COUNTER	550	
MANUALLY COUNTED EMERGENCY	0	
ABSENTEE / MILITARY	45	
FEDERAL	4	
AFFIDAVIT	6	
Total Ballots	(4)	
Less - Inapplicable Federal/Special Presidential Ballots	(4)	
Total Applicable Ballots	601	
THOMAS P. DINAPOLI (DEMOCRATIC)	270	
PAUL RODRIGUEZ (REPUBLICAN)	276	
PAUL RODRIGUEZ (CONSERVATIVE)	23	
THOMAS P. DINAPOLI (WORKING FAMILIES)	17	
Total Votes	586	
Unrecorded	15	

#### Statement and Return Report by ED/AD General Election - 11/08/2022 Queens County



State Comptroller (Citywide), vote to	• •	The same of the sa
2/27		
PUBLIC COUNTER	506	
MANUALLY COUNTED EMERGENCY	0	
ABSENTEE / MILITARY	78	
FEDERAL	6	
AFFIDAVIT	5	
Total Ballots	595	
Less - Inapplicable Federal/Special Presidential Ballots	(6)	
Total Applicable Ballots	589	
THOMAS P. DINAPOLI (DEMOCRATIC)	344	
PAUL RODRIGUEZ (REPUBLICAN)	172	
PAUL RODRIGUEZ (CONSERVATIVE)	23	
THOMAS P. DINAPOLI (WORKING FAMILIES)	35	
Total Votes	574	
Unrecorded	15	
3/27		
PUBLIC COUNTER	508	
MANUALLY COUNTED EMERGENCY	0	
ABSENTEE / MILITARY	30	
FEDERAL	2	
AFFIDAVIT	7	
Total Ballots	547	
Less - Inapplicable Federal/Special Presidential Ballots	(2)	
Total Applicable Ballots	545	
THOMAS P. DINAPOLI (DEMOCRATIC)	241	
PAUL RODRIGUEZ (REPUBLICAN)	258	
PAUL RODRIGUEZ (CONSERVATIVE)	16	
THOMAS P. DINAPOLI (WORKING FAMILIES)	19	
Total Votes	534	
Unrecorded	11	
4/27	·	
PUBLIC COUNTER	426	
MANUALLY COUNTED EMERGENCY	0	
ABSENTEE / MILITARY	44	
FEDERAL	4	
AFFIDAVIT	2	
Total Ballots	476	
Less - Inapplicable Federal/Special Presidential Ballots	(4)	
Total Applicable Ballots	472	
THOMAS P. DINAPOLI (DEMOCRATIC)	233	
PAUL RODRIGUEZ (REPUBLICAN)	197	
PAUL RODRIGUEZ (CONSERVATIVE)	7	
THOMAS P. DINAPOLI (WORKING FAMILIES)	19	
BASYA WISCHNITZER (WRITE-IN)	1	
Total Votes	457	
Unrecorded	15	

#### Statement and Return Report by ED/AD General Election - 11/08/2022 Queens County



## All Parties and Independent Bodies

25/27		
PUBLIC COUNTER	669	
MANUALLY COUNTED EMERGENCY	1	
ABSENTEE / MILITARY	46	
FEDERAL	11	
AFFIDAVIT	3	
Total Ballots	730	
Less - Inapplicable Federal/Special Presidential Ballots	(11)	
Total Applicable Ballots	719	
THOMAS P. DINAPOLI (DEMOCRATIC)	362	
PAUL RODRIGUEZ (REPUBLICAN)	283	
PAUL RODRIGUEZ (CONSERVATIVE)	23	
THOMAS P. DINAPOLI (WORKING FAMILIES)	29	
Total Votes	697	
Unrecorded	22	
26/27		
PUBLIC COUNTER	108	
MANUALLY COUNTED EMERGENCY	0	
ABSENTEE / MILITARY	10	
FEDERAL	0	
AFFIDAVIT	2	
Total Ballots	120	
Less - Inapplicable Federal/Special Presidential Ballots	0	
Total Applicable Ballots	120	
THOMAS P. DINAPOLI (DEMOCRATIC)	86	
PAUL RODRIGUEZ (CONCERNATIVE)	21	
PAUL RODRIGUEZ (CONSERVATIVE)	1	
THOMAS P. DINAPOLI (WORKING FAMILIES)	10	
Total Votes	118	
Unrecorded	2	
27/27		
PUBLIC COUNTER	807	
MANUALLY COUNTED EMERGENCY	0	
ABSENTEE / MILITARY	60	
FEDERAL	8	
AFFIDAVIT	6	
Total Ballots	881	
Less - Inapplicable Federal/Special Presidential Ballots	(8)	
Total Applicable Ballots	873	
THOMAS P. DINAPOLI (DEMOCRATIC)	427	
PAUL RODRIGUEZ (REPUBLICAN)	383	
PAUL RODRIGUEZ (CONSERVATIVE)	9	
THOMAS P. DINAPOLI (WORKING FAMILIES)	34	
Total Votes	853	
Unrecorded	20	

#### Statement and Return Report by ED/AD General Election - 11/08/2022 Queens County



#### All Parties and Independent Bodies

State Comptroller (Citywide), vote ic	ו וע	COLOR CONTRACTOR OF THE PARTY O
28/27		
PUBLIC COUNTER	548	
MANUALLY COUNTED EMERGENCY	0	
ABSENTEE / MILITARY	37	
FEDERAL	3	
AFFIDAVIT	10	
Total Ballots	598	
Less - Inapplicable Federal/Special Presidential Ballots	(3)	
Total Applicable Ballots	595	
THOMAS P. DINAPOLI (DEMOCRATIC)	334	
PAUL RODRIGUEZ (REPUBLICAN)	213	
PAUL RODRIGUEZ (CONSERVATIVE)	18	
THOMAS P. DINAPOLI (WORKING FAMILIES)	17	
UNATTRIBUTABLE WRITE-IN (WRITE-IN)	1	
Total Votes	583	
Unrecorded	12	
9/27		
PUBLIC COUNTER	596	
MANUALLY COUNTED EMERGENCY	0	
ABSENTEE / MILITARY	31	
FEDERAL	2	
AFFIDAVIT	11	
Total Ballots	640	
Less - Inapplicable Federal/Special Presidential Ballots	(2)	
Total Applicable Ballots	638	
THOMAS P. DINAPOLI (DEMOCRATIC)	354	
PAUL RODRIGUEZ (REPUBLICAN)	211	
PAUL RODRIGUEZ (CONSERVATIVE)	17	
THOMAS P. DINAPOLI (WORKING FAMILIES)	34	
SANDY ENGLISH (WRITE-IN)	1	
THOMAS P. DINAPOLI (WRITE-IN)	1	
Total Votes	618	
Unrecorded	20	

#### Statement and Return Report by ED/AD General Election - 11/08/2022 Queens County



State Comptroller (Citywide), vote for	r 1	A OE WE
30/27		
PUBLIC COUNTER	321	
MANUALLY COUNTED EMERGENCY	0	
ABSENTEE / MILITARY	36	
FEDERAL	0	
AFFIDAVIT	8	
Total Ballots	365	
Less - Inapplicable Federal/Special Presidential Ballots	0	
Total Applicable Ballots	365	
THOMAS P. DINAPOLI (DEMOCRATIC)	203	
PAUL RODRIGUEZ (REPUBLICAN)	137	
PAUL RODRIGUEZ (CONSERVATIVE)	9	
THOMAS P. DINAPOLI (WORKING FAMILIES)	11	
UNATTRIBUTABLE WRITE-IN (WRITE-IN)	1	
Total Votes	361	
Unrecorded	4	
1/27		
PUBLIC COUNTER	0	
MANUALLY COUNTED EMERGENCY	0	
ABSENTEE / MILITARY	0	
FEDERAL	0	
AFFIDAVIT	0	
Total Ballots	0	
Less - Inapplicable Federal/Special Presidential Ballots	0	
Total Applicable Ballots	0_	
THOMAS P. DINAPOLI (DEMOCRATIC)	0	
PAUL RODRIGUEZ (REPUBLICAN)	0	
PAUL RODRIGUEZ (CONSERVATIVE)	0	
THOMAS P. DINAPOLI (WORKING FAMILIES)	0	
Total Votes	0	
2/27		
PUBLIC COUNTER	438	
MANUALLY COUNTED EMERGENCY	0	
ABSENTEE / MILITARY	43	
FEDERAL	0	
AFFIDAVIT	4	
Total Ballots	485	
Less - Inapplicable Federal/Special Presidential Ballots	0	
Total Applicable Ballots	485	
THOMAS P. DINAPOLI (DEMOCRATIC)	217	
PAUL RODRIGUEZ (REPUBLICAN)	225	
PAUL RODRIGUEZ (CONSERVATIVE)	17	
THOMAS P. DINAPOLI (WORKING FAMILIES)	16	
	10	
Total Votes	475	

#### Statement and Return Report by ED/AD General Election - 11/08/2022 Queens County



### All Parties and Independent Bodies

2/07		
3/27	100	
PUBLIC COUNTER	433	
MANUALLY COUNTED EMERGENCY	0	
ABSENTEE / MILITARY	30	
FEDERAL	2	
AFFIDAVIT	7	
Total Ballots	472	
Less - Inapplicable Federal/Special Presidential Ballots	(2)	
Total Applicable Ballots	470	
THOMAS P. DINAPOLI (DEMOCRATIC)	201	
PAUL RODRIGUEZ (REPUBLICAN)	227	
PAUL RODRIGUEZ (CONSERVATIVE)	10	
THOMAS P. DINAPOLI (WORKING FAMILIES)	16	
WILLIAM K. SCHMIDT (WRITE-IN)	1	
Total Votes	455	
Unrecorded	15	
W27		
PUBLIC COUNTER	392	
MANUALLY COUNTED EMERGENCY	0	
ABSENTEE / MILITARY	34	
FEDERAL	2	
AFFIDAVIT	2	
Total Ballots	430	
Less - Inapplicable Federal/Special Presidential Ballots	(2)	
Total Applicable Ballots	428	
THOMAS P. DINAPOLI (DEMOCRATIC)	188	
PAUL RODRIGUEZ (REPUBLICAN)	181	
PAUL RODRIGUEZ (CONSERVATIVE)	20	
THOMAS P. DINAPOLI (WORKING FAMILIES)	19	
Total Votes	408	
	20	
Unrecorded //27	20	
	200	
PUBLIC COUNTER	399	
MANUALLY COUNTED EMERGENCY	0	
ABSENTEE / MILITARY	32	
FEDERAL ASSISTANCE.	2	
AFFIDAVIT	1	
Total Ballots	434	
Less - Inapplicable Federal/Special Presidential Ballots	(2)	
Total Applicable Ballots	432	
THOMAS P. DINAPOLI (DEMOCRATIC)	186	
PAUL RODRIGUEZ (REPUBLICAN)	184	
PAUL RODRIGUEZ (CONSERVATIVE)	25	
THOMAS P. DINAPOLI (WORKING FAMILIES)	23	
Total Votes	418	
Unrecorded	14	

#### Statement and Return Report by ED/AD General Election - 11/08/2022 Queens County



## All Parties and Independent Bodies

State Comptroller (Citywide), vote fo	UI I	A Old March
36/27		
PUBLIC COUNTER	479	
MANUALLY COUNTED EMERGENCY	0	
ABSENTEE / MILITARY	26	
FEDERAL	0	
AFFIDAVIT	7	
Total Ballots	512	
Less - Inapplicable Federal/Special Presidential Ballots	0	
Total Applicable Ballots	512	
THOMAS P. DINAPOLI (DEMOCRATIC)	193	
PAUL RODRIGUEZ (REPUBLICAN)	265	
PAUL RODRIGUEZ (CONSERVATIVE)	24	
THOMAS P. DINAPOLI (WORKING FAMILIES)	21	
Total Votes	503	
Unrecorded	9	
7/27	<u> </u>	
PUBLIC COUNTER	449	
MANUALLY COUNTED EMERGENCY	0	
ABSENTEE / MILITARY	35	
FEDERAL	1	
AFFIDAVIT	9	
	494	
Total Ballots Less - Inapplicable Federal/Special Presidential Ballots	(1)	
Total Applicable Ballots	493	
THOMAS P. DINAPOLI (DEMOCRATIC)	196	
PAUL RODRIGUEZ (REPUBLICAN)	243	
PAUL RODRIGUEZ (CONSERVATIVE)	15	
THOMAS P. DINAPOLI (WORKING FAMILIES)	25	
UNATTRIBUTABLE WRITE-IN (WRITE-IN)	1	
Total Votes	480	
Unrecorded	13	
8/27		
PUBLIC COUNTER	439	
MANUALLY COUNTED EMERGENCY	0	
ABSENTEE / MILITARY	22	
FEDERAL	0	
AFFIDAVIT	12	
Total Ballots	473	
Less - Inapplicable Federal/Special Presidential Ballots	0	
Total Applicable Ballots	473	
THOMAS P. DINAPOLI (DEMOCRATIC)	166	
PAUL RODRIGUEZ (REPUBLICAN)	246	
PAUL RODRIGUEZ (CONSERVATIVE)	19	
THOMAS P. DINAPOLI (WORKING FAMILIES)	21	
Total Votes	452	
Unrecorded	21	

#### Statement and Return Report by ED/AD General Election - 11/08/2022 **Queens County**



## All Parties and Independent Bodies

State Comptroller (Citywide), vote f		The same of the sa
9/27		
PUBLIC COUNTER	586	
MANUALLY COUNTED EMERGENCY	0	
ABSENTEE / MILITARY	28	
FEDERAL	2	
AFFIDAVIT	8	
Total Ballots	624	
Less - Inapplicable Federal/Special Presidential Ballots	(2)	
Total Applicable Ballots	622	
THOMAS P. DINAPOLI (DEMOCRATIC)	152	
PAUL RODRIGUEZ (REPUBLICAN)	418	
PAUL RODRIGUEZ (CONSERVATIVE)	19	
THOMAS P. DINAPOLI (WORKING FAMILIES)	11	
UNATTRIBUTABLE WRITE-IN (WRITE-IN)	1	
Total Votes	601	
Unrecorded	21	
0/27		
PUBLIC COUNTER	491	
MANUALLY COUNTED EMERGENCY	0	
ABSENTEE / MILITARY	26	
FEDERAL	0	
AFFIDAVIT	8	
Total Ballots	525	
Less - Inapplicable Federal/Special Presidential Ballots	0	
Total Applicable Ballots	525	
THOMAS P. DINAPOLI (DEMOCRATIC)	252	
PAUL RODRIGUEZ (REPUBLICAN)	201	
PAUL RODRIGUEZ (CONSERVATIVE)	14	
THOMAS P. DINAPOLI (WORKING FAMILIES)	27	
Total Votes	494	
Unrecorded	31	
127		
PUBLIC COUNTER	253	
MANUALLY COUNTED EMERGENCY	0	
ABSENTEE / MILITARY	18	
FEDERAL	0	
AFFIDAVIT	2	
Total Ballots	273	
Less - Inapplicable Federal/Special Presidential Ballots	0	
Total Applicable Ballots	273	
THOMAS P. DINAPOLI (DEMOCRATIC)	80	
PAUL RODRIGUEZ (REPUBLICAN)	171	
PAUL RODRIGUEZ (REPUBLICAN) PAUL RODRIGUEZ (CONSERVATIVE)	13	
THOMAS P. DINAPOLI (WORKING FAMILIES)	4	
·		
Total Votes Unrecorded	<b>268</b> 5	

Total Votes
Unrecorded

#### Statement and Return Report by ED/AD General Election - 11/08/2022 Queens County



12/1/2022	2:25:58PM	All Parties and Independent Bodies		
		State Comptroller (Citywide), vote for 1		P OF WE
042/27				
	PUBLIC COUNTER		863	_
	MANUALLY COUNTED EMERGE	ENCY	0	
	ABSENTEE / MILITARY		49	
	FEDERAL		4	
	AFFIDAVIT		6	
	Total Ballots		922	
	Less - Inapplicable Federal/Speci	al Presidential Ballots	(4)	
	Total Applicable Ballots		918	
	THOMAS P. DINAPOLI (DEMOC	RATIC)	200	
	PAUL RODRIGUEZ (REPUBLICA	AN)	626	
	PAUL RODRIGUEZ (CONSERVA	TIVE)	54	
	THOMAS P. DINAPOLI (WORKIN	NG FAMILIES)	17	
	Total Votes		897	
	Unrecorded		21	
043/27				
	PUBLIC COUNTER		681	
	MANUALLY COUNTED EMERGE	ENCY	0	
	ABSENTEE / MILITARY		48	
	FEDERAL		3	
	AFFIDAVIT		10	
	Total Ballots		742	
	Less - Inapplicable Federal/Speci	al Presidential Ballots	(3)	
	Total Applicable Ballots		739	
	THOMAS P. DINAPOLI (DEMOC	RATIC)	255	
	PAUL RODRIGUEZ (REPUBLICA	·	397	
	PAUL RODRIGUEZ (CONSERVA		50	
	THOMAS P. DINAPOLI (WORKIN		22	
	ALEJANDRO MESA (WRITE-IN)	1017111112120)	<u></u>	
	Total Votes		725	
	Unrecorded		14	
044/27				
044/27	PUBLIC COUNTER		637	
	MANUALLY COUNTED EMERGE	TNOV	037	
	ABSENTEE / MILITARY	ENC 1	45	
	FEDERAL		0	
	AFFIDAVIT		6	
	Total Ballots Less - Inapplicable Federal/Speci	al Presidential Pallete	<b>688</b>	
		ai Presidentiai Ballots		
	Total Applicable Ballots		688	
	THOMAS P. DINAPOLI (DEMOC	•	177	
	PAUL RODRIGUEZ (REPUBLICA		459	
	PAUL RODRIGUEZ (CONSERVA	·	20	
	THOMAS P. DINAPOLI (WORKIN	NG FAMILIES)	13	

669

19

#### Statement and Return Report by ED/AD General Election - 11/08/2022 **Queens County**



# All Parties and Independent Bodies

State Comptroller (Citywide), vote it		
5/27		
PUBLIC COUNTER	663	
MANUALLY COUNTED EMERGENCY	0	
ABSENTEE / MILITARY	45	
FEDERAL	1	
AFFIDAVIT	7	
Total Ballots	716	
Less - Inapplicable Federal/Special Presidential Ballots	(1)	
Total Applicable Ballots	715	
THOMAS P. DINAPOLI (DEMOCRATIC)	171	
PAUL RODRIGUEZ (REPUBLICAN)	477	
PAUL RODRIGUEZ (CONSERVATIVE)	35	
THOMAS P. DINAPOLI (WORKING FAMILIES)	14	
Total Votes	697	
Unrecorded	18	
6/27	<del>.</del>	
PUBLIC COUNTER	165	
MANUALLY COUNTED EMERGENCY	0	
ABSENTEE / MILITARY	11	
FEDERAL	3	
AFFIDAVIT	2	
Total Ballots	181	
Less - Inapplicable Federal/Special Presidential Ballots	(3)	
Total Applicable Ballots	178	
THOMAS P. DINAPOLI (DEMOCRATIC)	32	
PAUL RODRIGUEZ (REPUBLICAN)	137	
PAUL RODRIGUEZ (CONSERVATIVE)	4	
THOMAS P. DINAPOLI (WORKING FAMILIES)	3	
UNATTRIBUTABLE WRITE-IN (WRITE-IN)	<u></u>	
Total Votes	177	
Unrecorded	1	
7/27	ı	
PUBLIC COUNTER	189	
MANUALLY COUNTED EMERGENCY	0	
ABSENTEE / MILITARY	22	
FEDERAL	0	
AFFIDAVIT	1	
	212	
Total Ballots Less - Inapplicable Federal/Special Presidential Ballots	0	
Total Applicable Ballots	212	
THOMAS P. DINAPOLI (DEMOCRATIC)	127	
PAUL RODRIGUEZ (REPUBLICAN)	66	
PAUL RODRIGUEZ (CONSERVATIVE)	1	
THOMAS P. DINAPOLI (WORKING FAMILIES)	9	
Total Votes Unrecorded	203	

#### Statement and Return Report by ED/AD General Election - 11/08/2022 Queens County



18/27		Townson of the control of the contro
	612	
PUBLIC COUNTER  MANUALLY COUNTED EMERGENCY	613	
ABSENTEE / MILITARY		
FEDERAL	<u>1</u> 5	
AFFIDAVIT		
Total Ballots Less - Inapplicable Federal/Special Presidential Ballots	<b>643</b> (1)	
	642	
Total Applicable Ballots		
THOMAS P. DINAPOLI (DEMOCRATIC)	234	
PAUL RODRIGUEZ (REPUBLICAN)	343	
PAUL RODRIGUEZ (CONSERVATIVE)	25	
THOMAS P. DINAPOLI (WORKING FAMILIES)	25	
Total Votes	627	
Unrecorded	15	
9/27		
PUBLIC COUNTER	609	
MANUALLY COUNTED EMERGENCY	0	
ABSENTEE / MILITARY	51	
FEDERAL	3	
AFFIDAVIT	7	
Total Ballots	670	
Less - Inapplicable Federal/Special Presidential Ballots	(3)	
Total Applicable Ballots	667	
THOMAS P. DINAPOLI (DEMOCRATIC)	264	
PAUL RODRIGUEZ (REPUBLICAN)	329	
PAUL RODRIGUEZ (CONSERVATIVE)	29	
THOMAS P. DINAPOLI (WORKING FAMILIES)	23	
Total Votes	645	
Unrecorded	22	
0/27	<del></del>	
PUBLIC COUNTER	503	
MANUALLY COUNTED EMERGENCY	0	
ABSENTEE / MILITARY	27	
FEDERAL	0	
AFFIDAVIT	7	
Total Ballots	537	
Less - Inapplicable Federal/Special Presidential Ballots	0	
Total Applicable Ballots	537	
THOMAS P. DINAPOLI (DEMOCRATIC)	176	
PAUL RODRIGUEZ (REPUBLICAN)	316	
PAUL RODRIGUEZ (CONSERVATIVE)	15	
THOMAS P. DINAPOLI (WORKING FAMILIES)	22	
NESTOR CORTEZ (WRITE-IN)	1	
Total Votes	530	
Unrecorded	7	

#### Statement and Return Report by ED/AD General Election - 11/08/2022 **Queens County**



# All Parties and Independent Bodies

1 ( 7 )		
51/27		
PUBLIC COUNTER	531	
MANUALLY COUNTED EMERGENCY	0	
ABSENTEE / MILITARY	55	
FEDERAL	2	
AFFIDAVIT	9	
Total Ballots	597	
Less - Inapplicable Federal/Special Presidential Ballots	(2)	
Total Applicable Ballots	595	
THOMAS P. DINAPOLI (DEMOCRATIC)	278	
PAUL RODRIGUEZ (REPUBLICAN)	276	
PAUL RODRIGUEZ (CONSERVATIVE)	23	
THOMAS P. DINAPOLI (WORKING FAMILIES)	8	
Total Votes	585	
Unrecorded	10	
52/27	10	
	224	
PUBLIC COUNTER	391	
MANUALLY COUNTED EMERGENCY	0	
ABSENTEE / MILITARY	29	
FEDERAL	0	
AFFIDAVIT	4	
Total Ballots	424	
Less - Inapplicable Federal/Special Presidential Ballots	0	
Total Applicable Ballots	424	
THOMAS P. DINAPOLI (DEMOCRATIC)	142	
PAUL RODRIGUEZ (REPUBLICAN)	241	
PAUL RODRIGUEZ (CONSERVATIVE)	11	
THOMAS P. DINAPOLI (WORKING FAMILIES)	14	
Total Votes	408	
Unrecorded	16	
00/27		
PUBLIC COUNTER	0	
MANUALLY COUNTED EMERGENCY	0	
ABSENTEE / MILITARY	0	
FEDERAL	0	
AFFIDAVIT	0	
Total Ballots	0	
Less - Inapplicable Federal/Special Presidential Ballots	0	
Total Applicable Ballots	0	
THOMAS P. DINAPOLI (DEMOCRATIC)	0	
PAUL RODRIGUEZ (REPUBLICAN)	0	
PAUL RODRIGUEZ (CONSERVATIVE)	0	
THOMAS P. DINAPOLI (WORKING FAMILIES)	0	
	0	
Total Votes 01/27 COMBINED into: 200/27	<u>U</u>	

## Statement and Return Report by ED/AD General Election - 11/08/2022 Queens County



## All Parties and Independent Bodies

State Comptroller (Citywide), Vote for	- Comments
202/27 COMBINED into: 003/27	
203/27 COMBINED into: 002/27	
204/27 COMBINED into: 006/27	
205/27	
PUBLIC COUNTER	0
MANUALLY COUNTED EMERGENCY	0
ABSENTEE / MILITARY	0
FEDERAL	0
AFFIDAVIT	0
Total Ballots	0
Less - Inapplicable Federal/Special Presidential Ballots	0
Total Applicable Ballots	0
THOMAS P. DINAPOLI (DEMOCRATIC)	0
PAUL RODRIGUEZ (REPUBLICAN)	0
PAUL RODRIGUEZ (CONSERVATIVE)	0
THOMAS P. DINAPOLI (WORKING FAMILIES)	0
Total Votes	0
206/27 COMBINED into: 006/27	
207/27 COMBINED into: 205/27	
208/27 COMBINED into: 019/27	
209/27 COMBINED into: 002/27	
210/27 COMBINED into: 031/27	
211/27 COMBINED into: 205/27	
212/27	
PUBLIC COUNTER	0
MANUALLY COUNTED EMERGENCY	0
ABSENTEE / MILITARY	0
FEDERAL	0
AFFIDAVIT	0
Total Ballots	0
Less - Inapplicable Federal/Special Presidential Ballots	0
Total Applicable Ballots	0
THOMAS P. DINAPOLI (DEMOCRATIC)	0
PAUL RODRIGUEZ (REPUBLICAN)	0
PAUL RODRIGUEZ (CONSERVATIVE)	0
THOMAS P. DINAPOLI (WORKING FAMILIES)	0
Total Votes	0
213/27 COMBINED into: 212/27	

#### Statement and Return Report by ED/AD General Election - 11/08/2022 **Queens County**



# All Parties and Independent Bodies

214/27		
PUBLIC COUNTER	0	
MANUALLY COUNTED EMERGENCY	0	
ABSENTEE / MILITARY	0	
FEDERAL	0	
AFFIDAVIT	0	
Total Ballots	<u> </u>	
Less - Inapplicable Federal/Special Presidential Ballots	0	
Total Applicable Ballots	<u> </u>	
THOMAS P. DINAPOLI (DEMOCRATIC)	0	
PAUL RODRIGUEZ (REPUBLICAN)	0	
PAUL RODRIGUEZ (CONSERVATIVE)	0	
THOMAS P. DINAPOLI (WORKING FAMILIES)	0	
Total Votes	0	
15/27 COMBINED into: 032/27		
116/27		
PUBLIC COUNTER	0	
MANUALLY COUNTED EMERGENCY	0	
ABSENTEE / MILITARY	0	
FEDERAL	0	
AFFIDAVIT	0	
Total Ballots	<u> </u>	
Less - Inapplicable Federal/Special Presidential Ballots	0	
Total Applicable Ballots	<u> </u>	
THOMAS P. DINAPOLI (DEMOCRATIC)	0	
PAUL RODRIGUEZ (REPUBLICAN)	0	
PAUL RODRIGUEZ (CONSERVATIVE)	0	
THOMAS P. DINAPOLI (WORKING FAMILIES)	0	
Total Votes	0	
17/27		
PUBLIC COUNTER	0	
MANUALLY COUNTED EMERGENCY	0 0	
ABSENTEE / MILITARY	0	
FEDERAL AFFIDAVIT	0 0	
Total Ballots Less - Inapplicable Federal/Special Presidential Ballots	<b>0</b>	
	<u>0</u>	
Total Applicable Ballots		
THOMAS P. DINAPOLI (DEMOCRATIC)	0	
PAUL RODRIGUEZ (REPUBLICAN)	0	
PAUL RODRIGUEZ (CONSERVATIVE)	0	
THOMAS P. DINAPOLI (WORKING FAMILIES)	0	
Total Votes	<u> </u>	
18/27 COMBINED into: 217/27		
19/27 COMBINED into: 217/27		

## Statement and Return Report by ED/AD General Election - 11/08/2022 Queens County



## All Parties and Independent Bodies

State Comptioner (Citywide), vote for	The state of the s
220/27	
PUBLIC COUNTER	0
MANUALLY COUNTED EMERGENCY	0
ABSENTEE / MILITARY	0
FEDERAL	0
AFFIDAVIT	0
Total Ballots	0
Less - Inapplicable Federal/Special Presidential Ballots	0
Total Applicable Ballots	<u> </u>
THOMAS P. DINAPOLI (DEMOCRATIC)	0
PAUL RODRIGUEZ (REPUBLICAN)	0
PAUL RODRIGUEZ (CONSERVATIVE)	0
THOMAS P. DINAPOLI (WORKING FAMILIES)	0
Total Votes	0
221/27 COMBINED into: 220/27	
222/27	
PUBLIC COUNTER	0
MANUALLY COUNTED EMERGENCY	0
ABSENTEE / MILITARY	0
FEDERAL	0
AFFIDAVIT	0
Total Ballots	0
Less - Inapplicable Federal/Special Presidential Ballots	0
Total Applicable Ballots	0
THOMAS P. DINAPOLI (DEMOCRATIC)	0
PAUL RODRIGUEZ (REPUBLICAN)	0
PAUL RODRIGUEZ (CONSERVATIVE)	0
THOMAS P. DINAPOLI (WORKING FAMILIES)	0
Total Votes	0
223/27 COMBINED into: 032/27	
224/27 COMBINED into: 046/27	
225/27 COMBINED into: 046/27	
226/27 COMBINED into: 046/27	
227/27 COMBINED into: 046/27	
228/27 COMBINED into: 046/27	
229/27 COMBINED into: 046/27	
230/27 COMBINED into: 046/27	
231/27 COMBINED Into: 035/27	
232/27 COMBINED into: 032/27	
233/27 COMBINED into: 032/27	
234/27 COMBINED into: 032/27	
235/27 COMBINED into: 032/27	

#### Statement and Return Report by ED/AD General Election - 11/08/2022 Queens County



#### All Parties and Independent Bodies

236/27 COMBINED into: 032/27	
237/27 COMBINED into: 032/27	
238/27 COMBINED into: 032/27	
239/27 COMBINED into: 222/27	
240/27 COMBINED into: 222/27	
241/27	

PUBLIC COUNTER	0
MANUALLY COUNTED EMERGENCY	0
ABSENTEE / MILITARY	0
FEDERAL	0
AFFIDAVIT	0
Total Ballots	0
Less - Inapplicable Federal/Special Presidential Ballots	0
Total Applicable Ballots	0
THOMAS P. DINAPOLI (DEMOCRATIC)	0
PAUL RODRIGUEZ (REPUBLICAN)	0
PAUL RODRIGUEZ (CONSERVATIVE)	0
THOMAS P. DINAPOLI (WORKING FAMILIES)	0
Total Votes	0

## Statement and Return Report by ED/AD General Election - 11/08/2022 Queens County



# All Parties and Independent Bodies

01/28		
PUBLIC COUNTER	26	
MANUALLY COUNTED EMERGENCY	0	
ABSENTEE / MILITARY	3	
FEDERAL	0	
AFFIDAVIT	0	
Total Ballots	29	
Less - Inapplicable Federal/Special Presidential Ballots	0	
Total Applicable Ballots	29	
THOMAS P. DINAPOLI (DEMOCRATIC)	14	
PAUL RODRIGUEZ (REPUBLICAN)	12	
PAUL RODRIGUEZ (CONSERVATIVE)	1	
THOMAS P. DINAPOLI (WORKING FAMILIES)	0	
Total Votes	27	
Unrecorded	2	
02/28		
PUBLIC COUNTER	756	
MANUALLY COUNTED EMERGENCY	1	
ABSENTEE / MILITARY	104	
FEDERAL	9	
AFFIDAVIT	19	
Total Ballots	889	
Less - Inapplicable Federal/Special Presidential Ballots	(9)	
Total Applicable Ballots	880	
THOMAS P. DINAPOLI (DEMOCRATIC)	545	
PAUL RODRIGUEZ (CONCERNATIVE)	222	
PAUL RODRIGUEZ (CONSERVATIVE)	22	
THOMAS P. DINAPOLI (WORKING FAMILIES)	72	
Total Votes	861	
Unrecorded	19	
03/28		
PUBLIC COUNTER	790	
MANUALLY COUNTED EMERGENCY	0	
ABSENTEE / MILITARY	93	
FEDERAL	3	
AFFIDAVIT	13_	
Total Ballots	899	
Less - Inapplicable Federal/Special Presidential Ballots	(3)	
Total Applicable Ballots	896	
THOMAS P. DINAPOLI (DEMOCRATIC)	542	
PAUL RODRIGUEZ (REPUBLICAN)	220	
PAUL RODRIGUEZ (CONSERVATIVE)	31	
THOMAS P. DINAPOLI (WORKING FAMILIES)	91	
Total Votes	884	
Unrecorded	12	

#### Statement and Return Report by ED/AD General Election - 11/08/2022 **Queens County**



# All Parties and Independent Bodies

004/28	<del></del>	
PUBLIC COUNTER	711	
MANUALLY COUNTED EMERGENCY	0	
ABSENTEE / MILITARY	79	
FEDERAL	7	
AFFIDAVIT	4	
Total Ballots	801	
Less - Inapplicable Federal/Special Presidential Ballots	(7)	
Total Applicable Ballots	794	
THOMAS P. DINAPOLI (DEMOCRATIC)	488	
PAUL RODRIGUEZ (REPUBLICAN)	184	
PAUL RODRIGUEZ (CONSERVATIVE)	17	
THOMAS P. DINAPOLI (WORKING FAMILIES)	86	
WILLIAM K. SCHMIDT (WRITE-IN)	2	
Total Votes	777	
Unrecorded	17	
05/28		
PUBLIC COUNTER	128	
MANUALLY COUNTED EMERGENCY	0	
ABSENTEE / MILITARY		
FEDERAL	0	
AFFIDAVIT	2	
Total Ballots	141	
Less - Inapplicable Federal/Special Presidential Ballots	0	
Total Applicable Ballots	141	
THOMAS P. DINAPOLI (DEMOCRATIC)	91	
PAUL RODRIGUEZ (REPUBLICAN)	29	
PAUL RODRIGUEZ (CONSERVATIVE)	4	
THOMAS P. DINAPOLI (WORKING FAMILIES)	<u>.</u> 13	
Total Votes	137	
Unrecorded	4	
06/28	·	
PUBLIC COUNTER	189	
MANUALLY COUNTED EMERGENCY	0	
ABSENTEE / MILITARY	18	
FEDERAL	0	
AFFIDAVIT	1	
Total Ballots	208	
Less - Inapplicable Federal/Special Presidential Ballots	0	
Total Applicable Ballots	208	
THOMAS P. DINAPOLI (DEMOCRATIC)	110	
PAUL RODRIGUEZ (REPUBLICAN)	83	
PAUL RODRIGUEZ (CONSERVATIVE)	5	
THOMAS P. DINAPOLI (WORKING FAMILIES)	9	
Total Votes	207	
Unrecorded	1	
Onrobordod	1	

## Statement and Return Report by ED/AD General Election - 11/08/2022 Queens County



#### All Parties and Independent Bodies

07/28	
PUBLIC COUNTER	559
MANUALLY COUNTED EMERGENCY	1
ABSENTEE / MILITARY	60
FEDERAL	3
AFFIDAVIT	3
Total Ballots	626
Less - Inapplicable Federal/Special Presidential Ballots	(3)
Total Applicable Ballots	623
THOMAS P. DINAPOLI (DEMOCRATIC)	323
PAUL RODRIGUEZ (REPUBLICAN)	192
PAUL RODRIGUEZ (CONSERVATIVE)	17
THOMAS P. DINAPOLI (WORKING FAMILIES)	67
RAMSEY GORDON BELCADHI (WRITE-IN)	1
Total Votes	600
Unrecorded	23
8/28	
PUBLIC COUNTER	555
MANUALLY COUNTED EMERGENCY	1
ABSENTEE / MILITARY	71
FEDERAL	7
AFFIDAVIT	8
Total Ballots	642
Less - Inapplicable Federal/Special Presidential Ballots	(7)
Total Applicable Ballots	635
THOMAS P. DINAPOLI (DEMOCRATIC)	356
PAUL RODRIGUEZ (REPUBLICAN)	186
PAUL RODRIGUEZ (CONSERVATIVE)	12
THOMAS P. DINAPOLI (WORKING FAMILIES)	66
Total Votes	620
Unrecorded	15

#### Statement and Return Report by ED/AD General Election - 11/08/2022 Queens County



otate deliparate (dity mad), veta la		
009/28		
PUBLIC COUNTER	553	
MANUALLY COUNTED EMERGENCY	0	
ABSENTEE / MILITARY	70	
FEDERAL	6	
AFFIDAVIT	16	
Total Ballots	645	
Less - Inapplicable Federal/Special Presidential Ballots	(6)	
Total Applicable Ballots	639	
THOMAS P. DINAPOLI (DEMOCRATIC)	327	
PAUL RODRIGUEZ (REPUBLICAN)	213	
PAUL RODRIGUEZ (CONSERVATIVE)	21	
THOMAS P. DINAPOLI (WORKING FAMILIES)	62	
WILLIAM K. SCHMIDT (WRITE-IN)	1	
Total Votes	624	
Unrecorded	15	
10/28	· <del>-</del>	
PUBLIC COUNTER	6	
MANUALLY COUNTED EMERGENCY	0	
ABSENTEE / MILITARY	2	
FEDERAL	0	
AFFIDAVIT	0	
Total Ballots	8	
Less - Inapplicable Federal/Special Presidential Ballots	0	
Total Applicable Ballots	8	
THOMAS P. DINAPOLI (DEMOCRATIC)	5	
PAUL RODRIGUEZ (REPUBLICAN)	2	
PAUL RODRIGUEZ (CONSERVATIVE)		
THOMAS P. DINAPOLI (WORKING FAMILIES)	0	
Total Votes	8	
11/28	<u>-</u>	
	426	
PUBLIC COUNTER  MANUALLY COUNTED EMERGENCY	436	
ABSENTEE / MILITARY		
FEDERAL	32	
AFFIDAVIT	11	
Total Ballots	481	
Less - Inapplicable Federal/Special Presidential Ballots	(2)	
Total Applicable Ballots	479	
THOMAS P. DINAPOLI (DEMOCRATIC)	194	
PAUL RODRIGUEZ (REPUBLICAN)	237	
PAUL RODRIGUEZ (CONSERVATIVE)	237	
THOMAS P. DINAPOLI (WORKING FAMILIES)	10	
Total Votes	468	
Unrecorded	11	

**Total Votes** 

Unrecorded

#### Statement and Return Report by ED/AD General Election - 11/08/2022 Queens County



12/1/2022	2 2:25:58PM	Queens County		
12/1/2021	. 2.20.001 III	All Parties and Independent Bodies State Comptroller (Citywide), vote for 1		CPP OF ME
012/28				
	PUBLIC COUNTER		617	
	MANUALLY COUNTED EMERG	ENCY	0	
	ABSENTEE / MILITARY		31	
	FEDERAL		2	
	AFFIDAVIT		4	
	Total Ballots		654	
	Less - Inapplicable Federal/Spec	cial Presidential Ballots	(2)	
	Total Applicable Ballots		652	
	THOMAS P. DINAPOLI (DEMO	CRATIC)	176	
	PAUL RODRIGUEZ (REPUBLIC		393	
	PAUL RODRIGUEZ (CONSERV		42	
	THOMAS P. DINAPOLI (WORK	·	21	
	Total Votes		632	
	Unrecorded		20	
013/28	•		20	
010/20	PUBLIC COUNTER		382	
	MANUALLY COUNTED EMERG	FNCY	0	
	ABSENTEE / MILITARY	2.1101	12	
	FEDERAL		0	
	AFFIDAVIT		6	
	Total Ballots		400	
	Less - Inapplicable Federal/Spe	cial Presidential Ballots	0	
	Total Applicable Ballots		400	
	THOMAS P. DINAPOLI (DEMO	CRATIC)	137	
	PAUL RODRIGUEZ (REPUBLIC		216	
	PAUL RODRIGUEZ (CONSERV		17	
	THOMAS P. DINAPOLI (WORK		23	
	Total Votes		393	
	Unrecorded		7	
014/28			, , , , , , , , , , , , , , , , , , ,	
01.020	PUBLIC COUNTER		479	
	MANUALLY COUNTED EMERG	FNCY	0	
	ABSENTEE / MILITARY		31	
	FEDERAL		1	
	AFFIDAVIT		12	
	Total Ballots		523	
	Less - Inapplicable Federal/Spec	cial Presidential Ballots	(1)	
	Total Applicable Ballots		522	
	THOMAS P. DINAPOLI (DEMO	CRATIC)	176	
	PAUL RODRIGUEZ (REPUBLIC		286	
	PAUL RODRIGUEZ (CONSERV		21	
	THOMAS P. DINAPOLI (WORK	·	18	
		,		

18 **501** 

21

## Statement and Return Report by ED/AD General Election - 11/08/2022 Queens County



State Comptroller	(Citywide), vote for 1
-------------------	------------------------

28		
PUBLIC COUNTER	510	
MANUALLY COUNTED EMERGENCY	0	
ABSENTEE / MILITARY	26	
FEDERAL	0	
AFFIDAVIT	5	
Total Ballots	541	
Less - Inapplicable Federal/Special Presidential Ballots	0	
Total Applicable Ballots	541	
THOMAS P. DINAPOLI (DEMOCRATIC)	181	
PAUL RODRIGUEZ (REPUBLICAN)	311	
PAUL RODRIGUEZ (CONSERVATIVE)	23	
THOMAS P. DINAPOLI (WORKING FAMILIES)	21	
Total Votes	536	
Unrecorded	5	
28		
PUBLIC COUNTER	26	
MANUALLY COUNTED EMERGENCY	0	
ABSENTEE / MILITARY	0	
FEDERAL	0	
AFFIDAVIT	0	
Total Ballots	26	
Less - Inapplicable Federal/Special Presidential Ballots	0	
Total Applicable Ballots	26_	
THOMAS P. DINAPOLI (DEMOCRATIC)	8	
PAUL RODRIGUEZ (REPUBLICAN)	15	
PAUL RODRIGUEZ (CONSERVATIVE)	2	
THOMAS P. DINAPOLI (WORKING FAMILIES)	0	
Total Votes	25	
Unrecorded	1	
28 COMBINED into: 016/28		
28		
PUBLIC COUNTER	95	
MANUALLY COUNTED EMERGENCY	0	
ABSENTEE / MILITARY	1	
FEDERAL	0	
AFFIDAVIT	0	
Total Ballots	96	
Less - Inapplicable Federal/Special Presidential Ballots	0	
Total Applicable Ballots	96	
THOMAS P. DINAPOLI (DEMOCRATIC)	42	
PAUL RODRIGUEZ (REPUBLICAN)	36	
PAUL RODRIGUEZ (CONSERVATIVE)	7	
THOMAS P. DINAPOLI (WORKING FAMILIES)	9	
Total Votes	94	

#### Statement and Return Report by ED/AD General Election - 11/08/2022 Queens County



## All Parties and Independent Bodies

19/28		
PUBLIC COUNTER	319	
MANUALLY COUNTED EMERGENCY	0	
ABSENTEE / MILITARY	20	
FEDERAL	0	
AFFIDAVIT	3	
Total Ballots	342	
Less - Inapplicable Federal/Special Presidential Ballots	0	
Total Applicable Ballots	342	
THOMAS P. DINAPOLI (DEMOCRATIC)	138	
PAUL RODRIGUEZ (REPUBLICAN)	135	
PAUL RODRIGUEZ (CONSERVATIVE)	18	
THOMAS P. DINAPOLI (WORKING FAMILIES)	45	
Total Votes	336	
Unrecorded	6	
20/28	0	
PUBLIC COUNTER	448	
MANUALLY COUNTED EMERGENCY	0	
ABSENTEE / MILITARY	30	
FEDERAL	0	
AFFIDAVIT	6	
	484	
Total Ballots Less - Inapplicable Federal/Special Presidential Ballots	0	
Total Applicable Ballots	484	
THOMAS P. DINAPOLI (DEMOCRATIC)	207	
PAUL RODRIGUEZ (REPUBLICAN)	164	
PAUL RODRIGUEZ (CONSERVATIVE)	12	
THOMAS P. DINAPOLI (WORKING FAMILIES)	95	
Total Votes	478	
Unrecorded	6	
21/28		
PUBLIC COUNTER	172	
MANUALLY COUNTED EMERGENCY	0	
ABSENTEE / MILITARY	17_	
FEDERAL	0	
AFFIDAVIT	1	
Total Ballots	190	
Less - Inapplicable Federal/Special Presidential Ballots	0	
Total Applicable Ballots	190	
THOMAS P. DINAPOLI (DEMOCRATIC)	82	
PAUL RODRIGUEZ (REPUBLICAN)	96	
PAUL RODRIGUEZ (CONSERVATIVE)	6	
THOMAS P. DINAPOLI (WORKING FAMILIES)	4	
Total Votes	188	
Unrecorded	2	

## Statement and Return Report by ED/AD General Election - 11/08/2022 **Queens County**



# All Parties and Independent Bodies

22/28		
PUBLIC COUNTER	715	
MANUALLY COUNTED EMERGENCY	0	
ABSENTEE / MILITARY	33	
FEDERAL	2	
AFFIDAVIT	7	
Total Ballots	757	
Less - Inapplicable Federal/Special Presidential Ballots	(2)	
Total Applicable Ballots	755	
THOMAS P. DINAPOLI (DEMOCRATIC)	232	
PAUL RODRIGUEZ (REPUBLICAN)	426	
PAUL RODRIGUEZ (CONSERVATIVE)	40	
THOMAS P. DINAPOLI (WORKING FAMILIES)	29	
	727	
Total Votes		
Unrecorded	28	
23/28	500	
PUBLIC COUNTER	509	
MANUALLY COUNTED EMERGENCY	0	
ABSENTEE / MILITARY	36	
FEDERAL	1	
AFFIDAVIT	6	
Total Ballots	552	
Less - Inapplicable Federal/Special Presidential Ballots	(1)	
Total Applicable Ballots	551	
THOMAS P. DINAPOLI (DEMOCRATIC)	174	
PAUL RODRIGUEZ (REPUBLICAN)	331	
PAUL RODRIGUEZ (CONSERVATIVE)	19	
THOMAS P. DINAPOLI (WORKING FAMILIES)	15	
Total Votes	539	
Unrecorded	12	
24/28		
PUBLIC COUNTER	830	
MANUALLY COUNTED EMERGENCY	0	
ABSENTEE / MILITARY	41	
FEDERAL	4	
AFFIDAVIT	8	
Total Ballots	883	
Less - Inapplicable Federal/Special Presidential Ballots	(4)	
Total Applicable Ballots	879	
THOMAS P. DINAPOLI (DEMOCRATIC)	307	
PAUL RODRIGUEZ (REPUBLICAN)	481	
PAUL RODRIGUEZ (CONSERVATIVE)	36	
THOMAS P. DINAPOLI (WORKING FAMILIES)	36	
Total Votes	860	
Unrecorded	19	

#### Statement and Return Report by ED/AD General Election - 11/08/2022 Queens County



State Comptioner (Citywide), vote to	<u>"                                     </u>	Olamon and
25/28		
PUBLIC COUNTER	908	
MANUALLY COUNTED EMERGENCY	0	
ABSENTEE / MILITARY	54	
FEDERAL	1	
AFFIDAVIT	2	
Total Ballots	965	
Less - Inapplicable Federal/Special Presidential Ballots	(1)	
Total Applicable Ballots	964	
THOMAS P. DINAPOLI (DEMOCRATIC)	298	
PAUL RODRIGUEZ (REPUBLICAN)	543	
PAUL RODRIGUEZ (CONSERVATIVE)	54	
THOMAS P. DINAPOLI (WORKING FAMILIES)	40	
Total Votes	935	
Unrecorded	29	
26/28		
PUBLIC COUNTER	619	
MANUALLY COUNTED EMERGENCY	0	
ABSENTEE / MILITARY	25	
FEDERAL	3	
AFFIDAVIT	3	
Total Ballots	650	
Less - Inapplicable Federal/Special Presidential Ballots	(3)	
Total Applicable Ballots	647	
THOMAS P. DINAPOLI (DEMOCRATIC)	242	
PAUL RODRIGUEZ (REPUBLICAN)	337	
PAUL RODRIGUEZ (CONSERVATIVE)	16	
THOMAS P. DINAPOLI (WORKING FAMILIES)	38	
PATRICK SINGER (WRITE-IN)	1	
Total Votes	634	
Unrecorded	13	
7/28		
PUBLIC COUNTER	383	
MANUALLY COUNTED EMERGENCY	0	
ABSENTEE / MILITARY	11	
FEDERAL	1	
AFFIDAVIT	7	
Total Ballots	402	
Less - Inapplicable Federal/Special Presidential Ballots	(1)	
Total Applicable Ballots	401	
THOMAS P. DINAPOLI (DEMOCRATIC)	124	
PAUL RODRIGUEZ (REPUBLICAN)	229	
PAUL RODRIGUEZ (CONSERVATIVE)	25	
THOMAS P. DINAPOLI (WORKING FAMILIES)	9	
Total Votes	387	
Unrecorded	14	

#### Statement and Return Report by ED/AD General Election - 11/08/2022 Queens County



#### All Parties and Independent Bodies

8	
PUBLIC COUNTER	313
MANUALLY COUNTED EMERGENCY	0
ABSENTEE / MILITARY	13
FEDERAL	0
AFFIDAVIT	1
Total Ballots	327
Less - Inapplicable Federal/Special Presidential Ballots	0
Total Applicable Ballots	327
THOMAS P. DINAPOLI (DEMOCRATIC)	161
PAUL RODRIGUEZ (REPUBLICAN)	113
PAUL RODRIGUEZ (CONSERVATIVE)	16
THOMAS P. DINAPOLI (WORKING FAMILIES)	30
Total Votes	320
Unrecorded	7
8	
PUBLIC COUNTER	657
MANUALLY COUNTED EMERGENCY	0
ABSENTEE / MILITARY	71
FEDERAL	2
AFFIDAVIT	5
Total Ballots	735
Less - Inapplicable Federal/Special Presidential Ballots	(2)
Total Applicable Ballots	733
THOMAS P. DINAPOLI (DEMOCRATIC)	416
PAUL RODRIGUEZ (REPUBLICAN)	232
PAUL RODRIGUEZ (CONSERVATIVE)	16
THOMAS P. DINAPOLI (WORKING FAMILIES)	46
GLORIA MATTERA (WRITE-IN)	1
UNATTRIBUTABLE WRITE-IN (WRITE-IN)	
ONAT TRIBOTABLE WRITE-IN (WRITE-IN)	<u>~</u> _
Total Votes	713

#### Statement and Return Report by ED/AD General Election - 11/08/2022 Queens County



#### All Parties and Independent Bodies

0/28	
PUBLIC COUNTER	887
MANUALLY COUNTED EMERGENCY	0
ABSENTEE / MILITARY	88
FEDERAL	2
AFFIDAVIT	11
Total Ballots	988
Less - Inapplicable Federal/Special Presidential Ballots	(2)
Total Applicable Ballots	986
THOMAS P. DINAPOLI (DEMOCRATIC)	580
PAUL RODRIGUEZ (REPUBLICAN)	308
PAUL RODRIGUEZ (CONSERVATIVE)	24
THOMAS P. DINAPOLI (WORKING FAMILIES)	54
ROD TABRIZTCHI (WRITE-IN)	1
Total Votes	967
Unrecorded	19
/28	
PUBLIC COUNTER	650
MANUALLY COUNTED EMERGENCY	0
ABSENTEE / MILITARY	95
FEDERAL	2
AFFIDAVIT	7
Total Ballots	754
Less - Inapplicable Federal/Special Presidential Ballots	(2)
Total Applicable Ballots	752
THOMAS P. DINAPOLI (DEMOCRATIC)	478
PAUL RODRIGUEZ (REPUBLICAN)	163
PAUL RODRIGUEZ (CONSERVATIVE)	17
THOMAS P. DINAPOLI (WORKING FAMILIES)	74
UNATTRIBUTABLE WRITE-IN (WRITE-IN)	1
Total Votes	733
Unrecorded	19

## Statement and Return Report by ED/AD General Election - 11/08/2022 **Queens County**



# All Parties and Independent Bodies

State Comptroller (Citywide), vote i		Octomers of the Comment of the Comme
32/28		
PUBLIC COUNTER	704	
MANUALLY COUNTED EMERGENCY	0	
ABSENTEE / MILITARY	78	
FEDERAL	2	
AFFIDAVIT	19	
Total Ballots	803	
Less - Inapplicable Federal/Special Presidential Ballots	(2)	
Total Applicable Ballots	801	
THOMAS P. DINAPOLI (DEMOCRATIC)	533	
PAUL RODRIGUEZ (REPUBLICAN)	145	
PAUL RODRIGUEZ (CONSERVATIVE)	13	
THOMAS P. DINAPOLI (WORKING FAMILIES)	103	
Total Votes	794	
Unrecorded	7	
33/28		
PUBLIC COUNTER	420	
MANUALLY COUNTED EMERGENCY	0	
ABSENTEE / MILITARY	62	
FEDERAL	3	
AFFIDAVIT	11	
Total Ballots	496	
Less - Inapplicable Federal/Special Presidential Ballots	(3)	
Total Applicable Ballots	493	
THOMAS P. DINAPOLI (DEMOCRATIC)	302	
PAUL RODRIGUEZ (REPUBLICAN)	140	
PAUL RODRIGUEZ (CONSERVATIVE)	7	
THOMAS P. DINAPOLI (WORKING FAMILIES)	34	
Total Votes	483	
Unrecorded	10	
34/28		
PUBLIC COUNTER	869	
MANUALLY COUNTED EMERGENCY	1	
ABSENTEE / MILITARY	143	
FEDERAL	7	
AFFIDAVIT	15	
Total Ballots	1,035	
Less - Inapplicable Federal/Special Presidential Ballots	(7)	
Total Applicable Ballots	1,028	
THOMAS P. DINAPOLI (DEMOCRATIC)	674	
PAUL RODRIGUEZ (REPUBLICAN)	237	
PAUL RODRIGUEZ (CONSERVATIVE)	17	
THOMAS P. DINAPOLI (WORKING FAMILIES)	73	
Total Votes	1,001	
Unrecorded	27	

## Statement and Return Report by ED/AD General Election - 11/08/2022 Queens County



## All Parties and Independent Bodies

739	
0	
95	
4	
10	
848	
844	
530	
213	
193	
0	
0	
225	
 157	
697	
774	
474	
	0 95 4 10 848 (4) 844 530 213 15 67 825 19  193 0 29 0 3 225 0 225 157 37 4 25 223 2

#### Statement and Return Report by ED/AD General Election - 11/08/2022 Queens County



## All Parties and Independent Bodies

#### Statement and Return Report by ED/AD General Election - 11/08/2022 Queens County



State Comptroller (Citywide), vote it		Notaman and a second
041/28		
PUBLIC COUNTER	205	
MANUALLY COUNTED EMERGENCY	0	
ABSENTEE / MILITARY	36	
FEDERAL	2	
AFFIDAVIT	1	
Total Ballots	244	
Less - Inapplicable Federal/Special Presidential Ballots	(2)	
Total Applicable Ballots	242	
THOMAS P. DINAPOLI (DEMOCRATIC)	142	
PAUL RODRIGUEZ (REPUBLICAN)	80	
PAUL RODRIGUEZ (CONSERVATIVE)	3	
THOMAS P. DINAPOLI (WORKING FAMILIES)	11	
Total Votes	236	
Unrecorded	6	
142/28		
PUBLIC COUNTER	91	
MANUALLY COUNTED EMERGENCY	0	
ABSENTEE / MILITARY	8	
FEDERAL	0	
AFFIDAVIT	2	
Total Ballots	101	
Less - Inapplicable Federal/Special Presidential Ballots	0	
Total Applicable Ballots	101	
THOMAS P. DINAPOLI (DEMOCRATIC)	41	
PAUL RODRIGUEZ (REPUBLICAN)	43	
PAUL RODRIGUEZ (CONSERVATIVE)	5	
THOMAS P. DINAPOLI (WORKING FAMILIES)	6	
Total Votes	95	
Unrecorded	6	
43/28		
PUBLIC COUNTER	627	
MANUALLY COUNTED EMERGENCY	0	
ABSENTEE / MILITARY	28	
FEDERAL	2	
AFFIDAVIT	5	
Total Ballots	662	
Less - Inapplicable Federal/Special Presidential Ballots	(2)	
Total Applicable Ballots	660	
THOMAS P. DINAPOLI (DEMOCRATIC)	280	
PAUL RODRIGUEZ (REPUBLICAN)	305	
PAUL RODRIGUEZ (CONSERVATIVE)	3	
THOMAS P. DINAPOLI (WORKING FAMILIES)	38	
Total Votes	626	
Unrecorded	34	

## Statement and Return Report by ED/AD General Election - 11/08/2022 Queens County



44/28		
PUBLIC COUNTER	443	
MANUALLY COUNTED EMERGENCY	0	
ABSENTEE / MILITARY	42	
FEDERAL	1	
AFFIDAVIT	6	
Total Ballots	492	
Less - Inapplicable Federal/Special Presidential Ballots	(1)	
Total Applicable Ballots	491	
THOMAS P. DINAPOLI (DEMOCRATIC)	192	
PAUL RODRIGUEZ (REPUBLICAN)	239	
PAUL RODRIGUEZ (CONSERVATIVE)	9	
THOMAS P. DINAPOLI (WORKING FAMILIES)	21	
Total Votes	461	
Unrecorded	30	
5/28	30	
	^	
PUBLIC COUNTER  MANUALLY COUNTER EMERCENCY	0	
MANUALLY COUNTED EMERGENCY	0	
ABSENTEE / MILITARY FEDERAL	0	
AFFIDAVIT	0	
	0	
Total Ballots Less - Inapplicable Federal/Special Presidential Ballots	<b>0</b>	
Total Applicable Ballots	0	
	<u> </u>	
THOMAS P. DINAPOLI (DEMOCRATIC)	0	
PAUL RODRIGUEZ (REPUBLICAN)	0	
PAUL RODRIGUEZ (CONSERVATIVE)	0	
THOMAS P. DINAPOLI (WORKING FAMILIES)	0	
Total Votes	0	
6/28		
PUBLIC COUNTER	599	
MANUALLY COUNTED EMERGENCY	0	
ABSENTEE / MILITARY	33	
FEDERAL	6	
AFFIDAVIT	9	
Total Ballots	647	
Less - Inapplicable Federal/Special Presidential Ballots	(6)	
Total Applicable Ballots	641	
THOMAS P. DINAPOLI (DEMOCRATIC)	331	
PAUL RODRIGUEZ (REPUBLICAN)	229	
PAUL RODRIGUEZ (CONSERVATIVE)	18	
THOMAS P. DINAPOLI (WORKING FAMILIES)	45	
UNATTRIBUTABLE WRITE-IN (WRITE-IN)	2	
Total Votes	625	
Unrecorded	16	

## Statement and Return Report by ED/AD General Election - 11/08/2022 Queens County



#### All Parties and Independent Bodies

47/28	
PUBLIC COUNTER	502
MANUALLY COUNTED EMERGENCY	0
ABSENTEE / MILITARY	47
FEDERAL	2
AFFIDAVIT	7
Total Ballots	558
Less - Inapplicable Federal/Special Presidential Ballots	(2)
Total Applicable Ballots	556
THOMAS P. DINAPOLI (DEMOCRATIC)	270
PAUL RODRIGUEZ (REPUBLICAN)	200
PAUL RODRIGUEZ (CONSERVATIVE)	16
THOMAS P. DINAPOLI (WORKING FAMILIES)	45
Total Votes	531
Unrecorded	25
/28	
PUBLIC COUNTER	532
MANUALLY COUNTED EMERGENCY	0
ABSENTEE / MILITARY	43
FEDERAL	5
AFFIDAVIT	12
Total Ballots	592
Less - Inapplicable Federal/Special Presidential Ballots	(5)
Total Applicable Ballots	587
THOMAS P. DINAPOLI (DEMOCRATIC)	338
PAUL RODRIGUEZ (REPUBLICAN)	184
PAUL RODRIGUEZ (CONSERVATIVE)	19
THOMAS P. DINAPOLI (WORKING FAMILIES)	32
WILLIAM K. SCHMIDT (WRITE-IN)	2
Total Votes	575
Unrecorded	12

#### Statement and Return Report by ED/AD General Election - 11/08/2022 Queens County



## All Parties and Independent Bodies

049/28		
PUBLIC COUNTER	597	
MANUALLY COUNTED EMERGENCY	0	
ABSENTEE / MILITARY	84	
FEDERAL	1	
AFFIDAVIT	13	
Total Ballots	695	
Less - Inapplicable Federal/Special Presidential Ballots	(1)	
Total Applicable Ballots	694	
THOMAS P. DINAPOLI (DEMOCRATIC)	430	
PAUL RODRIGUEZ (REPUBLICAN)	183	
PAUL RODRIGUEZ (CONSERVATIVE)	17	
THOMAS P. DINAPOLI (WORKING FAMILIES)	50	
WILLIAM K. SCHMIDT (WRITE-IN)	1	
Total Votes	681	
Unrecorded	13	
50/28		
PUBLIC COUNTER	587	
MANUALLY COUNTED EMERGENCY	0	
ABSENTEE / MILITARY	68	
FEDERAL	2	
AFFIDAVIT	11	
Total Ballots	668	
Less - Inapplicable Federal/Special Presidential Ballots	(2)	
Total Applicable Ballots	666	
7.7		
THOMAS P. DINAPOLI (DEMOCRATIC)	410	
PAUL RODRIGUEZ (REPUBLICAN)	171	
PAUL RODRIGUEZ (CONSERVATIVE)	7	
THOMAS P. DINAPOLI (WORKING FAMILIES)	58	
Total Votes	646	
Unrecorded	20	
51/28		
PUBLIC COUNTER	579	
MANUALLY COUNTED EMERGENCY	0	
ABSENTEE / MILITARY	64	
FEDERAL	3	
AFFIDAVIT	20	
Total Ballots	666	
Less - Inapplicable Federal/Special Presidential Ballots	(3)	
Total Applicable Ballots	663	
THOMAS P. DINAPOLI (DEMOCRATIC)	413	
PAUL RODRIGUEZ (REPUBLICAN)	181	
PAUL RODRIGUEZ (CONSERVATIVE)	8	
THOMAS P. DINAPOLI (WORKING FAMILIES)	47	
Total Votes	649	
Unrecorded	14	

#### Statement and Return Report by ED/AD General Election - 11/08/2022 Queens County



#### All Parties and Independent Bodies

2/28	
PUBLIC COUNTER	442
MANUALLY COUNTED EMERGENCY	1
ABSENTEE / MILITARY	69
FEDERAL	0
AFFIDAVIT	7
Total Ballots	519
Less - Inapplicable Federal/Special Presidential Ballots	0
Total Applicable Ballots	519
THOMAS P. DINAPOLI (DEMOCRATIC)	327
PAUL RODRIGUEZ (REPUBLICAN)	140
PAUL RODRIGUEZ (CONSERVATIVE)	12
THOMAS P. DINAPOLI (WORKING FAMILIES)	31
ROCKET RACOON (WRITE-IN)	1
Total Votes	511
Unrecorded	8
/28	
PUBLIC COUNTER	785
MANUALLY COUNTED EMERGENCY	0
ABSENTEE / MILITARY	70
FEDERAL	13
AFFIDAVIT	12
Total Ballots	880
Less - Inapplicable Federal/Special Presidential Ballots	(13)
Total Applicable Ballots	867
THOMAS P. DINAPOLI (DEMOCRATIC)	510
PAUL RODRIGUEZ (REPUBLICAN)	239
PAUL RODRIGUEZ (CONSERVATIVE)	13
THOMAS P. DINAPOLI (WORKING FAMILIES)	90
RESHMA PATEL (WRITE-IN)	1
Total Votes	853
Unrecorded	14

#### Statement and Return Report by ED/AD General Election - 11/08/2022 **Queens County**



# All Parties and Independent Bodies

54/28		
PUBLIC COUNTER	716	
MANUALLY COUNTED EMERGENCY	0	
ABSENTEE / MILITARY	79	
FEDERAL	4	
AFFIDAVIT	13	
Total Ballots	812	
Less - Inapplicable Federal/Special Presidential Ballots	(4)	
Total Applicable Ballots	808	
THOMAS P. DINAPOLI (DEMOCRATIC)	419	
PAUL RODRIGUEZ (REPUBLICAN)	283	
PAUL RODRIGUEZ (CONSERVATIVE)	30	
THOMAS P. DINAPOLI (WORKING FAMILIES)	58	
Total Votes	790	
Unrecorded	18	
5/28	-	
PUBLIC COUNTER	691	
MANUALLY COUNTED EMERGENCY	0	
ABSENTEE / MILITARY	64	
FEDERAL	4	
AFFIDAVIT	10	
Total Ballots	769	
Less - Inapplicable Federal/Special Presidential Ballots	(4)	
Total Applicable Ballots	765	
THOMAS P. DINAPOLI (DEMOCRATIC)	391	
PAUL RODRIGUEZ (REPUBLICAN)	289	
PAUL RODRIGUEZ (CONSERVATIVE)	18	
THOMAS P. DINAPOLI (WORKING FAMILIES)	49	
SCOTT STRINGER (WRITE-IN)	<u></u>	
Total Votes	748	
Unrecorded	17	
6/28		
PUBLIC COUNTER	599	
MANUALLY COUNTED EMERGENCY	0	
ABSENTEE / MILITARY	44	
FEDERAL	2	
AFFIDAVIT	9	
Total Ballots	654	
Less - Inapplicable Federal/Special Presidential Ballots	(2)	
Total Applicable Ballots	652	
THOMAS P. DINAPOLI (DEMOCRATIC)	348	
PAUL RODRIGUEZ (REPUBLICAN)	203	
PAUL RODRIGUEZ (CONSERVATIVE)	31	
THOMAS P. DINAPOLI (WORKING FAMILIES)	54	
Total Votes	636	
Unrecorded	16	

#### Statement and Return Report by ED/AD General Election - 11/08/2022 Queens County



#### All Parties and Independent Bodies

57/28	
PUBLIC COUNTER	638
MANUALLY COUNTED EMERGENCY	0
ABSENTEE / MILITARY	89
FEDERAL	8
AFFIDAVIT	6
Total Ballots	741
Less - Inapplicable Federal/Special Presidential Ballots	(8)
Total Applicable Ballots	733
THOMAS P. DINAPOLI (DEMOCRATIC)	420
PAUL RODRIGUEZ (REPUBLICAN)	236
PAUL RODRIGUEZ (CONSERVATIVE)	10
THOMAS P. DINAPOLI (WORKING FAMILIES)	42
GABRIEL SANTIAGO (WRITE-IN)	1
WILLIAM K. SCHMIDT (WRITE-IN)	3
Total Votes	712
Unrecorded	21
3/28	
PUBLIC COUNTER	651
MANUALLY COUNTED EMERGENCY	0
ABSENTEE / MILITARY	50
FEDERAL	4
AFFIDAVIT	6
Total Ballots	711
Less - Inapplicable Federal/Special Presidential Ballots	(4)
Total Applicable Ballots	707
THOMAS P. DINAPOLI (DEMOCRATIC)	311
PAUL RODRIGUEZ (REPUBLICAN)	304
PAUL RODRIGUEZ (CONSERVATIVE)	27
THOMAS P. DINAPOLI (WORKING FAMILIES)	49
Total Votes	691
Unrecorded	16

#### Statement and Return Report by ED/AD General Election - 11/08/2022 Queens County



## All Parties and Independent Bodies

059/28	1	- Common
PUBLIC COUNTER	434	
MANUALLY COUNTED EMERGENCY	0	
ABSENTEE / MILITARY	36	
FEDERAL		
AFFIDAVIT	2	
Total Ballots	472	
Less - Inapplicable Federal/Special Presidential Ballots	0	
Total Applicable Ballots	472	
THOMAS P. DINAPOLI (DEMOCRATIC)	221	
PAUL RODRIGUEZ (REPUBLICAN)	189	
PAUL RODRIGUEZ (CONSERVATIVE)	16	
THOMAS P. DINAPOLI (WORKING FAMILIES)	29	
ELON ABRAMEV (WRITE-IN)	1	
Total Votes	456	
Unrecorded	16	
0/28		
PUBLIC COUNTER	555	
MANUALLY COUNTED EMERGENCY	0	
ABSENTEE / MILITARY	53	
FEDERAL	1	
AFFIDAVIT	9	
Total Ballots	618	
Less - Inapplicable Federal/Special Presidential Ballots	(1)	
Total Applicable Ballots	617	
THOMAS P. DINAPOLI (DEMOCRATIC)	249	
PAUL RODRIGUEZ (REPUBLICAN)	288	
PAUL RODRIGUEZ (CONSERVATIVE)	17	
THOMAS P. DINAPOLI (WORKING FAMILIES)	39	
Total Votes	593	
Unrecorded	24	
1/28		
PUBLIC COUNTER	238	
MANUALLY COUNTED EMERGENCY	0	
ABSENTEE / MILITARY	9	
FEDERAL	2	
AFFIDAVIT	6	
Total Ballots	255	
Less - Inapplicable Federal/Special Presidential Ballots	(2)	
Total Applicable Ballots	253	
THOMAS P. DINAPOLI (DEMOCRATIC)	65	
PAUL RODRIGUEZ (REPUBLICAN)	170	
PAUL RODRIGUEZ (CONSERVATIVE)	8	
THOMAS P. DINAPOLI (WORKING FAMILIES)	4	
Total Votes	247	
Unrecorded	6	

## Statement and Return Report by ED/AD General Election - 11/08/2022 Queens County



State Comptroller (Citywide), vote for 1		A Old Month
62/28		
PUBLIC COUNTER	84	
MANUALLY COUNTED EMERGENCY	0	
ABSENTEE / MILITARY	2	
FEDERAL	0	
AFFIDAVIT	0	
Total Ballots	86	
Less - Inapplicable Federal/Special Presidential Ballots	0	
Total Applicable Ballots	86	
THOMAS P. DINAPOLI (DEMOCRATIC)	19	
PAUL RODRIGUEZ (REPUBLICAN)	58	
PAUL RODRIGUEZ (CONSERVATIVE)	4	
THOMAS P. DINAPOLI (WORKING FAMILIES)	4	
Total Votes	85	
Unrecorded	1	
63/28		
PUBLIC COUNTER	101	
MANUALLY COUNTED EMERGENCY	0	
ABSENTEE / MILITARY	8	
FEDERAL	0	
AFFIDAVIT	0	
Total Ballots	109	
Less - Inapplicable Federal/Special Presidential Ballots	0	
Total Applicable Ballots	109	
THOMAS P. DINAPOLI (DEMOCRATIC)	36	
PAUL RODRIGUEZ (REPUBLICAN)	63	
PAUL RODRIGUEZ (CONSERVATIVE)	5	
THOMAS P. DINAPOLI (WORKING FAMILIES)	2	
Total Votes	106	
Unrecorded	3	
64/28		
PUBLIC COUNTER	289	
MANUALLY COUNTED EMERGENCY	0	
ABSENTEE / MILITARY	14	
FEDERAL	0	
AFFIDAVIT	6	
Total Ballots	309	
Less - Inapplicable Federal/Special Presidential Ballots	0	
Total Applicable Ballots	309	
THOMAS P. DINAPOLI (DEMOCRATIC)	131	
PAUL RODRIGUEZ (REPUBLICAN)	147	
PAUL RODRIGUEZ (CONSERVATIVE)	9	
THOMAS P. DINAPOLI (WORKING FAMILIES)	12	
Total Votes	299	
Unrecorded	10	

## Statement and Return Report by ED/AD General Election - 11/08/2022 Queens County



State Comptroller (Citywide), vote ic	<u>и і                                     </u>	The same of the sa
065/28		
PUBLIC COUNTER	244	
MANUALLY COUNTED EMERGENCY	0	
ABSENTEE / MILITARY	37	
FEDERAL	0	
AFFIDAVIT	5	
Total Ballots	286	
Less - Inapplicable Federal/Special Presidential Ballots	0	
Total Applicable Ballots	286	
THOMAS P. DINAPOLI (DEMOCRATIC)	101	
PAUL RODRIGUEZ (REPUBLICAN)	136	
PAUL RODRIGUEZ (CONSERVATIVE)	25	
THOMAS P. DINAPOLI (WORKING FAMILIES)	18	
Total Votes	280	
Unrecorded	6	
66/28		
PUBLIC COUNTER	476	
MANUALLY COUNTED EMERGENCY	0	
ABSENTEE / MILITARY	26	
FEDERAL	0	
AFFIDAVIT	3	
Total Ballots	505	
Less - Inapplicable Federal/Special Presidential Ballots	0	
Total Applicable Ballots	505	
THOMAS P. DINAPOLI (DEMOCRATIC)	163	
PAUL RODRIGUEZ (REPUBLICAN)	270	
PAUL RODRIGUEZ (CONSERVATIVE)	33	
THOMAS P. DINAPOLI (WORKING FAMILIES)	25	
Total Votes	491	
Unrecorded	14	
67/28		
PUBLIC COUNTER	103	
MANUALLY COUNTED EMERGENCY	0	
ABSENTEE / MILITARY	4	
FEDERAL	0	
AFFIDAVIT	4	
Total Ballots	111	
Less - Inapplicable Federal/Special Presidential Ballots	0	
Total Applicable Ballots	111	
THOMAS P. DINAPOLI (DEMOCRATIC)	41	
PAUL RODRIGUEZ (REPUBLICAN)	56	
PAUL RODRIGUEZ (CONSERVATIVE)	5	
THOMAS P. DINAPOLI (WORKING FAMILIES)	5	
Total Votes	107	
Unrecorded	4	

## Statement and Return Report by ED/AD General Election - 11/08/2022 **Queens County**



# All Parties and Independent Bodies

State Comptroller	(Citywide), vote for 1
-------------------	------------------------

28		
PUBLIC COUNTER	125	
MANUALLY COUNTED EMERGENCY	0	
ABSENTEE / MILITARY	14	
FEDERAL	0	
AFFIDAVIT	0	
Total Ballots	139	
Less - Inapplicable Federal/Special Presidential Ballots	0	
Total Applicable Ballots	139	
THOMAS P. DINAPOLI (DEMOCRATIC)	52	
PAUL RODRIGUEZ (REPUBLICAN)	78	
PAUL RODRIGUEZ (CONSERVATIVE)	2	
THOMAS P. DINAPOLI (WORKING FAMILIES)	6	
Total Votes	138	
Unrecorded	1	
28		
PUBLIC COUNTER	160	
MANUALLY COUNTED EMERGENCY	0	
ABSENTEE / MILITARY	15	
FEDERAL	1	
AFFIDAVIT	6	
Total Ballots	182	
Less - Inapplicable Federal/Special Presidential Ballots	(1)	
Total Applicable Ballots	181	
THOMAS P. DINAPOLI (DEMOCRATIC)	107	
PAUL RODRIGUEZ (REPUBLICAN)	54	
PAUL RODRIGUEZ (CONSERVATIVE)	2	
THOMAS P. DINAPOLI (WORKING FAMILIES)	13	
Total Votes	176	
Unrecorded	5	
28 COMBINED into: 069/28		
28		
PUBLIC COUNTER	690	
MANUALLY COUNTED EMERGENCY	0	
ABSENTEE / MILITARY	107	
FEDERAL	4	
AFFIDAVIT	5	
Total Ballots	806	
Less - Inapplicable Federal/Special Presidential Ballots	(4)	
Total Applicable Ballots	802	
THOMAS P. DINAPOLI (DEMOCRATIC)	451	
PAUL RODRIGUEZ (REPUBLICAN)	273	
PAUL RODRIGUEZ (CONSERVATIVE)	21	
THOMAS P. DINAPOLI (WORKING FAMILIES)	42	

## Statement and Return Report by ED/AD General Election - 11/08/2022 Queens County



# All Parties and Independent Bodies

State Comptroller	(Citywide), vote for 1
-------------------	------------------------


2/28	
PUBLIC COUNTER	68
MANUALLY COUNTED EMERGENCY	0
ABSENTEE / MILITARY	13
FEDERAL	0
AFFIDAVIT	2
Total Ballots	83
Less - Inapplicable Federal/Special Presidential Ballots	0
Total Applicable Ballots	83
THOMAS P. DINAPOLI (DEMOCRATIC)	43
PAUL RODRIGUEZ (REPUBLICAN)	24
PAUL RODRIGUEZ (CONSERVATIVE)	3
THOMAS P. DINAPOLI (WORKING FAMILIES)	9
Total Votes	79
Unrecorded	4
/28	
PUBLIC COUNTER	48
MANUALLY COUNTED EMERGENCY	0
ABSENTEE / MILITARY	6
FEDERAL	1
AFFIDAVIT	0
Total Ballots	55
Less - Inapplicable Federal/Special Presidential Ballots	(1)
Total Applicable Ballots	54
THOMAS P. DINAPOLI (DEMOCRATIC)	27
PAUL RODRIGUEZ (REPUBLICAN)	24
PAUL RODRIGUEZ (CONSERVATIVE)	2
THOMAS P. DINAPOLI (WORKING FAMILIES)	1
Total Votes	54
/28	
PUBLIC COUNTER	18
MANUALLY COUNTED EMERGENCY	0
ABSENTEE / MILITARY	0
FEDERAL	0
AFFIDAVIT	0
Total Ballots	18
Less - Inapplicable Federal/Special Presidential Ballots	0
Total Applicable Ballots	18
THOMAS P. DINAPOLI (DEMOCRATIC)	6
PAUL RODRIGUEZ (REPUBLICAN)	12
PAUL RODRIGUEZ (CONSERVATIVE)	0
THOMAS P. DINAPOLI (WORKING FAMILIES)	0
Total Votes	18

## Statement and Return Report by ED/AD General Election - 11/08/2022 Queens County



State Comptroller (Citywide), vote for	<u> </u>	The state of the s
075/28		
PUBLIC COUNTER	79	
MANUALLY COUNTED EMERGENCY	0	
ABSENTEE / MILITARY	9	
FEDERAL	1	
AFFIDAVIT	0	
Total Ballots	89	
Less - Inapplicable Federal/Special Presidential Ballots	(1)	
Total Applicable Ballots	88	
THOMAS P. DINAPOLI (DEMOCRATIC)	33	
PAUL RODRIGUEZ (REPUBLICAN)	45	
PAUL RODRIGUEZ (CONSERVATIVE)	2	
THOMAS P. DINAPOLI (WORKING FAMILIES)	5	
Total Votes	85	
Unrecorded	3	
200/28 COMBINED into: 005/28		
201/28 COMBINED into: 001/28		
202/28		
PUBLIC COUNTER	0	
MANUALLY COUNTED EMERGENCY	0	
ABSENTEE / MILITARY	0	
FEDERAL	0	
AFFIDAVIT	0	
Total Ballots	0	
Less - Inapplicable Federal/Special Presidential Ballots	0	
Total Applicable Ballots	0	
THOMAS P. DINAPOLI (DEMOCRATIC)	0	
PAUL RODRIGUEZ (REPUBLICAN)	0	
PAUL RODRIGUEZ (CONSERVATIVE)	0	
THOMAS P. DINAPOLI (WORKING FAMILIES)	0	
Total Votes	0	
203/28		
PUBLIC COUNTER	0	
MANUALLY COUNTED EMERGENCY	0	
ABSENTEE / MILITARY	0	
FEDERAL	0	
AFFIDAVIT	0	
Total Ballots	0	
Less - Inapplicable Federal/Special Presidential Ballots	0	
Total Applicable Ballots	0	
THOMAS P. DINAPOLI (DEMOCRATIC)	0	
PAUL RODRIGUEZ (REPUBLICAN)	0	
PAUL RODRIGUEZ (CONSERVATIVE)	0	
THOMAS P. DINAPOLI (WORKING FAMILIES)	0	
Total Votes	0	

## Statement and Return Report by ED/AD General Election - 11/08/2022 Queens County





204/28 COMBINED into: 203/28	
205/28 COMBINED into: 001/28	
206/28 COMBINED into: 202/28	

## Statement and Return Report by ED/AD General Election - 11/08/2022 Queens County



#### All Parties and Independent Bodies

PUBLIC COUNTER	592
MANUALLY COUNTED EMERGENCY	0
ABSENTEE / MILITARY	22
FEDERAL	1
AFFIDAVIT	12
Total Ballots	627
Less - Inapplicable Federal/Special Presidential Ballots	(1)
Total Applicable Ballots	626
THOMAS P. DINAPOLI (DEMOCRATIC)	548
PAUL RODRIGUEZ (REPUBLICAN)	43
PAUL RODRIGUEZ (CONSERVATIVE)	3
THOMAS P. DINAPOLI (WORKING FAMILIES)	16
Total Votes	610
Unrecorded	16
9	
PUBLIC COUNTER	561_
MANUALLY COUNTED EMERGENCY	0
ABSENTEE / MILITARY	18
FEDERAL	1
AFFIDAVIT	11
Total Ballots	591
Less - Inapplicable Federal/Special Presidential Ballots	(1)
Total Applicable Ballots	590
THOMAS P. DINAPOLI (DEMOCRATIC)	531
PAUL RODRIGUEZ (REPUBLICAN)	28
PAUL RODRIGUEZ (CONSERVATIVE)	5
THOMAS P. DINAPOLI (WORKING FAMILIES)	7
Total Votes	571
Unrecorded	19

#### Statement and Return Report by ED/AD General Election - 11/08/2022 Queens County



#### **All Parties and Independent Bodies**

State Comptioner (Citywide), vote for	<u> </u>	The same of the sa
003/29		
PUBLIC COUNTER	504	
MANUALLY COUNTED EMERGENCY	0	
ABSENTEE / MILITARY	21	
FEDERAL	0	
AFFIDAVIT	8	
Total Ballots	533	
Less - Inapplicable Federal/Special Presidential Ballots	0	
Total Applicable Ballots	533	
THOMAS P. DINAPOLI (DEMOCRATIC)	466	
PAUL RODRIGUEZ (REPUBLICAN)	22	
PAUL RODRIGUEZ (CONSERVATIVE)	6	
THOMAS P. DINAPOLI (WORKING FAMILIES)	20	
UNATTRIBUTABLE WRITE-IN (WRITE-IN)	1_	
UNCOUNTED WRITE-IN PER STATUTE (WRITE-IN)	1	
Total Votes	516	
Unrecorded	17	
04/29		
PUBLIC COUNTER	501	
MANUALLY COUNTED EMERGENCY	0	
ABSENTEE / MILITARY	40	
FEDERAL	0	
AFFIDAVIT	6	
Total Ballots	547	
Less - Inapplicable Federal/Special Presidential Ballots	0	
Total Applicable Ballots	547	
THOMAS P. DINAPOLI (DEMOCRATIC)	484	
PAUL RODRIGUEZ (REPUBLICAN)	29	
PAUL RODRIGUEZ (CONSERVATIVE)	5	
THOMAS P. DINAPOLI (WORKING FAMILIES)	12	
Total Votes	530	
Unrecorded	17	

#### Statement and Return Report by ED/AD General Election - 11/08/2022 Queens County



486	
0	
19	
1	
8	
514	
(1)	
513	
436	
41	
6	
18	
501	
12	
479	
0	
30	
1	
6	
516	
(1)	
515	
426	
47	
7	
12	
492	
23	
363	
0	
34	
0	
4	
401	
0	
401	
341	
35	
3	
12	
391	
`	0 19 1 8 8 514 (1) 513 436 41 6 18 501 12 479 0 30 1 6 516 (1) 515 426 47 7 12 492 23 363 0 34 0 401 0 401 341 35 3 12

#### Statement and Return Report by ED/AD General Election - 11/08/2022 **Queens County**



## All Parties and Independent Bodies

otate comparcial (oitywac), vote is		
08/29		
PUBLIC COUNTER	394	
MANUALLY COUNTED EMERGENCY	0	
ABSENTEE / MILITARY	27	
FEDERAL	0	
AFFIDAVIT	3	
Total Ballots	424	
Less - Inapplicable Federal/Special Presidential Ballots	0	
Total Applicable Ballots	424	
THOMAS P. DINAPOLI (DEMOCRATIC)	379	
PAUL RODRIGUEZ (REPUBLICAN)	21	
PAUL RODRIGUEZ (CONSERVATIVE)	6	
THOMAS P. DINAPOLI (WORKING FAMILIES)	5	
Total Votes	411	
Unrecorded	13	
9/29		
PUBLIC COUNTER	347	
MANUALLY COUNTED EMERGENCY	0	
ABSENTEE / MILITARY	24	
FEDERAL	0	
AFFIDAVIT	0	
Total Ballots	371	
Less - Inapplicable Federal/Special Presidential Ballots	0	
Total Applicable Ballots	371	
THOMAS P. DINAPOLI (DEMOCRATIC)	336	
PAUL RODRIGUEZ (REPUBLICAN)	17	
PAUL RODRIGUEZ (CONSERVATIVE)	1	
THOMAS P. DINAPOLI (WORKING FAMILIES)	7	
Total Votes	361	
Unrecorded	10	
0/29	200	
PUBLIC COUNTER	699	
MANUALLY COUNTED EMERGENCY	0	
ABSENTEE / MILITARY	51	
FEDERAL	0	
AFFIDAVIT	8	
Total Ballots	758	
Less - Inapplicable Federal/Special Presidential Ballots	0	
Total Applicable Ballots	758	
THOMAS P. DINAPOLI (DEMOCRATIC)	681	
PAUL RODRIGUEZ (REPUBLICAN)	26	
PAUL RODRIGUEZ (CONSERVATIVE)	4	
THOMAS P. DINAPOLI (WORKING FAMILIES)	26	
KYA LASISTER (WRITE-IN)	1	
Total Votes	738	
Unrecorded	20	

#### Statement and Return Report by ED/AD General Election - 11/08/2022 Queens County



### All Parties and Independent Bodies

#### Statement and Return Report by ED/AD General Election - 11/08/2022 Queens County



4/29		
PUBLIC COUNTER	526	
MANUALLY COUNTED EMERGENCY	0	
ABSENTEE / MILITARY	33	
FEDERAL	0	
AFFIDAVIT	5	
Total Ballots	564	
Less - Inapplicable Federal/Special Presidential Ballots	0	
Total Applicable Ballots	564	
THOMAS P. DINAPOLI (DEMOCRATIC)	508	
PAUL RODRIGUEZ (REPUBLICAN)	24	
PAUL RODRIGUEZ (CONSERVATIVE)	0	
THOMAS P. DINAPOLI (WORKING FAMILIES)	17	
Total Votes	549	
Unrecorded	15	
5/29		
PUBLIC COUNTER	69	
MANUALLY COUNTED EMERGENCY	0	
ABSENTEE / MILITARY	5	
FEDERAL	0	
AFFIDAVIT	1	
Total Ballots	75	
Less - Inapplicable Federal/Special Presidential Ballots	0	
Total Applicable Ballots	75	
THOMAS P. DINAPOLI (DEMOCRATIC)	68	
PAUL RODRIGUEZ (REPUBLICAN)	4	
PAUL RODRIGUEZ (CONSERVATIVE)	0	
THOMAS P. DINAPOLI (WORKING FAMILIES)	2	
Total Votes	74	
Unrecorded	1	
6/29		
PUBLIC COUNTER	119	
MANUALLY COUNTED EMERGENCY	0	
ABSENTEE / MILITARY	8	
FEDERAL	0	
AFFIDAVIT	0	
Total Ballots	127	
Less - Inapplicable Federal/Special Presidential Ballots	0	
Total Applicable Ballots	127	
THOMAS P. DINAPOLI (DEMOCRATIC)	119	
PAUL RODRIGUEZ (REPUBLICAN)	4	
PAUL RODRIGUEZ (CONSERVATIVE)	1	
THOMAS P. DINAPOLI (WORKING FAMILIES)	2	
Total Votes	126	

#### Statement and Return Report by ED/AD General Election - 11/08/2022 Queens County



## All Parties and Independent Bodies

State Compression (Citywide), vote for	•	
017/29		
PUBLIC COUNTER	363	
MANUALLY COUNTED EMERGENCY	0	
ABSENTEE / MILITARY	14	
FEDERAL	0	
AFFIDAVIT	4	
Total Ballots	381	
Less - Inapplicable Federal/Special Presidential Ballots	0	
Total Applicable Ballots	381	
THOMAS P. DINAPOLI (DEMOCRATIC)	341	
PAUL RODRIGUEZ (REPUBLICAN)	16	
PAUL RODRIGUEZ (CONSERVATIVE)	5	
THOMAS P. DINAPOLI (WORKING FAMILIES)	7	
Total Votes	369	
Unrecorded	12	
3/29	12	
PUBLIC COUNTER	539	
MANUALLY COUNTED EMERGENCY	0	
ABSENTEE / MILITARY	41	
FEDERAL	1	
AFFIDAVIT	<u>'</u>	
	582	
Total Ballots  Less - Inapplicable Federal/Special Presidential Ballots	(1)	
Total Applicable Ballots		
THOMAS P. DINAPOLI (DEMOCRATIC)	538	
PAUL RODRIGUEZ (REPUBLICAN)	16	
PAUL RODRIGUEZ (CONSERVATIVE)	5	
THOMAS P. DINAPOLI (WORKING FAMILIES)	8	
Total Votes	567	
Unrecorded	14	
9/29		
PUBLIC COUNTER	656	
MANUALLY COUNTED EMERGENCY	0	
ABSENTEE / MILITARY	33	
FEDERAL	1	
AFFIDAVIT	6	
Total Ballots	696	
Less - Inapplicable Federal/Special Presidential Ballots	(1)	
Total Applicable Ballots	695	
THOMAS P. DINAPOLI (DEMOCRATIC)	624	
PAUL RODRIGUEZ (REPUBLICAN)	29	
PAUL RODRIGUEZ (CONSERVATIVE)	3	
THOMAS P. DINAPOLI (WORKING FAMILIES)	20	
UNATTRIBUTABLE WRITE-IN (WRITE-IN)	1	
Total Votes	677	
Unrecorded	18	

#### Statement and Return Report by ED/AD General Election - 11/08/2022 Queens County



120/20		
020/29		
PUBLIC COUNTER	434	
MANUALLY COUNTED EMERGENCY	0	
ABSENTEE / MILITARY	34	
FEDERAL	1	
AFFIDAVIT	7	
Total Ballots	476	
Less - Inapplicable Federal/Special Presidential Ballots	(1)	
Total Applicable Ballots	475	
THOMAS P. DINAPOLI (DEMOCRATIC)	434	
PAUL RODRIGUEZ (REPUBLICAN)	16	
PAUL RODRIGUEZ (CONSERVATIVE)	2	
THOMAS P. DINAPOLI (WORKING FAMILIES)	11	
Total Votes	463	
Unrecorded	12	
021/29		
PUBLIC COUNTER	535	
MANUALLY COUNTED EMERGENCY	0	
ABSENTEE / MILITARY	48	
FEDERAL	1	
AFFIDAVIT	4	
Total Ballots	588	
Less - Inapplicable Federal/Special Presidential Ballots	(1)	
Total Applicable Ballots	587	
THOMAS P. DINAPOLI (DEMOCRATIC)	540	
PAUL RODRIGUEZ (REPUBLICAN)	19	
PAUL RODRIGUEZ (CONSERVATIVE)	3	
THOMAS P. DINAPOLI (WORKING FAMILIES)	13	
Total Votes	575	
Unrecorded	12	
22/29	12	
	400	
PUBLIC COUNTER	489	
MANUALLY COUNTED EMERGENCY	0	
ABSENTEE / MILITARY	36	
FEDERAL	2	
AFFIDAVIT	3	
Total Ballots	530	
Less - Inapplicable Federal/Special Presidential Ballots	(2)	
Total Applicable Ballots	528	
THOMAS P. DINAPOLI (DEMOCRATIC)	476	
PAUL RODRIGUEZ (REPUBLICAN)	21	
PAUL RODRIGUEZ (CONSERVATIVE)	4	
THOMAS P. DINAPOLI (WORKING FAMILIES)	12	
Total Votes	513	
Unrecorded	15	

#### Statement and Return Report by ED/AD General Election - 11/08/2022 Queens County



#### All Parties and Independent Bodies

23/29		
PUBLIC COUNTER	680	
MANUALLY COUNTED EMERGENCY	0	
ABSENTEE / MILITARY	38	
FEDERAL	1	
AFFIDAVIT	5	
Total Ballots	724	
Less - Inapplicable Federal/Special Presidential Ballots	(1)	
Total Applicable Ballots	723	
THOMAS P. DINAPOLI (DEMOCRATIC)	652	
PAUL RODRIGUEZ (REPUBLICAN)	25	
PAUL RODRIGUEZ (CONSERVATIVE)	7	
THOMAS P. DINAPOLI (WORKING FAMILIES)	17	
UNATTRIBUTABLE WRITE-IN (WRITE-IN)	1	
Total Votes	702	
Unrecorded	21	
4/29		
PUBLIC COUNTER	57	
MANUALLY COUNTED EMERGENCY	0	
ABSENTEE / MILITARY	4	
FEDERAL	0	
AFFIDAVIT	0	
Total Ballots	61	
Less - Inapplicable Federal/Special Presidential Ballots	0	
Total Applicable Ballots	61	
THOMAS P. DINAPOLI (DEMOCRATIC)	55	
PAUL RODRIGUEZ (REPUBLICAN)	2	
PAUL RODRIGUEZ (CONSERVATIVE)	0	
THOMAS P. DINAPOLI (WORKING FAMILIES)	0	
Total Votes	57	
Unrecorded	4	

#### Statement and Return Report by ED/AD General Election - 11/08/2022 Queens County



State Comptroller (Citywide), vote for	r 1	A OF MAN
25/29		
PUBLIC COUNTER	500	
MANUALLY COUNTED EMERGENCY	0	
ABSENTEE / MILITARY	18	
FEDERAL	2	
AFFIDAVIT	3	
Total Ballots	523	
Less - Inapplicable Federal/Special Presidential Ballots	(2)	
Total Applicable Ballots	521	
THOMAS P. DINAPOLI (DEMOCRATIC)	463	
PAUL RODRIGUEZ (REPUBLICAN)	25	
PAUL RODRIGUEZ (CONSERVATIVE)	1	
THOMAS P. DINAPOLI (WORKING FAMILIES)	10	
JUMAANE WILLIAMS (WRITE-IN)	1	
Total Votes	500	
Unrecorded	21	
6/29		
PUBLIC COUNTER	134	
MANUALLY COUNTED EMERGENCY	0	
ABSENTEE / MILITARY	3	
FEDERAL	0	
AFFIDAVIT	1	
Total Ballots	138	
Less - Inapplicable Federal/Special Presidential Ballots	0	
Total Applicable Ballots	138	
THOMAS P. DINAPOLI (DEMOCRATIC)	124	
PAUL RODRIGUEZ (REPUBLICAN)	6	
PAUL RODRIGUEZ (CONSERVATIVE)	0	
THOMAS P. DINAPOLI (WORKING FAMILIES)	4	
Total Votes	134	
Unrecorded	4	
7/29		
PUBLIC COUNTER	540	
MANUALLY COUNTED EMERGENCY	0	
ABSENTEE / MILITARY	44	
FEDERAL	3	
AFFIDAVIT	10	
Total Ballots	597	
Less - Inapplicable Federal/Special Presidential Ballots	(3)	
Total Applicable Ballots	594	
THOMAS P. DINAPOLI (DEMOCRATIC)	532	
PAUL RODRIGUEZ (REPUBLICAN)	22	
PAUL RODRIGUEZ (CONSERVATIVE)	4	
THOMAS P. DINAPOLI (WORKING FAMILIES)	16	
Total Votes	574	
Unrecorded	20	
J 3001 404	20	

#### Statement and Return Report by ED/AD General Election - 11/08/2022 Queens County



## All Parties and Independent Bodies

State Comptroller	(Citywide)	), vote for 1
-------------------	------------	---------------

28/29		
PUBLIC COUNTER	545	
MANUALLY COUNTED EMERGENCY	0	
ABSENTEE / MILITARY	36	
FEDERAL	2	
AFFIDAVIT	4	
Total Ballots	587	
Less - Inapplicable Federal/Special Presidential Ballots	(2)	
Total Applicable Ballots	585	
THOMAS P. DINAPOLI (DEMOCRATIC)	534	
PAUL RODRIGUEZ (REPUBLICAN)	15	
PAUL RODRIGUEZ (CONSERVATIVE)	0	
THOMAS P. DINAPOLI (WORKING FAMILIES)	18	
Total Votes	567	
Unrecorded	18	
29/29	10	
PUBLIC COUNTER	545	
MANUALLY COUNTED EMERGENCY	<u>545</u>	
ABSENTEE / MILITARY	42	
FEDERAL	0	
AFFIDAVIT	5	
	<u>5</u>	
Total Ballots Less - Inapplicable Federal/Special Presidential Ballots	0	
Total Applicable Ballots		
THOMAS P. DINAPOLI (DEMOCRATIC)	530	
PAUL RODRIGUEZ (REPUBLICAN)	35	
PAUL RODRIGUEZ (CONSERVATIVE)	4	
THOMAS P. DINAPOLI (WORKING FAMILIES)	5	
Total Votes	574	
Unrecorded	18	
30/29		
PUBLIC COUNTER	555	
MANUALLY COUNTED EMERGENCY	0	
ABSENTEE / MILITARY	72	
FEDERAL	1	
AFFIDAVIT	6	
Total Ballots	634	
Less - Inapplicable Federal/Special Presidential Ballots	(1)	
Total Applicable Ballots	633	
THOMAS P. DINAPOLI (DEMOCRATIC)	555	
PAUL RODRIGUEZ (REPUBLICAN)	34	
PAUL RODRIGUEZ (CONSERVATIVE)	2	
THOMAS P. DINAPOLI (WORKING FAMILIES)	18	
Total Votes	609	
Unrecorded	24	

#### Statement and Return Report by ED/AD General Election - 11/08/2022 Queens County



## All Parties and Independent Bodies

31/29		
PUBLIC COUNTER	347	
MANUALLY COUNTED EMERGENCY	0	
ABSENTEE / MILITARY	29	
FEDERAL	1	
AFFIDAVIT	4	
Total Ballots	381	
Less - Inapplicable Federal/Special Presidential Ballots	(1)	
Total Applicable Ballots	380	
THOMAS P. DINAPOLI (DEMOCRATIC)	334	
PAUL RODRIGUEZ (REPUBLICAN)	9	
PAUL RODRIGUEZ (CONSERVATIVE)		
THOMAS P. DINAPOLI (WORKING FAMILIES)	13	
	361	
Total Votes		
Unrecorded	19	
32/29		
PUBLIC COUNTER	276	
MANUALLY COUNTED EMERGENCY	0	
ABSENTEE / MILITARY	20	
FEDERAL	0	
AFFIDAVIT	11_	
Total Ballots	307	
Less - Inapplicable Federal/Special Presidential Ballots	0	
Total Applicable Ballots	307	
THOMAS P. DINAPOLI (DEMOCRATIC)	275	
PAUL RODRIGUEZ (REPUBLICAN)	17	
PAUL RODRIGUEZ (CONSERVATIVE)	1	
THOMAS P. DINAPOLI (WORKING FAMILIES)	7	
Total Votes	300	
Unrecorded	7	
33/29		
PUBLIC COUNTER	279	
MANUALLY COUNTED EMERGENCY	0	
ABSENTEE / MILITARY	16	
FEDERAL	0	
AFFIDAVIT	4	
Total Ballots	299	
Less - Inapplicable Federal/Special Presidential Ballots	0	
Total Applicable Ballots	299	
THOMAS P. DINAPOLI (DEMOCRATIC)	275	
PAUL RODRIGUEZ (REPUBLICAN)	14	
PAUL RODRIGUEZ (REPUBLICAN) PAUL RODRIGUEZ (CONSERVATIVE)	0	
THOMAS P. DINAPOLI (WORKING FAMILIES)	4	
	293	
Total Votes Unrecorded	6	

#### Statement and Return Report by ED/AD General Election - 11/08/2022 Queens County



#### All Parties and Independent Bodies

034/29	
PUBLIC COUNTER	575
MANUALLY COUNTED EMERGENCY	0
ABSENTEE / MILITARY	20
FEDERAL	3
AFFIDAVIT	8
Total Ballots	606
Less - Inapplicable Federal/Special Presidential Ballots	(3)
Total Applicable Ballots	603
THOMAS P. DINAPOLI (DEMOCRATIC)	519
PAUL RODRIGUEZ (REPUBLICAN)	30
PAUL RODRIGUEZ (CONSERVATIVE)	9
THOMAS P. DINAPOLI (WORKING FAMILIES)	17
UNATTRIBUTABLE WRITE-IN (WRITE-IN)	1
Total Votes	576
Unrecorded	27
35/29	
PUBLIC COUNTER	388
MANUALLY COUNTED EMERGENCY	0
ABSENTEE / MILITARY	18
FEDERAL	0
AFFIDAVIT	5
Total Ballots	411
Less - Inapplicable Federal/Special Presidential Ballots	0
Total Applicable Ballots	411
THOMAS P. DINAPOLI (DEMOCRATIC)	367
PAUL RODRIGUEZ (REPUBLICAN)	20
PAUL RODRIGUEZ (CONSERVATIVE)	3
THOMAS P. DINAPOLI (WORKING FAMILIES)	5
Total Votes	395
Unrecorded	16

#### Statement and Return Report by ED/AD General Election - 11/08/2022 Queens County



### All Parties and Independent Bodies

036/29	· ·	-acmin-
PUBLIC COUNTER	496	
MANUALLY COUNTED EMERGENCY	0	
ABSENTEE / MILITARY	35	
FEDERAL	1	
AFFIDAVIT	9	
Total Ballots	541	
Less - Inapplicable Federal/Special Presidential Ballots	(1)	
Total Applicable Ballots	540	
THOMAS P. DINAPOLI (DEMOCRATIC)	481	
PAUL RODRIGUEZ (REPUBLICAN)	28	
PAUL RODRIGUEZ (CONSERVATIVE)	2	
THOMAS P. DINAPOLI (WORKING FAMILIES)	13	
KAREN ROSE-SCOTT (WRITE-IN)	1	
Total Votes	525	
Unrecorded	15	
37/29	-	
PUBLIC COUNTER	489	
MANUALLY COUNTED EMERGENCY	0	
ABSENTEE / MILITARY	28	
FEDERAL	1	
AFFIDAVIT	9	
Total Ballots	527	
Less - Inapplicable Federal/Special Presidential Ballots	(1)	
Total Applicable Ballots	526	
THOMAS P. DINAPOLI (DEMOCRATIC)	471	
PAUL RODRIGUEZ (REPUBLICAN)	18	
PAUL RODRIGUEZ (CONSERVATIVE)	1	
THOMAS P. DINAPOLI (WORKING FAMILIES)	13	
Total Votes	503	
Unrecorded	23	
38/29	23	
PUBLIC COUNTER	414	
MANUALLY COUNTED EMERGENCY	0	
ABSENTEE / MILITARY	28	
FEDERAL	0	
AFFIDAVIT	5	
Total Ballots	447	
Less - Inapplicable Federal/Special Presidential Ballots	0	
Total Applicable Ballots	447	
THOMAS P. DINAPOLI (DEMOCRATIC)	391	
PAUL RODRIGUEZ (REPUBLICAN)	26	
PAUL RODRIGUEZ (CONSERVATIVE)	2	
THOMAS P. DINAPOLI (WORKING FAMILIES)	14	
Total Votes	433	
Unrecorded	14	

#### Statement and Return Report by ED/AD General Election - 11/08/2022 Queens County



### All Parties and Independent Bodies

039/29		
PUBLIC COUNTER	432	
MANUALLY COUNTED EMERGENCY	0	
ABSENTEE / MILITARY	25	
FEDERAL	0	
AFFIDAVIT	6	
Total Ballots	463	
Less - Inapplicable Federal/Special Presidential Ballots	0	
Total Applicable Ballots	463	
THOMAS P. DINAPOLI (DEMOCRATIC)	394	
PAUL RODRIGUEZ (REPUBLICAN)	28	
PAUL RODRIGUEZ (CONSERVATIVE)	3	
THOMAS P. DINAPOLI (WORKING FAMILIES)	19	
Total Votes	444	
Unrecorded	19	
40/29	13	
	444	
PUBLIC COUNTER	414	
MANUALLY COUNTED EMERGENCY	0	
ABSENTEE / MILITARY	32	
FEDERAL	2	
AFFIDAVIT	6	
Total Ballots	454	
Less - Inapplicable Federal/Special Presidential Ballots	(2)	
Total Applicable Ballots	452	
THOMAS P. DINAPOLI (DEMOCRATIC)	397	
PAUL RODRIGUEZ (REPUBLICAN)	24	
PAUL RODRIGUEZ (CONSERVATIVE)	2	
THOMAS P. DINAPOLI (WORKING FAMILIES)	10	
Total Votes	433	
Unrecorded	19	
41/29		
PUBLIC COUNTER	344	
MANUALLY COUNTED EMERGENCY	0	
ABSENTEE / MILITARY	28	
FEDERAL	1	
AFFIDAVIT	5	
Total Ballots	378	
Less - Inapplicable Federal/Special Presidential Ballots	(1)	
Total Applicable Ballots	377	
THOMAS P. DINAPOLI (DEMOCRATIC)	313	
PAUL RODRIGUEZ (REPUBLICAN)	38	
PAUL RODRIGUEZ (CONSERVATIVE)	0	
THOMAS P. DINAPOLI (WORKING FAMILIES)	8	
Total Votes	359	
Unrecorded	18	

#### Statement and Return Report by ED/AD General Election - 11/08/2022 Queens County



#### All Parties and Independent Bodies

PUBLIC COUNTER	36
MANUALLY COUNTED EMERGENCY	0
ABSENTEE / MILITARY	2
FEDERAL	0
AFFIDAVIT	0
Total Ballots	38
Less - Inapplicable Federal/Special Presidential Ballots	0
Total Applicable Ballots	38
THOMAS P. DINAPOLI (DEMOCRATIC)	23
PAUL RODRIGUEZ (REPUBLICAN)	11
PAUL RODRIGUEZ (CONSERVATIVE)	0
THOMAS P. DINAPOLI (WORKING FAMILIES)	2
Total Votes	36
Unrecorded	2
9	
PUBLIC COUNTER	398
MANUALLY COUNTED EMERGENCY	0
ABSENTEE / MILITARY	17
FEDERAL	3
AFFIDAVIT	5
Total Ballots	423
Less - Inapplicable Federal/Special Presidential Ballots	(3)
Total Applicable Ballots	420
THOMAS P. DINAPOLI (DEMOCRATIC)	319
PAUL RODRIGUEZ (REPUBLICAN)	63
PAUL RODRIGUEZ (CONSERVATIVE)	5
THOMAS P. DINAPOLI (WORKING FAMILIES)	15
Total Votes	402
Unrecorded	18

#### Statement and Return Report by ED/AD General Election - 11/08/2022 Queens County



#### All Parties and Independent Bodies

29	
PUBLIC COUNTER	300
MANUALLY COUNTED EMERGENCY	0
ABSENTEE / MILITARY	24
FEDERAL	0
AFFIDAVIT	1
Total Ballots	325
Less - Inapplicable Federal/Special Presidential Ballots	0
Total Applicable Ballots	325
THOMAS P. DINAPOLI (DEMOCRATIC)	233
PAUL RODRIGUEZ (REPUBLICAN)	59
PAUL RODRIGUEZ (CONSERVATIVE)	2
THOMAS P. DINAPOLI (WORKING FAMILIES)	18
GABE RODRIGUEZ (WRITE-IN)	1
UNATTRIBUTABLE WRITE-IN (WRITE-IN)	1
Total Votes	314
Unrecorded	11
29	
PUBLIC COUNTER	359
MANUALLY COUNTED EMERGENCY	0
ABSENTEE / MILITARY	39
FEDERAL	0
AFFIDAVIT	9
Total Ballots	407
Less - Inapplicable Federal/Special Presidential Ballots	0
Total Applicable Ballots	407
THOMAS P. DINAPOLI (DEMOCRATIC)	290
PAUL RODRIGUEZ (REPUBLICAN)	69
PAUL RODRIGUEZ (CONSERVATIVE)	3
THOMAS P. DINAPOLI (WORKING FAMILIES)	15
Total Votes	377
Unrecorded	30

#### Statement and Return Report by ED/AD General Election - 11/08/2022 Queens County



#### All Parties and Independent Bodies

/29	
PUBLIC COUNTER	121
MANUALLY COUNTED EMERGENCY	0
ABSENTEE / MILITARY	8
FEDERAL	0
AFFIDAVIT	5
Total Ballots	134
Less - Inapplicable Federal/Special Presidential Ballots	0
Total Applicable Ballots	134_
THOMAS P. DINAPOLI (DEMOCRATIC)	103
PAUL RODRIGUEZ (REPUBLICAN)	21
PAUL RODRIGUEZ (CONSERVATIVE)	3
THOMAS P. DINAPOLI (WORKING FAMILIES)	3
UNCOUNTED WRITE-IN PER STATUTE (WRITE-IN)	1
Total Votes	131
Unrecorded	3
/29	
PUBLIC COUNTER	409
MANUALLY COUNTED EMERGENCY	0
ABSENTEE / MILITARY	21
FEDERAL	0
AFFIDAVIT	6
Total Ballots	436
Less - Inapplicable Federal/Special Presidential Ballots	0
Total Applicable Ballots	436
THOMAS P. DINAPOLI (DEMOCRATIC)	287
PAUL RODRIGUEZ (REPUBLICAN)	89
PAUL RODRIGUEZ (CONSERVATIVE)	11
THOMAS P. DINAPOLI (WORKING FAMILIES)	20
UNATTRIBUTABLE WRITE-IN (WRITE-IN)	1
Total Votes	408
Unrecorded	28

#### Statement and Return Report by ED/AD General Election - 11/08/2022 Queens County



### All Parties and Independent Bodies

048/29		
PUBLIC COUNTER	360	
MANUALLY COUNTED EMERGENCY	0	
ABSENTEE / MILITARY	19	
FEDERAL	0	
AFFIDAVIT	8	
Total Ballots	387	
Less - Inapplicable Federal/Special Presidential Ballots	0	
Total Applicable Ballots	387	
THOMAS P. DINAPOLI (DEMOCRATIC)	250	
PAUL RODRIGUEZ (REPUBLICAN)	99	
PAUL RODRIGUEZ (CONSERVATIVE)	7	
THOMAS P. DINAPOLI (WORKING FAMILIES)	16	
Total Votes	372	
Unrecorded	15	
19/29	10	
PUBLIC COUNTER	83	
MANUALLY COUNTED EMERGENCY	0	
ABSENTEE / MILITARY	5	
FEDERAL	0	
AFFIDAVIT	<u> </u>	
Total Ballots	89	
Less - Inapplicable Federal/Special Presidential Ballots	0	
Total Applicable Ballots	89	
THOMAS P. DINAPOLI (DEMOCRATIC)	65	
PAUL RODRIGUEZ (REPUBLICAN)	18	
PAUL RODRIGUEZ (CONSERVATIVE)	0	
THOMAS P. DINAPOLI (WORKING FAMILIES)	<u>5</u>	
Total Votes	84	
Unrecorded	5	
50/29	<u> </u>	
PUBLIC COUNTER	548	
MANUALLY COUNTED EMERGENCY	0	
ABSENTEE / MILITARY	69	
FEDERAL	5	
AFFIDAVIT	18	
Total Ballots	640	
Less - Inapplicable Federal/Special Presidential Ballots	(5)	
Total Applicable Ballots	635	
	492	
THOMAS P. DINAPOLI (DEMOCRATIC) PAUL RODRIGUEZ (REPUBLICAN)	90	
	90	
PAUL RODRIGUEZ (CONSERVATIVE) THOMAS B. DINAPOLL (MORKING FAMILIES)	19	
THOMAS P. DINAPOLI (WORKING FAMILIES)		
Total Votes	610	
Unrecorded	25	

#### Statement and Return Report by ED/AD General Election - 11/08/2022 **Queens County**



## All Parties and Independent Bodies

State Comptioner (Citywide), vote it		The same of the sa
1/29		
PUBLIC COUNTER	564	
MANUALLY COUNTED EMERGENCY	0	
ABSENTEE / MILITARY	21	
FEDERAL	0	
AFFIDAVIT	12	
Total Ballots	597	
Less - Inapplicable Federal/Special Presidential Ballots	0	
Total Applicable Ballots	597	
THOMAS P. DINAPOLI (DEMOCRATIC)	437	
PAUL RODRIGUEZ (REPUBLICAN)	100	
PAUL RODRIGUEZ (CONSERVATIVE)	9	
THOMAS P. DINAPOLI (WORKING FAMILIES)	18	
Total Votes	564	
Unrecorded	33	
2/29		
PUBLIC COUNTER	109	
MANUALLY COUNTED EMERGENCY	0	
ABSENTEE / MILITARY	5	
FEDERAL	0	
AFFIDAVIT	2	
Total Ballots	116	
Less - Inapplicable Federal/Special Presidential Ballots	0	
Total Applicable Ballots	116	
THOMAS P. DINAPOLI (DEMOCRATIC)	88	
PAUL RODRIGUEZ (REPUBLICAN)	12	
PAUL RODRIGUEZ (CONSERVATIVE)	0	
THOMAS P. DINAPOLI (WORKING FAMILIES)	9	
Total Votes	109	
Unrecorded	7	
3/29	·	
PUBLIC COUNTER	220	
MANUALLY COUNTED EMERGENCY	0	
ABSENTEE / MILITARY	10	
FEDERAL	0	
AFFIDAVIT	3	
Total Ballots	233	
Less - Inapplicable Federal/Special Presidential Ballots	0	
Total Applicable Ballots	233	
THOMAS P. DINAPOLI (DEMOCRATIC)	169	
PAUL RODRIGUEZ (REPUBLICAN)	52	
PAUL RODRIGUEZ (CONSERVATIVE)	4	
THOMAS P. DINAPOLI (WORKING FAMILIES)	1	
UNCOUNTED WRITE-IN PER STATUTE (WRITE-IN)	1	
Total Votes	227	
Unrecorded	6	

#### Statement and Return Report by ED/AD General Election - 11/08/2022 Queens County



### All Parties and Independent Bodies

64/29		
PUBLIC COUNTER	295	
MANUALLY COUNTED EMERGENCY	0	
ABSENTEE / MILITARY	20	
FEDERAL	1	
AFFIDAVIT	1	
Total Ballots	317	
Less - Inapplicable Federal/Special Presidential Ballots	(1)	
Total Applicable Ballots	316	
THOMAS P. DINAPOLI (DEMOCRATIC)	203	
PAUL RODRIGUEZ (REPUBLICAN)	89	
PAUL RODRIGUEZ (CONSERVATIVE)	3	
THOMAS P. DINAPOLI (WORKING FAMILIES)	9	
Total Votes	304	
Unrecorded	12	
5/29	<del>_</del>	
PUBLIC COUNTER	313	
MANUALLY COUNTED EMERGENCY	0	
ABSENTEE / MILITARY	16	
FEDERAL	0	
AFFIDAVIT	3	
Total Ballots	332	
Less - Inapplicable Federal/Special Presidential Ballots	0	
Total Applicable Ballots	332	
THOMAS P. DINAPOLI (DEMOCRATIC)	240	
PAUL RODRIGUEZ (REPUBLICAN)	70	
PAUL RODRIGUEZ (CONSERVATIVE)	1	
THOMAS P. DINAPOLI (WORKING FAMILIES)	9	
WILLIAM K. SCHMIDT (WRITE-IN)	1	
Total Votes	321	
Unrecorded		
6/29		
PUBLIC COUNTER	356	
MANUALLY COUNTED EMERGENCY	0	
ABSENTEE / MILITARY	29	
FEDERAL	0	
AFFIDAVIT	5	
Total Ballots	390	
Less - Inapplicable Federal/Special Presidential Ballots	0	
Total Applicable Ballots	390	
THOMAS P. DINAPOLI (DEMOCRATIC)	327	
PAUL RODRIGUEZ (REPUBLICAN)	31	
PAUL RODRIGUEZ (CONSERVATIVE)	2	
THOMAS P. DINAPOLI (WORKING FAMILIES)	7	
Total Votes	367	
Unrecorded	23	

#### Statement and Return Report by ED/AD General Election - 11/08/2022 Queens County



### All Parties and Independent Bodies

57/29		
PUBLIC COUNTER	196	
MANUALLY COUNTED EMERGENCY	0	
ABSENTEE / MILITARY	20	
FEDERAL	0	
AFFIDAVIT	2	
Total Ballots	218	
Less - Inapplicable Federal/Special Presidential Ballots	0	
Total Applicable Ballots	218	
THOMAS P. DINAPOLI (DEMOCRATIC)	185	
PAUL RODRIGUEZ (REPUBLICAN)	22	
PAUL RODRIGUEZ (CONSERVATIVE)	2	
THOMAS P. DINAPOLI (WORKING FAMILIES)	6	
Total Votes	215	
Unrecorded	3	
58/29	ŭ .	
PUBLIC COUNTER	474	
MANUALLY COUNTED EMERGENCY	0	
ABSENTEE / MILITARY	23	
FEDERAL	0	
AFFIDAVIT	6	
Total Ballots	503	
Less - Inapplicable Federal/Special Presidential Ballots	0	
Total Applicable Ballots	503	
THOMAS P. DINAPOLI (DEMOCRATIC)	371	
PAUL RODRIGUEZ (REPUBLICAN)	96	
PAUL RODRIGUEZ (CONSERVATIVE)	6	
THOMAS P. DINAPOLI (WORKING FAMILIES)	17	
Total Votes	490	
Unrecorded	13	
59/29	.,	
PUBLIC COUNTER	189	
MANUALLY COUNTED EMERGENCY	0	
ABSENTEE / MILITARY	20	
FEDERAL	0	
AFFIDAVIT	1	
Total Ballots	210	
Less - Inapplicable Federal/Special Presidential Ballots	0	
Total Applicable Ballots	210	
THOMAS P. DINAPOLI (DEMOCRATIC)	154	
PAUL RODRIGUEZ (REPUBLICAN)	43	
PAUL RODRIGUEZ (CONSERVATIVE)	3	
THOMAS P. DINAPOLI (WORKING FAMILIES)	4	
Total Votes	204	
Unrecorded	6	

#### Statement and Return Report by ED/AD General Election - 11/08/2022 **Queens County**



## All Parties and Independent Bodies

	The same of the sa
386	
0	
30	
0	
1	
417	
0	
417	
304	
80	
7	
14	
405	
12	
30	
0	
1	
0	
0	
31	
0	
31_	
29	
1	
0	
1	
31	
401	
0	
17	
1	
4	
423	
(1)	
422	
316	
400	
	0 30 0 1 417 0 417 304 80 7 14 405 12  30 0 1 0 31 0 31 29 1 0 31 31 31 401 423 (1) 422 316 73 8 3

#### Statement and Return Report by ED/AD General Election - 11/08/2022 Queens County





State Comptroller (Citywide), vote for 1

200/29 COMBINED into: 024/29

201/29 COMBINED into: 001/29

#### Statement and Return Report by ED/AD General Election - 11/08/2022 Queens County



### All Parties and Independent Bodies

01/30		
PUBLIC COUNTER	384	
MANUALLY COUNTED EMERGENCY	0	
ABSENTEE / MILITARY	23	
FEDERAL	1	
AFFIDAVIT	4	
Total Ballots	412	
Less - Inapplicable Federal/Special Presidential Ballots	(1)	
Total Applicable Ballots	411	
THOMAS P. DINAPOLI (DEMOCRATIC)	108	
PAUL RODRIGUEZ (REPUBLICAN)	261	
PAUL RODRIGUEZ (CONSERVATIVE)	29	
THOMAS P. DINAPOLI (WORKING FAMILIES)	6	
Total Votes	404	
Unrecorded	7	
2/30	,	
PUBLIC COUNTER	789	
MANUALLY COUNTED EMERGENCY	0	
ABSENTEE / MILITARY	47	
FEDERAL	<u></u>	
AFFIDAVIT	3	
Total Ballots	840	
Less - Inapplicable Federal/Special Presidential Ballots	(1)	
Total Applicable Ballots	839	
THOMAS P. DINAPOLI (DEMOCRATIC)	244	
PAUL RODRIGUEZ (REPUBLICAN)	519	
PAUL RODRIGUEZ (CONSERVATIVE)	39	
THOMAS P. DINAPOLI (WORKING FAMILIES)	22	
JOE BURROW (WRITE-IN)	1	
Total Votes	825	
Unrecorded	14	
3/30	14	
PUBLIC COUNTER	572	
MANUALLY COUNTED EMERGENCY	0	
ABSENTEE / MILITARY	22	
FEDERAL	0	
AFFIDAVIT	5	
Total Ballots	<u></u>	
Less - Inapplicable Federal/Special Presidential Ballots	0	
Total Applicable Ballots	599	
THOMAS P. DINAPOLI (DEMOCRATIC)	161	
PAUL RODRIGUEZ (REPUBLICAN)	374	
PAUL RODRIGUEZ (CONSERVATIVE)	28	
THOMAS P. DINAPOLI (WORKING FAMILIES)	16	
Total Votes	579	
Unrecorded	20	

#### Statement and Return Report by ED/AD General Election - 11/08/2022 Queens County



## All Parties and Independent Bodies

04/30		
PUBLIC COUNTER	336	
MANUALLY COUNTED EMERGENCY	0	
ABSENTEE / MILITARY	13	
FEDERAL	1	
AFFIDAVIT	2	
Total Ballots	352	
Less - Inapplicable Federal/Special Presidential Ballots	(1)	
Total Applicable Ballots	351	
THOMAS P. DINAPOLI (DEMOCRATIC)	89	
PAUL RODRIGUEZ (REPUBLICAN)	230	
PAUL RODRIGUEZ (CONSERVATIVE)	12	
THOMAS P. DINAPOLI (WORKING FAMILIES)	10	
Total Votes	341	
Unrecorded	10	
05/30		
PUBLIC COUNTER	525	
MANUALLY COUNTED EMERGENCY	0	
ABSENTEE / MILITARY	36	
FEDERAL	1	
AFFIDAVIT	0	
Total Ballots	562	
Less - Inapplicable Federal/Special Presidential Ballots	(1)	
Total Applicable Ballots	561	
THOMAS P. DINAPOLI (DEMOCRATIC)	203	
PAUL RODRIGUEZ (REPUBLICAN)	300	
PAUL RODRIGUEZ (CONSERVATIVE)	16	
THOMAS P. DINAPOLI (WORKING FAMILIES)	24	
Total Votes	543	
Unrecorded	18	
06/30		
PUBLIC COUNTER	438	
MANUALLY COUNTED EMERGENCY	0	
ABSENTEE / MILITARY	14	
FEDERAL	3	
AFFIDAVIT	7	
Total Ballots	462	
Less - Inapplicable Federal/Special Presidential Ballots	(3)	
Total Applicable Ballots	459	
THOMAS P. DINAPOLI (DEMOCRATIC)	173	
PAUL RODRIGUEZ (REPUBLICAN)	224	
PAUL RODRIGUEZ (CONSERVATIVE)	28	
THOMAS P. DINAPOLI (WORKING FAMILIES)	14	
Total Votes	439	
Unrecorded	20	

#### Statement and Return Report by ED/AD General Election - 11/08/2022 Queens County



State Comptroller (Citywide), vote for	OI I	A Old March
17/30		
PUBLIC COUNTER	231	
MANUALLY COUNTED EMERGENCY	0	
ABSENTEE / MILITARY	23	
FEDERAL	1	
AFFIDAVIT	2	
Total Ballots	257	
Less - Inapplicable Federal/Special Presidential Ballots	(1)	
Total Applicable Ballots	256	
THOMAS P. DINAPOLI (DEMOCRATIC)	102	
PAUL RODRIGUEZ (REPUBLICAN)	132	
PAUL RODRIGUEZ (CONSERVATIVE)	5	
THOMAS P. DINAPOLI (WORKING FAMILIES)	9	
Total Votes	248	
Unrecorded	8	
08/30	<u>-</u>	
PUBLIC COUNTER	500	
MANUALLY COUNTED EMERGENCY	0	
ABSENTEE / MILITARY	29	
FEDERAL	0	
AFFIDAVIT	5	
Total Ballots	534	
Less - Inapplicable Federal/Special Presidential Ballots	0	
Total Applicable Ballots	534	
THOMAS P. DINAPOLI (DEMOCRATIC)	201	
PAUL RODRIGUEZ (REPUBLICAN)	270	
PAUL RODRIGUEZ (CONSERVATIVE)	18	
THOMAS P. DINAPOLI (WORKING FAMILIES)	24	
Total Votes	513	
Unrecorded	21	
19/30	<del>-</del> ·	
PUBLIC COUNTER	297	
MANUALLY COUNTED EMERGENCY	0	
ABSENTEE / MILITARY	17	
FEDERAL	3	
AFFIDAVIT	8	
Total Ballots	325	
Less - Inapplicable Federal/Special Presidential Ballots	(3)	
Total Applicable Ballots	322	
THOMAS P. DINAPOLI (DEMOCRATIC)	137	
PAUL RODRIGUEZ (REPUBLICAN)	157	
PAUL RODRIGUEZ (CONSERVATIVE)	133	
THOMAS P. DINAPOLI (WORKING FAMILIES)	15	
Total Votes	318	
Unrecorded	4	

#### Statement and Return Report by ED/AD General Election - 11/08/2022 Queens County



#### All Parties and Independent Bodies

10/30	
PUBLIC COUNTER	549
MANUALLY COUNTED EMERGENCY	0
ABSENTEE / MILITARY	48
FEDERAL	5
AFFIDAVIT	4
Total Ballots	606
Less - Inapplicable Federal/Special Presidential Ballots	(5)
Total Applicable Ballots	601
THOMAS P. DINAPOLI (DEMOCRATIC)	238
PAUL RODRIGUEZ (REPUBLICAN)	294
PAUL RODRIGUEZ (CONSERVATIVE)	30
THOMAS P. DINAPOLI (WORKING FAMILIES)	27
SUSAN LEE (WRITE-IN)	1
Total Votes	590
Unrecorded	11
/30	
PUBLIC COUNTER	343
MANUALLY COUNTED EMERGENCY	0
ABSENTEE / MILITARY	21
FEDERAL	1
AFFIDAVIT	6
Total Ballots	371
Less - Inapplicable Federal/Special Presidential Ballots	(1)
Total Applicable Ballots	370
THOMAS P. DINAPOLI (DEMOCRATIC)	185
PAUL RODRIGUEZ (REPUBLICAN)	133
PAUL RODRIGUEZ (CONSERVATIVE)	20
THOMAS P. DINAPOLI (WORKING FAMILIES)	25
THOMAS SUDZZI (WRITE-IN)	1
Total Votes	364
Unrecorded	6

#### Statement and Return Report by ED/AD General Election - 11/08/2022 Queens County



### All Parties and Independent Bodies

12/30		
PUBLIC COUNTER	173	
MANUALLY COUNTED EMERGENCY	0	
ABSENTEE / MILITARY	10	
FEDERAL	0	
AFFIDAVIT	1	
Total Ballots	184	
Less - Inapplicable Federal/Special Presidential Ballots	0	
Total Applicable Ballots	184	
THOMAS P. DINAPOLI (DEMOCRATIC)	102	
PAUL RODRIGUEZ (REPUBLICAN)	59	
PAUL RODRIGUEZ (CONSERVATIVE)	5	
THOMAS P. DINAPOLI (WORKING FAMILIES)	6	
Total Votes	172	
Unrecorded	12	
13/30	12	
PUBLIC COUNTER	764	
MANUALLY COUNTED EMERGENCY	761	
	0	
ABSENTEE / MILITARY FEDERAL	<u>26</u> 1	
AFFIDAVIT	9	
	797	
Total Ballots Less - Inapplicable Federal/Special Presidential Ballots	(1)	
Total Applicable Ballots	796	
THOMAS P. DINAPOLI (DEMOCRATIC)	439	
PAUL RODRIGUEZ (REPUBLICAN)	269	
PAUL RODRIGUEZ (CONSERVATIVE)	23 42	
THOMAS P. DINAPOLI (WORKING FAMILIES)		
Total Votes	773	
Unrecorded	23	
14/30		
PUBLIC COUNTER	59	
MANUALLY COUNTED EMERGENCY	0	
ABSENTEE / MILITARY	4	
FEDERAL	0	
AFFIDAVIT	0	
Total Ballots Less - Inapplicable Federal/Special Presidential Ballots	<b>63</b>	
	63	
Total Applicable Ballots		
THOMAS P. DINAPOLI (DEMOCRATIC)	30	
PAUL RODRIGUEZ (REPUBLICAN)	20	
PAUL RODRIGUEZ (CONSERVATIVE)	1	
THOMAS P. DINAPOLI (WORKING FAMILIES)	9	
Total Votes	60	

#### Statement and Return Report by ED/AD General Election - 11/08/2022 Queens County



	The same of the sa
49	
0	
8	
0	
3	
60	
0	
60	
30	
1	
2	
57	
3	
487	
0	
37	
1	
7	
532	
(1)	
531	
268	
19	
29	
516	
-	
124	
0	
6	
0	
1	
131	
0	
131	
 54	
	0 8 0 3 60 0 60 30 24 1 2 57 3 3 487 0 37 1 7 532 (1) 531 268 200 19 29 516 15

#### Statement and Return Report by ED/AD General Election - 11/08/2022 Queens County



State Comptroller (Citywide), vote to	01 1	The same of the sa
30		
PUBLIC COUNTER	28	
MANUALLY COUNTED EMERGENCY	0	
ABSENTEE / MILITARY	1	
FEDERAL	0	
AFFIDAVIT	4	
Total Ballots	33	
Less - Inapplicable Federal/Special Presidential Ballots	0	
Total Applicable Ballots	33	
THOMAS P. DINAPOLI (DEMOCRATIC)	18	
PAUL RODRIGUEZ (REPUBLICAN)	8	
PAUL RODRIGUEZ (CONSERVATIVE)	3	
THOMAS P. DINAPOLI (WORKING FAMILIES)	4	
Total Votes	33	
0 COMBINED into: 018/30		
0		
PUBLIC COUNTER	263	
MANUALLY COUNTED EMERGENCY	0	
ABSENTEE / MILITARY	18	
FEDERAL	2	
AFFIDAVIT	0	
Total Ballots	283	
Less - Inapplicable Federal/Special Presidential Ballots	(2)	
Total Applicable Ballots	281	
THOMAS P. DINAPOLI (DEMOCRATIC)	160	
PAUL RODRIGUEZ (REPUBLICAN)	66	
PAUL RODRIGUEZ (CONSERVATIVE)	8	
THOMAS P. DINAPOLI (WORKING FAMILIES)	34	
Total Votes	268	
Unrecorded	13	
60	10	
PUBLIC COUNTER	527	
MANUALLY COUNTED EMERGENCY	0	
ABSENTEE / MILITARY	26	
FEDERAL	7	
AFFIDAVIT	6	
Total Ballots	566	
Less - Inapplicable Federal/Special Presidential Ballots	(7)	
Total Applicable Ballots	559	
THOMAS P. DINAPOLI (DEMOCRATIC)	311	
PAUL RODRIGUEZ (REPUBLICAN)	149	
PAUL RODRIGUEZ (CONSERVATIVE)	12	
THOMAS P. DINAPOLI (WORKING FAMILIES)	59	
UNATTRIBUTABLE WRITE-IN (WRITE-IN)	2	
Total Votes	533	
Unrecorded	26	

Unrecorded

#### Statement and Return Report by ED/AD General Election - 11/08/2022 Queens County



12/1/2022	2 2:25:58PM All Parties and Independent Bodies State Comptroller (Citywide), vote for 1		T P OF WES
022/30			- Committee
	PUBLIC COUNTER	541	
	MANUALLY COUNTED EMERGENCY	0	
	ABSENTEE / MILITARY	22	
	FEDERAL	6	
	AFFIDAVIT	9	
	Total Ballots	578	
	Less - Inapplicable Federal/Special Presidential Ballots	(6)	
	Total Applicable Ballots	572	
	THOMAS P. DINAPOLI (DEMOCRATIC)	319	
	PAUL RODRIGUEZ (REPUBLICAN)	161	
	PAUL RODRIGUEZ (CONSERVATIVE)	12	
	THOMAS P. DINAPOLI (WORKING FAMILIES)	61	
	MICHAEL MAYE (WRITE-IN)	1	
	Total Votes	554	
	Unrecorded	18	
023/30			
	PUBLIC COUNTER	248	
	MANUALLY COUNTED EMERGENCY	0	
	ABSENTEE / MILITARY	10	
	FEDERAL	0	
	AFFIDAVIT	4	
	Total Ballots	262	
	Less - Inapplicable Federal/Special Presidential Ballots	0	
	Total Applicable Ballots	262	
	THOMAS P. DINAPOLI (DEMOCRATIC)	154	
	PAUL RODRIGUEZ (REPUBLICAN)	75	
	PAUL RODRIGUEZ (CONSERVATIVE)	5	
	THOMAS P. DINAPOLI (WORKING FAMILIES)	21	
	Total Votes	255	
	Unrecorded	7	
024/30			
	PUBLIC COUNTER	421	
	MANUALLY COUNTED EMERGENCY	0	
	ABSENTEE / MILITARY	34	
	FEDERAL	0	
	AFFIDAVIT	7	
	Total Ballots	462	
	Less - Inapplicable Federal/Special Presidential Ballots	0	
	Total Applicable Ballots	462	
	THOMAS P. DINAPOLI (DEMOCRATIC)	258	
	PAUL RODRIGUEZ (REPUBLICAN)	132	
	PAUL RODRIGUEZ (CONSERVATIVE)	11	
	THOMAS P. DINAPOLI (WORKING FAMILIES)	44	
	Total Votes	445	

17

#### Statement and Return Report by ED/AD General Election - 11/08/2022 Queens County



#### All Parties and Independent Bodies

025/30	
PUBLIC COUNTER	369
MANUALLY COUNTED EMERGENCY	0
ABSENTEE / MILITARY	15
FEDERAL	0
AFFIDAVIT	7
Total Ballots	391
Less - Inapplicable Federal/Special Presidential Ballots	0
Total Applicable Ballots	391
THOMAS P. DINAPOLI (DEMOCRATIC)	237
PAUL RODRIGUEZ (REPUBLICAN)	107
PAUL RODRIGUEZ (CONSERVATIVE)	2
THOMAS P. DINAPOLI (WORKING FAMILIES)	29
UNCOUNTED WRITE-IN PER STATUTE (WRITE-IN)	1
Total Votes	376
Unrecorded	15
26/30 COMBINED into: 032/30	
27/30	
PUBLIC COUNTER	408
MANUALLY COUNTED EMERGENCY	0
ABSENTEE / MILITARY	29
FEDERAL	2
AFFIDAVIT	1
Total Ballots	440
Less - Inapplicable Federal/Special Presidential Ballots	(2)
Total Applicable Ballots	438
THOMAS P. DINAPOLI (DEMOCRATIC)	194
PAUL RODRIGUEZ (REPUBLICAN)	186
PAUL RODRIGUEZ (CONSERVATIVE)	18
THOMAS P. DINAPOLI (WORKING FAMILIES)	19
Total Votes	417
Unrecorded	21

#### Statement and Return Report by ED/AD General Election - 11/08/2022 Queens County



143	
0	
3	
1	
0	
147	
(1)	
146	
83	
50	
5	
5	
143	
3	
53	
0	
4	
0	
0	
57	
0	
57	
36	
1	
2	
501	
1	
8	
528	
(1)	
527	
12	
16	
28 <b>517</b>	
	0 3 1 0 147 (1) 146 83 50 5 5 143 3  53 0 4 0 0 57 0 57 0 57 2 55 2 501 0 18 1 2 555 2

#### Statement and Return Report by ED/AD General Election - 11/08/2022 **Queens County**



## All Parties and Independent Bodies

031/30		Vanimus*
PUBLIC COUNTER	423	
MANUALLY COUNTED EMERGENCY	0	
ABSENTEE / MILITARY	25	
FEDERAL	0	
AFFIDAVIT	3	
Total Ballots	451	
Less - Inapplicable Federal/Special Presidential Ballots	0	
Total Applicable Ballots	451	
THOMAS P. DINAPOLI (DEMOCRATIC)	224	
PAUL RODRIGUEZ (REPUBLICAN)	169	
PAUL RODRIGUEZ (CONSERVATIVE)	13	
THOMAS P. DINAPOLI (WORKING FAMILIES)	23	
MARK BIBLIS (WRITE-IN)	1	
Total Votes	430	
Unrecorded	21	
32/30		
PUBLIC COUNTER	49	
MANUALLY COUNTED EMERGENCY	0	
ABSENTEE / MILITARY	5	
FEDERAL	0	
AFFIDAVIT	1	
Total Ballots		
Less - Inapplicable Federal/Special Presidential Ballots	0	
Total Applicable Ballots	55	
THOMAS P. DINAPOLI (DEMOCRATIC)	25	
PAUL RODRIGUEZ (REPUBLICAN)	25	
PAUL RODRIGUEZ (CONSERVATIVE)	1	
THOMAS P. DINAPOLI (WORKING FAMILIES)	3	
Total Votes	54	
Unrecorded	1	
33/30		
PUBLIC COUNTER	267	
MANUALLY COUNTED EMERGENCY	0	
ABSENTEE / MILITARY	18	
FEDERAL	1	
AFFIDAVIT	1	
Total Ballots	287	
Less - Inapplicable Federal/Special Presidential Ballots	(1)	
Total Applicable Ballots	286	
THOMAS P. DINAPOLI (DEMOCRATIC)	151	
PAUL RODRIGUEZ (REPUBLICAN)	95	
PAUL RODRIGUEZ (CONSERVATIVE)	6	
THOMAS P. DINAPOLI (WORKING FAMILIES)	21	
Total Votes	273	
Unrecorded	13	

#### Statement and Return Report by ED/AD General Election - 11/08/2022 Queens County



## All Parties and Independent Bodies

State Comptroller	(Citywide)	, vote	for 1
-------------------	------------	--------	-------

211 0	
0	
15	
1	
1	
228	
(1)	
227	
88	
7	
218	
<u>433</u>	
20	
100	
279	
179	
15	
24	
1	
	1 228 (1) 227 88 81 117 6 7 218 9  433 0 31 3 16 483 (3) 480 273 142 12 33 460 20  468 0 33 1 1 0 512 (1) 511 279 179 15 24

#### Statement and Return Report by ED/AD General Election - 11/08/2022 **Queens County**



## All Parties and Independent Bodies

37/30		
PUBLIC COUNTER	280	
MANUALLY COUNTED EMERGENCY	0	
ABSENTEE / MILITARY	21	
FEDERAL	1	
AFFIDAVIT	3	
Total Ballots	305	
Less - Inapplicable Federal/Special Presidential Ballots	(1)	
Total Applicable Ballots	304	
THOMAS P. DINAPOLI (DEMOCRATIC)	176	
PAUL RODRIGUEZ (REPUBLICAN)	92	
PAUL RODRIGUEZ (CONSERVATIVE)	6	
THOMAS P. DINAPOLI (WORKING FAMILIES)	14	
Total Votes	288	
Unrecorded	16	
38/30		
PUBLIC COUNTER	316	
MANUALLY COUNTED EMERGENCY	0	
ABSENTEE / MILITARY	18	
FEDERAL	<u></u>	
AFFIDAVIT	4	
Total Ballots	339	
Less - Inapplicable Federal/Special Presidential Ballots	(1)	
Total Applicable Ballots	338	
THOMAS P. DINAPOLI (DEMOCRATIC)	176	
PAUL RODRIGUEZ (REPUBLICAN)	124	
PAUL RODRIGUEZ (CONSERVATIVE)	7	
THOMAS P. DINAPOLI (WORKING FAMILIES)	18	
Total Votes	325	
Unrecorded	13	
39/30		
PUBLIC COUNTER	319	
MANUALLY COUNTED EMERGENCY	0	
ABSENTEE / MILITARY	19	
FEDERAL	1	
AFFIDAVIT	5	
Total Ballots	344	
Less - Inapplicable Federal/Special Presidential Ballots	(1)	
Total Applicable Ballots	343	
THOMAS P. DINAPOLI (DEMOCRATIC)	169	
PAUL RODRIGUEZ (REPUBLICAN)	131	
PAUL RODRIGUEZ (CONSERVATIVE)	6	
THOMAS P. DINAPOLI (WORKING FAMILIES)	17	
Total Votes	323	
Unrecorded	20	

## Statement and Return Report by ED/AD General Election - 11/08/2022 **Queens County**



# All Parties and Independent Bodies

40/30		
PUBLIC COUNTER	391	
MANUALLY COUNTED EMERGENCY	0	
ABSENTEE / MILITARY	28	
FEDERAL	3	
AFFIDAVIT	5	
Total Ballots	427	
Less - Inapplicable Federal/Special Presidential Ballots	(3)	
Total Applicable Ballots	424	
THOMAS P. DINAPOLI (DEMOCRATIC)	234	
PAUL RODRIGUEZ (REPUBLICAN)	130	
PAUL RODRIGUEZ (CONSERVATIVE)	10	
THOMAS P. DINAPOLI (WORKING FAMILIES)	28	
Total Votes	402	
Unrecorded	22	
41/30		
PUBLIC COUNTER	384	
MANUALLY COUNTED EMERGENCY	0	
ABSENTEE / MILITARY	21	
FEDERAL	1	
AFFIDAVIT	5	
Total Ballots	411	
Less - Inapplicable Federal/Special Presidential Ballots	(1)	
Total Applicable Ballots	410	
THOMAS P. DINAPOLI (DEMOCRATIC)	238	
PAUL RODRIGUEZ (REPUBLICAN)	117	
PAUL RODRIGUEZ (CONSERVATIVE)	12	
THOMAS P. DINAPOLI (WORKING FAMILIES)	31	
Total Votes	398	
Unrecorded	12	
42/30		
PUBLIC COUNTER	263	
MANUALLY COUNTED EMERGENCY	0	
ABSENTEE / MILITARY	11	
FEDERAL	0	
AFFIDAVIT	7	
Total Ballots	281	
Less - Inapplicable Federal/Special Presidential Ballots	0	
Total Applicable Ballots	281	
THOMAS P. DINAPOLI (DEMOCRATIC)	181	
PAUL RODRIGUEZ (REPUBLICAN)	64	
PAUL RODRIGUEZ (CONSERVATIVE)	6	
THOMAS P. DINAPOLI (WORKING FAMILIES)	22	
Total Votes	273	
Unrecorded	8	

## Statement and Return Report by ED/AD General Election - 11/08/2022 **Queens County**



# All Parties and Independent Bodies

100		
43/30		
PUBLIC COUNTER	323	
MANUALLY COUNTED EMERGENCY	0	
ABSENTEE / MILITARY	11	
FEDERAL	1	
AFFIDAVIT	3	
Total Ballots	338	
Less - Inapplicable Federal/Special Presidential Ballots	(1)	
Total Applicable Ballots	337	
THOMAS P. DINAPOLI (DEMOCRATIC)	178	
PAUL RODRIGUEZ (REPUBLICAN)	80	
PAUL RODRIGUEZ (CONSERVATIVE)	9	
THOMAS P. DINAPOLI (WORKING FAMILIES)	64	
UNATTRIBUTABLE WRITE-IN (WRITE-IN)	1	
Total Votes	332	
Unrecorded	5	
14/30	-	
PUBLIC COUNTER	12	
MANUALLY COUNTED EMERGENCY	0	
ABSENTEE / MILITARY	3	
FEDERAL	0	
AFFIDAVIT	0	
Total Ballots	15	
Less - Inapplicable Federal/Special Presidential Ballots	0	
Total Applicable Ballots	15	
THOMAS P. DINAPOLI (DEMOCRATIC)	10	
PAUL RODRIGUEZ (REPUBLICAN)	5	
PAUL RODRIGUEZ (CONSERVATIVE)	0	
THOMAS P. DINAPOLI (WORKING FAMILIES)	0	
Total Votes	15	
	13	
5/30		
PUBLIC COUNTER	312	
MANUALLY COUNTED EMERGENCY	0	
ABSENTEE / MILITARY	27	
FEDERAL	0	
AFFIDAVIT	8	
Total Ballots	347	
Less - Inapplicable Federal/Special Presidential Ballots	0	
Total Applicable Ballots	347	
THOMAS P. DINAPOLI (DEMOCRATIC)	226	
PAUL RODRIGUEZ (REPUBLICAN)	79	
PAUL RODRIGUEZ (CONSERVATIVE)	8	
THOMAS P. DINAPOLI (WORKING FAMILIES)	25	
Total Votes	338	
Unrecorded	9	

## Statement and Return Report by ED/AD General Election - 11/08/2022 **Queens County**



# All Parties and Independent Bodies

046/30		- Canada
PUBLIC COUNTER	418	
MANUALLY COUNTED EMERGENCY	0	
ABSENTEE / MILITARY	16	
FEDERAL	2	
AFFIDAVIT	7	
Total Ballots	443	
Less - Inapplicable Federal/Special Presidential Ballots	(2)	
Total Applicable Ballots	441	
THOMAS P. DINAPOLI (DEMOCRATIC)	234	
PAUL RODRIGUEZ (REPUBLICAN)	151	
PAUL RODRIGUEZ (CONSERVATIVE)	5	
THOMAS P. DINAPOLI (WORKING FAMILIES)	31	
MICHAEL BLOOMBERG (WRITE-IN)	1	
Total Votes	422	
Unrecorded	19	
47/30	.,,	
PUBLIC COUNTER	263	
MANUALLY COUNTED EMERGENCY	0	
ABSENTEE / MILITARY	15	
FEDERAL	0	
AFFIDAVIT	4	
Total Ballots	282	
Less - Inapplicable Federal/Special Presidential Ballots	0	
Total Applicable Ballots	282	
THOMAS P. DINAPOLI (DEMOCRATIC)	158	
PAUL RODRIGUEZ (REPUBLICAN)	79	
PAUL RODRIGUEZ (CONSERVATIVE)	5	
THOMAS P. DINAPOLI (WORKING FAMILIES)	35	
Total Votes	277	
Unrecorded		
48/30		
PUBLIC COUNTER	208	
MANUALLY COUNTED EMERGENCY	0	
ABSENTEE / MILITARY	10	
FEDERAL	0	
AFFIDAVIT	1	
Total Ballots	219	
Less - Inapplicable Federal/Special Presidential Ballots	0	
Total Applicable Ballots	219	
THOMAS P. DINAPOLI (DEMOCRATIC)	121	
PAUL RODRIGUEZ (REPUBLICAN)	64	
PAUL RODRIGUEZ (REPUBLICAN) PAUL RODRIGUEZ (CONSERVATIVE)	10	
THOMAS P. DINAPOLI (WORKING FAMILIES)	22	
Total Votes	217	
Unrecorded	2	

## Statement and Return Report by ED/AD General Election - 11/08/2022 Queens County



#### All Parties and Independent Bodies

/30	
PUBLIC COUNTER	670
MANUALLY COUNTED EMERGENCY	0
ABSENTEE / MILITARY	29
FEDERAL	1
AFFIDAVIT	8
Total Ballots	708
Less - Inapplicable Federal/Special Presidential Ballots	(1)
Total Applicable Ballots	707
THOMAS P. DINAPOLI (DEMOCRATIC)	406
PAUL RODRIGUEZ (REPUBLICAN)	191
PAUL RODRIGUEZ (CONSERVATIVE)	15
THOMAS P. DINAPOLI (WORKING FAMILIES)	78
UNATTRIBUTABLE WRITE-IN (WRITE-IN)	2
Total Votes	692
Unrecorded	15
0	
PUBLIC COUNTER	435
MANUALLY COUNTED EMERGENCY	0
ABSENTEE / MILITARY	41
FEDERAL	1
AFFIDAVIT	10
Total Ballots	487
Less - Inapplicable Federal/Special Presidential Ballots	(1)
Total Applicable Ballots	486
THOMAS P. DINAPOLI (DEMOCRATIC)	261
PAUL RODRIGUEZ (REPUBLICAN)	150
PAUL RODRIGUEZ (CONSERVATIVE)	15
THOMAS P. DINAPOLI (WORKING FAMILIES)	48
UNATTRIBUTABLE WRITE-IN (WRITE-IN)	1
Total Votes	475
Unrecorded	11

## Statement and Return Report by ED/AD General Election - 11/08/2022 Queens County



State Comptioner (Citywide), vote i	<del></del>	Common Survey of the Common Su
//30		
PUBLIC COUNTER	391	
MANUALLY COUNTED EMERGENCY	0	
ABSENTEE / MILITARY	29	
FEDERAL	0	
AFFIDAVIT	7	
Total Ballots	427	
Less - Inapplicable Federal/Special Presidential Ballots	0	
Total Applicable Ballots	427	
THOMAS P. DINAPOLI (DEMOCRATIC)	219	
PAUL RODRIGUEZ (REPUBLICAN)	129	
PAUL RODRIGUEZ (CONSERVATIVE)	7	
THOMAS P. DINAPOLI (WORKING FAMILIES)	67	
Total Votes	422	
Unrecorded	5	
2/30		
PUBLIC COUNTER	305	
MANUALLY COUNTED EMERGENCY	0	
ABSENTEE / MILITARY	17	
FEDERAL	3	
AFFIDAVIT	2	
Total Ballots	327	
Less - Inapplicable Federal/Special Presidential Ballots	(3)	
Total Applicable Ballots	324	
THOMAS P. DINAPOLI (DEMOCRATIC)	188	
PAUL RODRIGUEZ (REPUBLICAN)	93	
PAUL RODRIGUEZ (CONSERVATIVE)	9	
THOMAS P. DINAPOLI (WORKING FAMILIES)	25	
UNCOUNTED WRITE-IN PER STATUTE (WRITE-IN)	1	
Total Votes	316	
Unrecorded	8	
/30	<u> </u>	
PUBLIC COUNTER	273	
MANUALLY COUNTED EMERGENCY	0	
ABSENTEE / MILITARY	19	
FEDERAL	0	
AFFIDAVIT	4	
Total Ballots	296	
Less - Inapplicable Federal/Special Presidential Ballots	0	
Total Applicable Ballots	296	
THOMAS P. DINAPOLI (DEMOCRATIC)	161	
PAUL RODRIGUEZ (REPUBLICAN)	91	
PAUL RODRIGUEZ (CONSERVATIVE)	12	
THOMAS P. DINAPOLI (WORKING FAMILIES)	25	
Total Votes	289	
Unrecorded	7	

## Statement and Return Report by ED/AD General Election - 11/08/2022 Queens County



## All Parties and Independent Bodies

State Comptioner (Citywide), vote in		O Common of the
54/30		
PUBLIC COUNTER	177	
MANUALLY COUNTED EMERGENCY	0	
ABSENTEE / MILITARY	11	
FEDERAL	3	
AFFIDAVIT	2	
Total Ballots	193	
Less - Inapplicable Federal/Special Presidential Ballots	(3)	
Total Applicable Ballots	190	
THOMAS P. DINAPOLI (DEMOCRATIC)	111	
PAUL RODRIGUEZ (REPUBLICAN)	46	
PAUL RODRIGUEZ (CONSERVATIVE)	9	
THOMAS P. DINAPOLI (WORKING FAMILIES)	18	
Total Votes	184	
Unrecorded	6	
55/30	-	
PUBLIC COUNTER	300	
MANUALLY COUNTED EMERGENCY	0	
ABSENTEE / MILITARY	19	
FEDERAL	0	
AFFIDAVIT	3	
Total Ballots	322	
Less - Inapplicable Federal/Special Presidential Ballots	0	
Total Applicable Ballots	322	
THOMAS P. DINAPOLI (DEMOCRATIC)	166	
PAUL RODRIGUEZ (REPUBLICAN)	104	
PAUL RODRIGUEZ (CONSERVATIVE)	9	
THOMAS P. DINAPOLI (WORKING FAMILIES)	29	
UNATTRIBUTABLE WRITE-IN (WRITE-IN)	1	
Total Votes	309	
Unrecorded	13	
66/30	13	
PUBLIC COUNTER	305	
MANUALLY COUNTED EMERGENCY	0	
ABSENTEE / MILITARY	22	
FEDERAL	1	
AFFIDAVIT	9	
Total Ballots	337	
Less - Inapplicable Federal/Special Presidential Ballots	(1)	
Total Applicable Ballots	336	
THOMAS P. DINAPOLI (DEMOCRATIC)	187	
PAUL RODRIGUEZ (REPUBLICAN)	102	
PAUL RODRIGUEZ (CONSERVATIVE)	5	
THOMAS P. DINAPOLI (WORKING FAMILIES)	27	
Total Votes	321	
Unrecorded	15	

## Statement and Return Report by ED/AD General Election - 11/08/2022 Queens County



# All Parties and Independent Bodies

7/30		- Comment
PUBLIC COUNTER	305	
MANUALLY COUNTED EMERGENCY	0	
ABSENTEE / MILITARY	17	
FEDERAL	3	
AFFIDAVIT	3	
Total Ballots	328	
Less - Inapplicable Federal/Special Presidential Ballots	(3)	
Total Applicable Ballots	325	
THOMAS P. DINAPOLI (DEMOCRATIC)	202	
PAUL RODRIGUEZ (REPUBLICAN)	71	
PAUL RODRIGUEZ (CONSERVATIVE)	7	
THOMAS P. DINAPOLI (WORKING FAMILIES)	24	
Total Votes	304	
Unrecorded	21	
8/30		
PUBLIC COUNTER	152	
MANUALLY COUNTED EMERGENCY	0	
ABSENTEE / MILITARY	6	
FEDERAL	0	
AFFIDAVIT	1	
Total Ballots	159	
Less - Inapplicable Federal/Special Presidential Ballots	0	
Total Applicable Ballots	159	
THOMAS P. DINAPOLI (DEMOCRATIC)	78	
PAUL RODRIGUEZ (REPUBLICAN)	55	
PAUL RODRIGUEZ (CONSERVATIVE)	3	
THOMAS P. DINAPOLI (WORKING FAMILIES)	17	
Total Votes	153	
Unrecorded	6	
9/30		
PUBLIC COUNTER	15	
MANUALLY COUNTED EMERGENCY	0	
ABSENTEE / MILITARY	0	
FEDERAL	0	
AFFIDAVIT	0	
Total Ballots	15	
Less - Inapplicable Federal/Special Presidential Ballots	0	
Total Applicable Ballots	15	
THOMAS P. DINAPOLI (DEMOCRATIC)	10	
PAUL RODRIGUEZ (REPUBLICAN)	0	
PAUL RODRIGUEZ (CONSERVATIVE)	0	
THOMAS P. DINAPOLI (WORKING FAMILIES)	5	
Total Votes	15	

## Statement and Return Report by ED/AD General Election - 11/08/2022 Queens County



State Comptioner (Citywide), vote to	• •	To annual of
0/30		
PUBLIC COUNTER	269	
MANUALLY COUNTED EMERGENCY	0	
ABSENTEE / MILITARY	17	
FEDERAL	0	
AFFIDAVIT	2	
Total Ballots	288	
Less - Inapplicable Federal/Special Presidential Ballots	0	
Total Applicable Ballots	288	
THOMAS P. DINAPOLI (DEMOCRATIC)	183	
PAUL RODRIGUEZ (REPUBLICAN)	66	
PAUL RODRIGUEZ (CONSERVATIVE)	3	
THOMAS P. DINAPOLI (WORKING FAMILIES)	27	
Total Votes	279	
Unrecorded	9	
1/30		
PUBLIC COUNTER	278	
MANUALLY COUNTED EMERGENCY	0	
ABSENTEE / MILITARY	45	
FEDERAL	0	
AFFIDAVIT	2	
Total Ballots	325	
Less - Inapplicable Federal/Special Presidential Ballots	0	
Total Applicable Ballots	325	
THOMAS P. DINAPOLI (DEMOCRATIC)	183	
PAUL RODRIGUEZ (REPUBLICAN)	98	
PAUL RODRIGUEZ (CONSERVATIVE)	8	
THOMAS P. DINAPOLI (WORKING FAMILIES)	29	
Total Votes	318	
Unrecorded	7	
2/30		
PUBLIC COUNTER	8	
MANUALLY COUNTED EMERGENCY	0	
ABSENTEE / MILITARY	0	
FEDERAL	0	
AFFIDAVIT	0	
Total Ballots	8	
Less - Inapplicable Federal/Special Presidential Ballots	0	
Total Applicable Ballots	8	
THOMAS P. DINAPOLI (DEMOCRATIC)	5	
PAUL RODRIGUEZ (REPUBLICAN)	2	
PAUL RODRIGUEZ (CONSERVATIVE)		
THOMAS P. DINAPOLI (WORKING FAMILIES)	0	
Total Votes	8	

## Statement and Return Report by ED/AD General Election - 11/08/2022 **Queens County**



# All Parties and Independent Bodies

33/30		
PUBLIC COUNTER	98	
MANUALLY COUNTED EMERGENCY	0	
ABSENTEE / MILITARY	10	
FEDERAL	2	
AFFIDAVIT	2	
Total Ballots	112	
Less - Inapplicable Federal/Special Presidential Ballots	(2)	
Total Applicable Ballots	110	
THOMAS P. DINAPOLI (DEMOCRATIC)	59	
PAUL RODRIGUEZ (REPUBLICAN)	19	
PAUL RODRIGUEZ (CONSERVATIVE)	3	
THOMAS P. DINAPOLI (WORKING FAMILIES)	25	
Total Votes	106	
Unrecorded	4	
00/30	·	
PUBLIC COUNTER	0	
MANUALLY COUNTED EMERGENCY	0	
ABSENTEE / MILITARY	0	
FEDERAL	0	
AFFIDAVIT	0	
Total Ballots	0	
Less - Inapplicable Federal/Special Presidential Ballots	0	
Total Applicable Ballots	0	
THOMAS P. DINAPOLI (DEMOCRATIC)	0	
PAUL RODRIGUEZ (REPUBLICAN)	0	
PAUL RODRIGUEZ (CONSERVATIVE)	0	
THOMAS P. DINAPOLI (WORKING FAMILIES)	0	
Total Votes	<u> </u>	
01/30		
PUBLIC COUNTER	0	
MANUALLY COUNTED EMERGENCY	0	
ABSENTEE / MILITARY	0	
FEDERAL	0	
AFFIDAVIT	0	
Total Ballots	0	
Less - Inapplicable Federal/Special Presidential Ballots	0	
Total Applicable Ballots	0	
THOMAS P. DINAPOLI (DEMOCRATIC)	0	
PAUL RODRIGUEZ (REPUBLICAN)	0	
PAUL RODRIGUEZ (CONSERVATIVE)	0	
THOMAS P. DINAPOLI (WORKING FAMILIES)	0	
Total Votes	0	
02/30 COMBINED into: 018/30		

## Statement and Return Report by ED/AD General Election - 11/08/2022 Queens County





204/30 COMBINED into: 002/30	
205/30 COMBINED into: 002/30	
206/30 COMBINED into: 002/30	

### Statement and Return Report by ED/AD General Election - 11/08/2022 Queens County



## All Parties and Independent Bodies

01/31		
PUBLIC COUNTER	450	
	459	
MANUALLY COUNTED EMERGENCY	0	
ABSENTEE / MILITARY	22	
FEDERAL	3	
AFFIDAVIT	3	
Total Ballots	487	
Less - Inapplicable Federal/Special Presidential Ballots	(3)	
Total Applicable Ballots	484_	
THOMAS P. DINAPOLI (DEMOCRATIC)	396	
PAUL RODRIGUEZ (REPUBLICAN)	41	
PAUL RODRIGUEZ (CONSERVATIVE)	4	
THOMAS P. DINAPOLI (WORKING FAMILIES)	17	
Total Votes	458	
Unrecorded	26	
2/31		
PUBLIC COUNTER	340	
MANUALLY COUNTED EMERGENCY	0	
ABSENTEE / MILITARY	18	
FEDERAL	1	
AFFIDAVIT	5	
Total Ballots	364	
Less - Inapplicable Federal/Special Presidential Ballots	(1)	
Total Applicable Ballots	363	
THOMAS P. DINAPOLI (DEMOCRATIC)	279	
PAUL RODRIGUEZ (REPUBLICAN)	46	
PAUL RODRIGUEZ (CONSERVATIVE)	9	
THOMAS P. DINAPOLI (WORKING FAMILIES)	13	
Total Votes	347	
Unrecorded	16	
3/31	10	
PUBLIC COUNTER	261	
MANUALLY COUNTED EMERGENCY	0	
ABSENTEE / MILITARY	36	
FEDERAL	3	
AFFIDAVIT	<u></u>	
	301	
Total Ballots Less - Inapplicable Federal/Special Presidential Ballots	(3)	
	298	
Total Applicable Ballots		
THOMAS P. DINAPOLI (DEMOCRATIC)	238	
PAUL RODRIGUEZ (REPUBLICAN)	29	
PAUL RODRIGUEZ (CONSERVATIVE)	6	
THOMAS P. DINAPOLI (WORKING FAMILIES)	19_	
UNATTRIBUTABLE WRITE-IN (WRITE-IN)	1_	
Total Votes	293	
Unrecorded	5	

### Statement and Return Report by ED/AD General Election - 11/08/2022 Queens County



## All Parties and Independent Bodies

State Comptroller (Citywide), vote to		Section and the second
04/31		
PUBLIC COUNTER	326	
MANUALLY COUNTED EMERGENCY	0	
ABSENTEE / MILITARY	17	
FEDERAL	2	
AFFIDAVIT	10	
Total Ballots	355	
Less - Inapplicable Federal/Special Presidential Ballots	(2)	
Total Applicable Ballots	353	
THOMAS P. DINAPOLI (DEMOCRATIC)	274	
PAUL RODRIGUEZ (REPUBLICAN)	44	
PAUL RODRIGUEZ (CONSERVATIVE)	3	
THOMAS P. DINAPOLI (WORKING FAMILIES)	12	
Total Votes	333	
Unrecorded 05/31	20	
	202	
PUBLIC COUNTER	333	
MANUALLY COUNTED EMERGENCY	0	
ABSENTEE / MILITARY	12	
FEDERAL	1	
AFFIDAVIT	2	
Total Ballots	348	
Less - Inapplicable Federal/Special Presidential Ballots	(1)	
Total Applicable Ballots	347	
THOMAS P. DINAPOLI (DEMOCRATIC)	285	
PAUL RODRIGUEZ (REPUBLICAN)	20	
PAUL RODRIGUEZ (CONSERVATIVE)	1	
THOMAS P. DINAPOLI (WORKING FAMILIES)	12	
UNATTRIBUTABLE WRITE-IN (WRITE-IN)	1	
Total Votes	319	
Unrecorded	28	
6/31		
PUBLIC COUNTER	234	
MANUALLY COUNTED EMERGENCY	0	
ABSENTEE / MILITARY	13	
FEDERAL	0	
AFFIDAVIT	6	
Total Ballots	253	
Less - Inapplicable Federal/Special Presidential Ballots	0	
Total Applicable Ballots	253	
THOMAS P. DINAPOLI (DEMOCRATIC)	206	
PAUL RODRIGUEZ (REPUBLICAN)	21	
PAUL RODRIGUEZ (CONSERVATIVE)	2	
THOMAS P. DINAPOLI (WORKING FAMILIES)	9	
Total Votes	238	

## Statement and Return Report by ED/AD General Election - 11/08/2022 Queens County



State Comptroller (Citywide), vote		Oznama D
07/31		
PUBLIC COUNTER	60	
MANUALLY COUNTED EMERGENCY	0	
ABSENTEE / MILITARY	6	
FEDERAL	0	
AFFIDAVIT	1	
Total Ballots	67	
Less - Inapplicable Federal/Special Presidential Ballots	0	
Total Applicable Ballots	67	
THOMAS P. DINAPOLI (DEMOCRATIC)	55	
PAUL RODRIGUEZ (REPUBLICAN)	6	
PAUL RODRIGUEZ (CONSERVATIVE)	1	
THOMAS P. DINAPOLI (WORKING FAMILIES)	3	
Total Votes	65	
Unrecorded	2	
8/31		
PUBLIC COUNTER	428	
MANUALLY COUNTED EMERGENCY	0	
ABSENTEE / MILITARY	14	
FEDERAL	0	
AFFIDAVIT	8	
Total Ballots	450	
Less - Inapplicable Federal/Special Presidential Ballots	0	
Total Applicable Ballots	450	
THOMAS P. DINAPOLI (DEMOCRATIC)	356	
PAUL RODRIGUEZ (REPUBLICAN)	33	
PAUL RODRIGUEZ (CONSERVATIVE)	7	
THOMAS P. DINAPOLI (WORKING FAMILIES)	13	
Total Votes	409	
Unrecorded	41	
9/31		
PUBLIC COUNTER	208	
MANUALLY COUNTED EMERGENCY	0	
ABSENTEE / MILITARY	17	
FEDERAL	0	
AFFIDAVIT	5	
Total Ballots	230	
Less - Inapplicable Federal/Special Presidential Ballots	0	
Total Applicable Ballots	230	
THOMAS P. DINAPOLI (DEMOCRATIC)	193	
PAUL RODRIGUEZ (REPUBLICAN)	13	
PAUL RODRIGUEZ (CONSERVATIVE)	4	
THOMAS P. DINAPOLI (WORKING FAMILIES)	9	
Total Votes	219	
Unrecorded	11	

## Statement and Return Report by ED/AD General Election - 11/08/2022 Queens County



## All Parties and Independent Bodies

10/31		
PUBLIC COUNTER	256	
MANUALLY COUNTED EMERGENCY	256	
ABSENTEE / MILITARY		
FEDERAL	0	
AFFIDAVIT	1	
	262	
Total Ballots Less - Inapplicable Federal/Special Presidential Ballots	0	
	262	
Total Applicable Ballots		
THOMAS P. DINAPOLI (DEMOCRATIC)	203	
PAUL RODRIGUEZ (REPUBLICAN)	25	
PAUL RODRIGUEZ (CONSERVATIVE)	4	
THOMAS P. DINAPOLI (WORKING FAMILIES)	7	
Total Votes	239	
Unrecorded	23	
11/31		
PUBLIC COUNTER	246	
MANUALLY COUNTED EMERGENCY	0	
ABSENTEE / MILITARY	13	
FEDERAL	1	
AFFIDAVIT	6	
Total Ballots	266	
Less - Inapplicable Federal/Special Presidential Ballots	(1)	
Total Applicable Ballots	265	
THOMAS P. DINAPOLI (DEMOCRATIC)	220	
PAUL RODRIGUEZ (REPUBLICAN)	28	
PAUL RODRIGUEZ (CONSERVATIVE)	1	
THOMAS P. DINAPOLI (WORKING FAMILIES)	4	
Total Votes	253	
Unrecorded	12	
12/31		
PUBLIC COUNTER	352	
MANUALLY COUNTED EMERGENCY	0	
ABSENTEE / MILITARY	26	
FEDERAL	0	
AFFIDAVIT	3	
Total Ballots	381	
Less - Inapplicable Federal/Special Presidential Ballots	0	
Total Applicable Ballots	381	
THOMAS P. DINAPOLI (DEMOCRATIC)	331	
PAUL RODRIGUEZ (REPUBLICAN)	16	
PAUL RODRIGUEZ (CONSERVATIVE)	2	
THOMAS P. DINAPOLI (WORKING FAMILIES)	11	
Total Votes Unrecorded	<b>360</b> 21	

## Statement and Return Report by ED/AD General Election - 11/08/2022 Queens County



## All Parties and Independent Bodies

13/31	
PUBLIC COUNTER	199_
MANUALLY COUNTED EMERGENCY	0
ABSENTEE / MILITARY	9
FEDERAL	0
AFFIDAVIT	3
Total Ballots	211
Less - Inapplicable Federal/Special Presidential Ballots	0
Total Applicable Ballots	211_
THOMAS P. DINAPOLI (DEMOCRATIC)	164
PAUL RODRIGUEZ (REPUBLICAN)	23
PAUL RODRIGUEZ (CONSERVATIVE)	5
THOMAS P. DINAPOLI (WORKING FAMILIES)	12
Total Votes	204
Unrecorded	7
/31	
PUBLIC COUNTER	388
MANUALLY COUNTED EMERGENCY	0
ABSENTEE / MILITARY	8
FEDERAL	0
AFFIDAVIT	6
Total Ballots	402
Less - Inapplicable Federal/Special Presidential Ballots	0
Total Applicable Ballots	402
THOMAS P. DINAPOLI (DEMOCRATIC)	330
PAUL RODRIGUEZ (REPUBLICAN)	21
PAUL RODRIGUEZ (CONSERVATIVE)	3
THOMAS P. DINAPOLI (WORKING FAMILIES)	18
UNATTRIBUTABLE WRITE-IN (WRITE-IN)	1
UNCOUNTED WRITE-IN PER STATUTE (WRITE-IN)	1
Total Votes	374
Unrecorded	28

## Statement and Return Report by ED/AD General Election - 11/08/2022 Queens County



#### All Parties and Independent Bodies

State Comptroller (Citywide), vote to	<u>/                                     </u>	annumary.
31		
PUBLIC COUNTER	518	
MANUALLY COUNTED EMERGENCY	0	
ABSENTEE / MILITARY	21	
FEDERAL	1	
AFFIDAVIT	10	
Total Ballots	550	
Less - Inapplicable Federal/Special Presidential Ballots	(1)	
Total Applicable Ballots	549	
THOMAS P. DINAPOLI (DEMOCRATIC)	435	
PAUL RODRIGUEZ (REPUBLICAN)	57	
PAUL RODRIGUEZ (CONSERVATIVE)	5	
THOMAS P. DINAPOLI (WORKING FAMILIES)	25	
GLENFORD MURRAY (WRITE-IN)	1	
XIOMARA MURRAY (WRITE-IN)	1	
Total Votes	524	
Unrecorded	25	
31		
PUBLIC COUNTER	468	
MANUALLY COUNTED EMERGENCY	0	
ABSENTEE / MILITARY	25	
FEDERAL	0	
AFFIDAVIT	2	
Total Ballots	495	
Less - Inapplicable Federal/Special Presidential Ballots	0	
Total Applicable Ballots	495	
THOMAS P. DINAPOLI (DEMOCRATIC)	340	
PAUL RODRIGUEZ (REPUBLICAN)	103	
PAUL RODRIGUEZ (CONSERVATIVE)	11	
THOMAS P. DINAPOLI (WORKING FAMILIES)	27	
DIANE SARE (WRITE-IN)	1	
Total Votes	482	
Unrecorded	13	

## Statement and Return Report by ED/AD General Election - 11/08/2022 Queens County



## All Parties and Independent Bodies

etate compliane (engineer), totale	•	
017/31		
PUBLIC COUNTER	7	
MANUALLY COUNTED EMERGENCY	0	
ABSENTEE / MILITARY	0	
FEDERAL	0	
AFFIDAVIT	0	
Total Ballots	7	
Less - Inapplicable Federal/Special Presidential Ballots	0	
Total Applicable Ballots	7_	
THOMAS P. DINAPOLI (DEMOCRATIC)	4	
PAUL RODRIGUEZ (REPUBLICAN)	3	
PAUL RODRIGUEZ (CONSERVATIVE)	0	
THOMAS P. DINAPOLI (WORKING FAMILIES)	0	
Total Votes	7	
018/31		
PUBLIC COUNTER	176	
MANUALLY COUNTED EMERGENCY	0	
ABSENTEE / MILITARY	14	
FEDERAL	0	
AFFIDAVIT	5	
Total Ballots	195	
Less - Inapplicable Federal/Special Presidential Ballots	0	
Total Applicable Ballots	195	
	153	
THOMAS P. DINAPOLI (DEMOCRATIC)	13	
PAUL RODRIGUEZ (REPUBLICAN) PAUL RODRIGUEZ (CONSERVATIVE)	3	
THOMAS P. DINAPOLI (WORKING FAMILIES)	8	
Total Votes	177	
Unrecorded		
019/31	18	
PUBLIC COUNTER	9	
MANUALLY COUNTED EMERGENCY	0	
ABSENTEE / MILITARY	<u>1</u> 	
FEDERAL AFFIDAVIT	0	
Total Ballots Less - Inapplicable Federal/Special Presidential Ballots	0	
·	10	
Total Applicable Ballots		
THOMAS P. DINAPOLI (DEMOCRATIC)	6	
PAUL RODRIGUEZ (REPUBLICAN)	3	
PAUL RODRIGUEZ (CONSERVATIVE)	0	
THOMAS P. DINAPOLI (WORKING FAMILIES)	1	
Total Votes	10	

## Statement and Return Report by ED/AD General Election - 11/08/2022 Queens County



/31		- Commission
PUBLIC COUNTER	452	
MANUALLY COUNTED EMERGENCY	0	
ABSENTEE / MILITARY	38	
FEDERAL	1_	
AFFIDAVIT	14	
Total Ballots	505	
Less - Inapplicable Federal/Special Presidential Ballots	(1)	
Total Applicable Ballots	504	
THOMAS P. DINAPOLI (DEMOCRATIC)	389	
PAUL RODRIGUEZ (REPUBLICAN)	56	
PAUL RODRIGUEZ (CONSERVATIVE)	9	
THOMAS P. DINAPOLI (WORKING FAMILIES)	24	
Total Votes	478	
Unrecorded	26	
/31 COMBINED into: 036/31		
/31		
PUBLIC COUNTER	390	
MANUALLY COUNTED EMERGENCY	0	
ABSENTEE / MILITARY	31	
FEDERAL	3	
AFFIDAVIT	10	
Total Ballots	434	
Less - Inapplicable Federal/Special Presidential Ballots	(3)	
Total Applicable Ballots	431	
THOMAS P. DINAPOLI (DEMOCRATIC)	378	
PAUL RODRIGUEZ (REPUBLICAN)	28	
PAUL RODRIGUEZ (CONSERVATIVE)	3	
THOMAS P. DINAPOLI (WORKING FAMILIES)	9	
Total Votes	418	
Unrecorded	13	
/31		
PUBLIC COUNTER	485	
MANUALLY COUNTED EMERGENCY	0	
ABSENTEE / MILITARY	37	
FEDERAL	0	
AFFIDAVIT	5	
Total Ballots	527	
Less - Inapplicable Federal/Special Presidential Ballots	0	
Total Applicable Ballots	527	
THOMAS P. DINAPOLI (DEMOCRATIC)	465	
PAUL RODRIGUEZ (REPUBLICAN)	31	
PAUL RODRIGUEZ (CONSERVATIVE)	7	
THOMAS P. DINAPOLI (WORKING FAMILIES)	11	
Total Votes	514	
Unrecorded	13	

## Statement and Return Report by ED/AD General Election - 11/08/2022 Queens County



State Comptroller (Citywide), vote f	for 1	PP OF ME
24/31		
PUBLIC COUNTER	155	
MANUALLY COUNTED EMERGENCY	0	
ABSENTEE / MILITARY	7	
FEDERAL	0	
AFFIDAVIT	3	
Total Ballots	165	
Less - Inapplicable Federal/Special Presidential Ballots	0	
Total Applicable Ballots	165	
THOMAS P. DINAPOLI (DEMOCRATIC)	132	
PAUL RODRIGUEZ (REPUBLICAN)	23	
PAUL RODRIGUEZ (CONSERVATIVE)	0	
THOMAS P. DINAPOLI (WORKING FAMILIES)	4	
Total Votes	159	
Unrecorded	6	
25/31		
PUBLIC COUNTER	468	
MANUALLY COUNTED EMERGENCY	0	
ABSENTEE / MILITARY	23	
FEDERAL	2	
AFFIDAVIT	2	
Total Ballots	495	
Less - Inapplicable Federal/Special Presidential Ballots	(2)	
Total Applicable Ballots	493	
THOMAS P. DINAPOLI (DEMOCRATIC)	426	
PAUL RODRIGUEZ (REPUBLICAN)	33	
PAUL RODRIGUEZ (CONSERVATIVE)	2	
THOMAS P. DINAPOLI (WORKING FAMILIES)	13	
Total Votes	474	
Unrecorded	19	
6/31		
PUBLIC COUNTER	438	
MANUALLY COUNTED EMERGENCY	0	
ABSENTEE / MILITARY	24	
FEDERAL	0	
AFFIDAVIT	2	
Total Ballots	464	
Less - Inapplicable Federal/Special Presidential Ballots	0	
Total Applicable Ballots	464	
THOMAS P. DINAPOLI (DEMOCRATIC)	399	
PAUL RODRIGUEZ (REPUBLICAN)	29	
PAUL RODRIGUEZ (CONSERVATIVE)	9	
THOMAS P. DINAPOLI (WORKING FAMILIES)	8	
Total Votes	445	
Unrecorded	19	

## Statement and Return Report by ED/AD General Election - 11/08/2022 Queens County



State Comptroller (Citywide), vote to	<u>//                                    </u>	
027/31		
PUBLIC COUNTER	509	
MANUALLY COUNTED EMERGENCY	0	
ABSENTEE / MILITARY	37	
FEDERAL	0	
AFFIDAVIT	4	
Total Ballots	550	
Less - Inapplicable Federal/Special Presidential Ballots	0	
Total Applicable Ballots	550	
THOMAS P. DINAPOLI (DEMOCRATIC)	510	
PAUL RODRIGUEZ (REPUBLICAN)	18	
PAUL RODRIGUEZ (CONSERVATIVE)	2	
THOMAS P. DINAPOLI (WORKING FAMILIES)	12	
Total Votes	542	
Unrecorded	8	
28/31		
PUBLIC COUNTER	441	
MANUALLY COUNTED EMERGENCY	0	
ABSENTEE / MILITARY	19	
FEDERAL	0	
AFFIDAVIT	6	
Total Ballots	466	
Less - Inapplicable Federal/Special Presidential Ballots	0	
Total Applicable Ballots	466	
THOMAS P. DINAPOLI (DEMOCRATIC)	414	
PAUL RODRIGUEZ (REPUBLICAN)	16	
PAUL RODRIGUEZ (CONSERVATIVE)	3	
THOMAS P. DINAPOLI (WORKING FAMILIES)	8	
Total Votes	441	
Unrecorded	25	
29/31	20	
PUBLIC COUNTER	412	
MANUALLY COUNTED EMERGENCY	0	
ABSENTEE / MILITARY	13	
FEDERAL	0	
AFFIDAVIT	8	
Total Ballots	433	
Less - Inapplicable Federal/Special Presidential Ballots	0	
Total Applicable Ballots	433	
THOMAS P. DINAPOLI (DEMOCRATIC)	384	
PAUL RODRIGUEZ (REPUBLICAN)	21	
PAUL RODRIGUEZ (CONSERVATIVE)	1	
THOMAS P. DINAPOLI (WORKING FAMILIES)	14	
Total Votes	420	
Unrecorded	13	

### Statement and Return Report by ED/AD General Election - 11/08/2022 Queens County



State Comptroller (Citywide), vote for 1	<u> </u>	The same of the sa
030/31		
PUBLIC COUNTER	243	
MANUALLY COUNTED EMERGENCY	0	
ABSENTEE / MILITARY	8	
FEDERAL	1	
AFFIDAVIT	4	
Total Ballots	256	
Less - Inapplicable Federal/Special Presidential Ballots	(1)	
Total Applicable Ballots	255	
THOMAS P. DINAPOLI (DEMOCRATIC)	234	
PAUL RODRIGUEZ (REPUBLICAN)	7	
PAUL RODRIGUEZ (CONSERVATIVE)	0	
THOMAS P. DINAPOLI (WORKING FAMILIES)	2	
Total Votes	243	
Unrecorded	12	
31/31		
PUBLIC COUNTER	241	
MANUALLY COUNTED EMERGENCY	0	
ABSENTEE / MILITARY	22	
FEDERAL	0	
AFFIDAVIT	3	
Total Ballots	266	
Less - Inapplicable Federal/Special Presidential Ballots	0	
Total Applicable Ballots	266	
THOMAS P. DINAPOLI (DEMOCRATIC)	238	
PAUL RODRIGUEZ (REPUBLICAN)	15	
PAUL RODRIGUEZ (CONSERVATIVE)	2	
THOMAS P. DINAPOLI (WORKING FAMILIES)	0	
Total Votes	255	
Unrecorded	11	
32/31		
PUBLIC COUNTER	464	
MANUALLY COUNTED EMERGENCY	0	
ABSENTEE / MILITARY	22	
FEDERAL	0	
AFFIDAVIT	1	
Total Ballots	487	
Less - Inapplicable Federal/Special Presidential Ballots	0	
Total Applicable Ballots	487	
THOMAS P. DINAPOLI (DEMOCRATIC)	435	
PAUL RODRIGUEZ (REPUBLICAN)	24	
PAUL RODRIGUEZ (CONSERVATIVE)	1	
THOMAS P. DINAPOLI (WORKING FAMILIES)	10	
Total Votes	470	
Unrecorded	17	

## Statement and Return Report by ED/AD General Election - 11/08/2022 Queens County



State Comptroller (Citywide), vote to	<u> </u>	The same of the sa
033/31		
PUBLIC COUNTER	159	
MANUALLY COUNTED EMERGENCY	0	
ABSENTEE / MILITARY	4	
FEDERAL	0	
AFFIDAVIT	1	
Total Ballots	164	
Less - Inapplicable Federal/Special Presidential Ballots	0	
Total Applicable Ballots	164	
THOMAS P. DINAPOLI (DEMOCRATIC)	119	
PAUL RODRIGUEZ (REPUBLICAN)	34	
PAUL RODRIGUEZ (CONSERVATIVE)	2	
THOMAS P. DINAPOLI (WORKING FAMILIES)	3	
Total Votes	158	
Unrecorded	6	
4/31		
PUBLIC COUNTER	442	
MANUALLY COUNTED EMERGENCY	0	
ABSENTEE / MILITARY	27	
FEDERAL	0	
AFFIDAVIT	3	
Total Ballots	472	
Less - Inapplicable Federal/Special Presidential Ballots	0	
Total Applicable Ballots	472	
THOMAS P. DINAPOLI (DEMOCRATIC)	411	
PAUL RODRIGUEZ (REPUBLICAN)	27	
PAUL RODRIGUEZ (CONSERVATIVE)	8	
THOMAS P. DINAPOLI (WORKING FAMILIES)	11	
Total Votes	457	
Unrecorded	15	
5/31		
PUBLIC COUNTER	318	
MANUALLY COUNTED EMERGENCY	0	
ABSENTEE / MILITARY	27	
FEDERAL	0	
AFFIDAVIT	5	
Total Ballots	350	
Less - Inapplicable Federal/Special Presidential Ballots	0	
Total Applicable Ballots	350	
THOMAS P. DINAPOLI (DEMOCRATIC)	312	
PAUL RODRIGUEZ (REPUBLICAN)	14	
PAUL RODRIGUEZ (CONSERVATIVE)	0	
THOMAS P. DINAPOLI (WORKING FAMILIES)	9	
	335	
Total Votes		
Unrecorded	15	

## Statement and Return Report by ED/AD General Election - 11/08/2022 Queens County



State Comptroller (Citywide), vote fo	or 1	A Old Marian
036/31		
PUBLIC COUNTER	106	
MANUALLY COUNTED EMERGENCY	0	
ABSENTEE / MILITARY	6	
FEDERAL	1	
AFFIDAVIT	4	
Total Ballots	117	
Less - Inapplicable Federal/Special Presidential Ballots	(1)	
Total Applicable Ballots	116	
THOMAS P. DINAPOLI (DEMOCRATIC)	101	
PAUL RODRIGUEZ (REPUBLICAN)	4	
PAUL RODRIGUEZ (CONSERVATIVE)	2	
THOMAS P. DINAPOLI (WORKING FAMILIES)	3	
Total Votes	110	
Unrecorded	6	
37/31		
PUBLIC COUNTER	206	
MANUALLY COUNTED EMERGENCY	0	
ABSENTEE / MILITARY	14	
FEDERAL	0	
AFFIDAVIT	5	
Total Ballots	225	
Less - Inapplicable Federal/Special Presidential Ballots	0	
Total Applicable Ballots	225	
THOMAS P. DINAPOLI (DEMOCRATIC)	194	
PAUL RODRIGUEZ (REPUBLICAN)	13	
PAUL RODRIGUEZ (CONSERVATIVE)	3	
THOMAS P. DINAPOLI (WORKING FAMILIES)	7	
Total Votes	217	
Unrecorded	8	
38/31	-	
PUBLIC COUNTER	230	
MANUALLY COUNTED EMERGENCY	0	
ABSENTEE / MILITARY	12	
FEDERAL	0	
AFFIDAVIT	2	
Total Ballots	244	
Less - Inapplicable Federal/Special Presidential Ballots	0	
Total Applicable Ballots	244	
THOMAS P. DINAPOLI (DEMOCRATIC)	202	
PAUL RODRIGUEZ (REPUBLICAN)	25	
PAUL RODRIGUEZ (CONSERVATIVE)	0	
THOMAS P. DINAPOLI (WORKING FAMILIES)	8	
Total Votes	235	
Unrecorded	9	
Unitecolueu	Э	

## Statement and Return Report by ED/AD General Election - 11/08/2022 **Queens County**



# All Parties and Independent Bodies

9/31		
PUBLIC COUNTER	182	
MANUALLY COUNTED EMERGENCY	0	
ABSENTEE / MILITARY	10	
FEDERAL	0	
AFFIDAVIT	5	
Total Ballots	197	
Less - Inapplicable Federal/Special Presidential Ballots	0	
Total Applicable Ballots	197	
THOMAS P. DINAPOLI (DEMOCRATIC)	153	
PAUL RODRIGUEZ (REPUBLICAN)	36	
PAUL RODRIGUEZ (CONSERVATIVE)	2	
THOMAS P. DINAPOLI (WORKING FAMILIES)	3	
Total Votes	194	
Unrecorded	3	
0/31	-	
PUBLIC COUNTER	2	
MANUALLY COUNTED EMERGENCY	0	
ABSENTEE / MILITARY	0	
FEDERAL	0	
AFFIDAVIT	0	
Total Ballots	2	
Less - Inapplicable Federal/Special Presidential Ballots	0	
Total Applicable Ballots	2	
THOMAS P. DINAPOLI (DEMOCRATIC)	2	
PAUL RODRIGUEZ (REPUBLICAN)	0	
PAUL RODRIGUEZ (CONSERVATIVE)	0	
THOMAS P. DINAPOLI (WORKING FAMILIES)	0	
Total Votes	2	
PUBLIC COUNTER	353	
MANUALLY COUNTED EMERGENCY	0	
ABSENTEE / MILITARY	26	
FEDERAL	0	
AFFIDAVIT	4	
Total Ballots	383	
Less - Inapplicable Federal/Special Presidential Ballots	0	
Total Applicable Ballots	383	
THOMAS P. DINAPOLI (DEMOCRATIC)	299	
PAUL RODRIGUEZ (REPUBLICAN)	48	
PAUL RODRIGUEZ (CONSERVATIVE)	4	
THOMAS P. DINAPOLI (WORKING FAMILIES)	11	
Total Votes	362	
Unrecorded	21	

## Statement and Return Report by ED/AD General Election - 11/08/2022 Queens County



State Comptroller (Citywide), Vote in		- Common
042/31		
PUBLIC COUNTER	140	
MANUALLY COUNTED EMERGENCY	0	
ABSENTEE / MILITARY	6	
FEDERAL	0	
AFFIDAVIT	0	
Total Ballots	146	
Less - Inapplicable Federal/Special Presidential Ballots	0	
Total Applicable Ballots	146_	
THOMAS P. DINAPOLI (DEMOCRATIC)	77	
PAUL RODRIGUEZ (REPUBLICAN)	48	
PAUL RODRIGUEZ (CONSERVATIVE)	2	
THOMAS P. DINAPOLI (WORKING FAMILIES)	5	
Total Votes	132	
Unrecorded	14	
043/31		
PUBLIC COUNTER	309	
MANUALLY COUNTED EMERGENCY	0	
ABSENTEE / MILITARY	19	
FEDERAL	3	
AFFIDAVIT	5	
Total Ballots	336	
Less - Inapplicable Federal/Special Presidential Ballots	(3)	
Total Applicable Ballots	333	
THOMAS P. DINAPOLI (DEMOCRATIC)	211	
PAUL RODRIGUEZ (REPUBLICAN)	87	
PAUL RODRIGUEZ (CONSERVATIVE)	13	
THOMAS P. DINAPOLI (WORKING FAMILIES)	13	
Total Votes	324	
Unrecorded	9	
044/31		
PUBLIC COUNTER	263	
MANUALLY COUNTED EMERGENCY	0	
ABSENTEE / MILITARY	28	
FEDERAL	0	
AFFIDAVIT	0	
Total Ballots	291	
Less - Inapplicable Federal/Special Presidential Ballots	0	
Total Applicable Ballots	291	
THOMAS P. DINAPOLI (DEMOCRATIC)	189	
PAUL RODRIGUEZ (REPUBLICAN)	70	
PAUL RODRIGUEZ (CONSERVATIVE)	8	
THOMAS P. DINAPOLI (WORKING FAMILIES)	14	
Total Votes	281	
Unrecorded	10	

## Statement and Return Report by ED/AD General Election - 11/08/2022 Queens County



#### All Parties and Independent Bodies

N45/31	
PUBLIC COUNTER	298
MANUALLY COUNTED EMERGENCY	0
ABSENTEE / MILITARY	27
FEDERAL	0
AFFIDAVIT	3
Total Ballots	328
Less - Inapplicable Federal/Special Presidential Ballots	0
Total Applicable Ballots	328
THOMAS P. DINAPOLI (DEMOCRATIC)	230
PAUL RODRIGUEZ (REPUBLICAN)	66
PAUL RODRIGUEZ (CONSERVATIVE)	9
THOMAS P. DINAPOLI (WORKING FAMILIES)	9
BUGS BUNNY (WRITE-IN)	1
JAPNEET SINGH (WRITE-IN)	1
Total Votes	316
Unrecorded	12
5/31	
PUBLIC COUNTER	298
MANUALLY COUNTED EMERGENCY	0
ABSENTEE / MILITARY	19
FEDERAL	0
AFFIDAVIT	5
Total Ballots	322
Less - Inapplicable Federal/Special Presidential Ballots	0
Total Applicable Ballots	322
THOMAS P. DINAPOLI (DEMOCRATIC)	245
PAUL RODRIGUEZ (REPUBLICAN)	55
PAUL RODRIGUEZ (CONSERVATIVE)	4
THOMAS P. DINAPOLI (WORKING FAMILIES)	8
Total Votes	312
Unrecorded	10

## Statement and Return Report by ED/AD General Election - 11/08/2022 Queens County



# All Parties and Independent Bodies

17/04		
47/31		
PUBLIC COUNTER	130	
MANUALLY COUNTED EMERGENCY	0	
ABSENTEE / MILITARY	9	
FEDERAL	0	
AFFIDAVIT	1	
Total Ballots	140	
Less - Inapplicable Federal/Special Presidential Ballots	0	
Total Applicable Ballots	140	
THOMAS P. DINAPOLI (DEMOCRATIC)	89	
PAUL RODRIGUEZ (REPUBLICAN)	39	
PAUL RODRIGUEZ (CONSERVATIVE)	0	
THOMAS P. DINAPOLI (WORKING FAMILIES)	7	
Total Votes	135	
Unrecorded	5	
3/31		
PUBLIC COUNTER	158	
MANUALLY COUNTED EMERGENCY	0	
ABSENTEE / MILITARY	2	
FEDERAL		
AFFIDAVIT	2	
Total Ballots		
Less - Inapplicable Federal/Special Presidential Ballots	(1)	
Total Applicable Ballots	162	
THOMAS P. DINAPOLI (DEMOCRATIC)	105	
PAUL RODRIGUEZ (REPUBLICAN)	38	
PAUL RODRIGUEZ (CONSERVATIVE)	6	
THOMAS P. DINAPOLI (WORKING FAMILIES)	4	
UNATTRIBUTABLE WRITE-IN (WRITE-IN)	<del>1</del>	
Total Votes	154	
Unrecorded 0/31	8	
	0.4	
PUBLIC COUNTER	34	
MANUALLY COUNTED EMERGENCY	0	
ABSENTEE / MILITARY	6	
FEDERAL AFFIRM (IT	0	
AFFIDAVIT	0	
Total Ballots	<b>40</b>	
Less - Inapplicable Federal/Special Presidential Ballots		
Total Applicable Ballots	40	
THOMAS P. DINAPOLI (DEMOCRATIC)	31	
PAUL RODRIGUEZ (REPUBLICAN)	7	
PAUL RODRIGUEZ (CONSERVATIVE)	0_	
THOMAS P. DINAPOLI (WORKING FAMILIES)	2	
Total Votes	40	

## Statement and Return Report by ED/AD General Election - 11/08/2022 **Queens County**



# All Parties and Independent Bodies

State Comptroller	(Citywide), vote for 1
-------------------	------------------------

50/31		
PUBLIC COUNTER	200	
MANUALLY COUNTED EMERGENCY		
ABSENTEE / MILITARY	14	
FEDERAL	0	
AFFIDAVIT	4	
	298	
Total Ballots Less - Inapplicable Federal/Special Presidential Ballots	0	
	298	
Total Applicable Ballots		
THOMAS P. DINAPOLI (DEMOCRATIC)	189	
PAUL RODRIGUEZ (REPUBLICAN)	71	
PAUL RODRIGUEZ (CONSERVATIVE)	3	
THOMAS P. DINAPOLI (WORKING FAMILIES)	15	
Total Votes	278	
Unrecorded	20	
51/31		
PUBLIC COUNTER	290	
MANUALLY COUNTED EMERGENCY	0	
ABSENTEE / MILITARY	13	
FEDERAL	0	
AFFIDAVIT	0	
Total Ballots	303	
Less - Inapplicable Federal/Special Presidential Ballots	0	
Total Applicable Ballots	303	
THOMAS P. DINAPOLI (DEMOCRATIC)	194	
PAUL RODRIGUEZ (REPUBLICAN)	84	
PAUL RODRIGUEZ (CONSERVATIVE)	6	
THOMAS P. DINAPOLI (WORKING FAMILIES)	8	
Total Votes	292	
Unrecorded	11	
52/31		
PUBLIC COUNTER	255	
MANUALLY COUNTED EMERGENCY	0	
ABSENTEE / MILITARY	16	
FEDERAL	0	
AFFIDAVIT	3	
Total Ballots	274	
Less - Inapplicable Federal/Special Presidential Ballots	0	
Total Applicable Ballots	274	
THOMAS P. DINAPOLI (DEMOCRATIC)		
· · · · · · · · · · · · · · · · · · ·	<u>174</u> 	
PAUL RODRIGUEZ (REPUBLICAN)	78	
PAUL RODRIGUEZ (CONSERVATIVE) THOMAS P. DINAPOLI (WORKING FAMILIES)	9	
THOMAS P. DINAPOLI (WORKING FAMILIES)		
Total Votes Unrecorded	<b>268</b>	

## Statement and Return Report by ED/AD General Election - 11/08/2022 **Queens County**



# All Parties and Independent Bodies

## Statement and Return Report by ED/AD General Election - 11/08/2022 **Queens County**



# All Parties and Independent Bodies

318	
0	
27	
0	
8	
353	
0	
353	
254	
61	
4	
14	
333	
20	
289	
0	
4	
0	
6	
299	
0	
299	
180	
92	
1	
4	
277	
22	
263	
0	
8	
0	
0	
271	
0	
271	
199	
40	
6	
14	
259	
	0 8 353 0 0 353 254 61 4 14 333 20 20 289 0 0 4 0 0 299 180 92 1 1 4 277 22 22 263 0 0 8 8 0 0 0 271 199 40 6 14

## Statement and Return Report by ED/AD General Election - 11/08/2022 **Queens County**



# All Parties and Independent Bodies

59/31		
PUBLIC COUNTER	424	
MANUALLY COUNTED EMERGENCY	0	
ABSENTEE / MILITARY	33	
FEDERAL	1	
AFFIDAVIT	6	
Total Ballots	464	
Less - Inapplicable Federal/Special Presidential Ballots	(1)	
Total Applicable Ballots	463	
THOMAS P. DINAPOLI (DEMOCRATIC)	252	
PAUL RODRIGUEZ (REPUBLICAN)	180	
PAUL RODRIGUEZ (CONSERVATIVE)	10	
THOMAS P. DINAPOLI (WORKING FAMILIES)	10	
Total Votes	452	
Unrecorded	11	
50/31		
PUBLIC COUNTER	428	
MANUALLY COUNTED EMERGENCY	0	
ABSENTEE / MILITARY	39	
FEDERAL	0	
AFFIDAVIT	8	
Total Ballots	475	
Less - Inapplicable Federal/Special Presidential Ballots	0	
Total Applicable Ballots	475	
THOMAS P. DINAPOLI (DEMOCRATIC)	232	
PAUL RODRIGUEZ (REPUBLICAN)	192	
PAUL RODRIGUEZ (CONSERVATIVE)	18	
THOMAS P. DINAPOLI (WORKING FAMILIES)	19	
Total Votes	461	
Unrecorded	14	
1/31	·	
PUBLIC COUNTER	383	
MANUALLY COUNTED EMERGENCY	0	
ABSENTEE / MILITARY	21	
FEDERAL	0	
AFFIDAVIT	7	
Total Ballots	411	
Less - Inapplicable Federal/Special Presidential Ballots	0	
Total Applicable Ballots	411	
THOMAS P. DINAPOLI (DEMOCRATIC)	233	
PAUL RODRIGUEZ (REPUBLICAN)	147	
PAUL RODRIGUEZ (CONSERVATIVE)	10	
THOMAS P. DINAPOLI (WORKING FAMILIES)	8	
Total Votes	398	
Unrecorded	13	

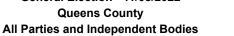
## Statement and Return Report by ED/AD General Election - 11/08/2022 **Queens County**



## All Parties and Independent Bodies

State Comptroller (Citywide), vote for 1		CAN OF WE
202/31 COMBINED into: 022/31		
203/31 COMBINED into: 022/31		
204/31 COMBINED into: 022/31		
205/31 COMBINED into: 022/31		
206/31		
PUBLIC COUNTER	0	
MANUALLY COUNTED EMERGENCY	0	
ABSENTEE / MILITARY	0	
FEDERAL	0	
AFFIDAVIT	0	
Total Ballots	0	
Less - Inapplicable Federal/Special Presidential Ballots	0	
Total Applicable Ballots	0	
THOMAS P. DINAPOLI (DEMOCRATIC)	0	
PAUL RODRIGUEZ (REPUBLICAN)	0	
PAUL RODRIGUEZ (CONSERVATIVE)	0	
THOMAS P. DINAPOLI (WORKING FAMILIES)	0	
Total Votes	0	
207/31 COMBINED into: 206/31		
208/31 COMBINED into: 022/31		
209/31 COMBINED into: 040/31		
210/31 COMBINED into: 022/31		
211/31 COMBINED into: 028/31		
212/31 COMBINED into: 040/31		
213/31 COMBINED into: 022/31		
214/31 COMBINED into: 009/31		
215/31 COMBINED into: 022/31		
216/31 COMBINED into: 016/31		
217/31 COMBINED into: 008/31		
218/31 COMBINED into: 022/31		
219/31 COMBINED into: 022/31		
220/31 COMBINED into: 040/31		
221/31 COMBINED into: 022/31		
222/31 COMBINED into: 022/31		
223/31 COMBINED into: 028/31		
224/31 COMBINED into: 206/31		
225/31 COMBINED into: 206/31		
226/31 COMBINED into: 206/31		
227/31 COMBINED into: 206/31		
228/31 COMBINED into: 040/31		

## Statement and Return Report by ED/AD General Election - 11/08/2022 **Queens County**





	State Comptroller (Citywide), vote for 1	PP P OF WELL
229/31 COMBINED into: 040/31		
230/31 COMBINED into: 022/31		
231/31 COMBINED into: 009/31		
232/31 COMBINED into: 009/31		

## Statement and Return Report by ED/AD General Election - 11/08/2022 Queens County



#### All Parties and Independent Bodies

2	
PUBLIC COUNTER	132
MANUALLY COUNTED EMERGENCY	0
ABSENTEE / MILITARY	5
FEDERAL	1
AFFIDAVIT	5
Total Ballots	143
Less - Inapplicable Federal/Special Presidential Ballots	(1)
Total Applicable Ballots	142
THOMAS P. DINAPOLI (DEMOCRATIC)	76
PAUL RODRIGUEZ (REPUBLICAN)	57
PAUL RODRIGUEZ (CONSERVATIVE)	2
THOMAS P. DINAPOLI (WORKING FAMILIES)	5
Total Votes	140
Unrecorded	2
2	
PUBLIC COUNTER	216
MANUALLY COUNTED EMERGENCY	0
ABSENTEE / MILITARY	10
FEDERAL	0
AFFIDAVIT	2
Total Ballots	228
Less - Inapplicable Federal/Special Presidential Ballots	0
Total Applicable Ballots	228
THOMAS P. DINAPOLI (DEMOCRATIC)	167_
PAUL RODRIGUEZ (REPUBLICAN)	46
PAUL RODRIGUEZ (CONSERVATIVE)	3
THOMAS P. DINAPOLI (WORKING FAMILIES)	3
UNCOUNTED WRITE-IN PER STATUTE (WRITE-IN)	1
Total Votes	220
Unrecorded	8

## Statement and Return Report by ED/AD General Election - 11/08/2022 Queens County



## All Parties and Independent Bodies

3/32	· ·	
PUBLIC COUNTER	352	
MANUALLY COUNTED EMERGENCY	0	
ABSENTEE / MILITARY	20	
FEDERAL	0	
AFFIDAVIT	2	
Total Ballots	374	
Less - Inapplicable Federal/Special Presidential Ballots	0	
Total Applicable Ballots	374	
THOMAS P. DINAPOLI (DEMOCRATIC)	256	
PAUL RODRIGUEZ (REPUBLICAN)	74	
PAUL RODRIGUEZ (CONSERVATIVE)	6	
THOMAS P. DINAPOLI (WORKING FAMILIES)	18	
KATHY C. HOCHUL (WRITE-IN)	1	
Total Votes	355	
Unrecorded	19	
W32	13	
PUBLIC COUNTER	227	
MANUALLY COUNTED EMERGENCY		
ABSENTEE / MILITARY	<u>0</u> 7	
FEDERAL	0	
AFFIDAVIT	6	
	240	
Total Ballots  Less - Inapplicable Federal/Special Presidential Ballots	0	
Total Applicable Ballots	240	
THOMAS P. DINAPOLI (DEMOCRATIC)	168	
PAUL RODRIGUEZ (REPUBLICAN)	49	
PAUL RODRIGUEZ (CONSERVATIVE)	2	
THOMAS P. DINAPOLI (WORKING FAMILIES)	6	
Total Votes	225	
Unrecorded	15	
//32		
PUBLIC COUNTER	376	
MANUALLY COUNTED EMERGENCY	0	
ABSENTEE / MILITARY	12	
FEDERAL	0	
AFFIDAVIT	3	
Total Ballots	391	
Less - Inapplicable Federal/Special Presidential Ballots	0	
Total Applicable Ballots	391	
THOMAS P. DINAPOLI (DEMOCRATIC)	276	
PAUL RODRIGUEZ (REPUBLICAN)	65	
PAUL RODRIGUEZ (CONSERVATIVE)	6	
THOMAS P. DINAPOLI (WORKING FAMILIES)	18	
Total Votes	365	
Unrecorded	26	

## Statement and Return Report by ED/AD General Election - 11/08/2022 Queens County



## All Parties and Independent Bodies

Cate Companier (Oxymas), vocate		44000
6/32		
PUBLIC COUNTER	14_	
MANUALLY COUNTED EMERGENCY	0	
ABSENTEE / MILITARY	1	
FEDERAL	0	
AFFIDAVIT	0	
Total Ballots	15	
Less - Inapplicable Federal/Special Presidential Ballots	0	
Total Applicable Ballots	15	
THOMAS P. DINAPOLI (DEMOCRATIC)	11	
PAUL RODRIGUEZ (REPUBLICAN)	3	
PAUL RODRIGUEZ (CONSERVATIVE)	0	
THOMAS P. DINAPOLI (WORKING FAMILIES)	0	
Total Votes	14	
Unrecorded	1	
17/32	·	
PUBLIC COUNTER	429	
MANUALLY COUNTED EMERGENCY	0	
ABSENTEE / MILITARY	18	
FEDERAL	0	
AFFIDAVIT	2	
	449	
Total Ballots  Less - Inapplicable Federal/Special Presidential Ballots	0	
Total Applicable Ballots	449	
THOMAS P. DINAPOLI (DEMOCRATIC)	339	
PAUL RODRIGUEZ (REPUBLICAN)	61	
PAUL RODRIGUEZ (CONSERVATIVE)	3	
THOMAS P. DINAPOLI (WORKING FAMILIES)	12	
Total Votes	415	
Unrecorded	34	
18/32		
PUBLIC COUNTER	236	
MANUALLY COUNTED EMERGENCY	0	
ABSENTEE / MILITARY	8	
FEDERAL	0	
AFFIDAVIT	1	
Total Ballots	245	
Less - Inapplicable Federal/Special Presidential Ballots	0	
Total Applicable Ballots	245	
THOMAS P. DINAPOLI (DEMOCRATIC)	149	
PAUL RODRIGUEZ (REPUBLICAN)	80	
PAUL RODRIGUEZ (CONSERVATIVE)	5	
THOMAS D. DINADOLL (MODIZING FAMILIES)	4	
THOMAS P. DINAPOLI (WORKING FAMILIES)		

#### Statement and Return Report by ED/AD General Election - 11/08/2022 Queens County



State Comptroller (Citywide), vote in		Decemment of the second
09/32		
PUBLIC COUNTER	271	
MANUALLY COUNTED EMERGENCY	0	
ABSENTEE / MILITARY	21	
FEDERAL	0	
AFFIDAVIT	0	
Total Ballots	292	
Less - Inapplicable Federal/Special Presidential Ballots	0	
Total Applicable Ballots	292	
THOMAS P. DINAPOLI (DEMOCRATIC)	210	
PAUL RODRIGUEZ (REPUBLICAN)	52	
PAUL RODRIGUEZ (CONSERVATIVE)	6	
THOMAS P. DINAPOLI (WORKING FAMILIES)	9	
Total Votes	277	
Unrecorded	15	
10/32		
PUBLIC COUNTER	43	
MANUALLY COUNTED EMERGENCY	0	
ABSENTEE / MILITARY	0	
FEDERAL	0	
AFFIDAVIT	2	
Total Ballots	45	
Less - Inapplicable Federal/Special Presidential Ballots	0	
Total Applicable Ballots	45	
THOMAS P. DINAPOLI (DEMOCRATIC)	38	
PAUL RODRIGUEZ (REPUBLICAN)	4	
PAUL RODRIGUEZ (CONSERVATIVE)	0	
THOMAS P. DINAPOLI (WORKING FAMILIES)	2	
Total Votes	44	
Unrecorded	1	
1/32		
PUBLIC COUNTER	35	
MANUALLY COUNTED EMERGENCY	0	
ABSENTEE / MILITARY	1	
FEDERAL	0	
AFFIDAVIT	0	
Total Ballots	36	
Less - Inapplicable Federal/Special Presidential Ballots	0	
Total Applicable Ballots	36	
THOMAS P. DINAPOLI (DEMOCRATIC)	23	
PAUL RODRIGUEZ (REPUBLICAN)	12	
PAUL RODRIGUEZ (CONSERVATIVE)	0	
THOMAS P. DINAPOLI (WORKING FAMILIES)	0	
Total Votes	35	
Unrecorded	1	

#### Statement and Return Report by ED/AD General Election - 11/08/2022 Queens County



	The same of the sa
138	
0	
9	
0	
5	
152	
0	
152	
110	
23	
1	
10	
144	
8	
1	
0	
0	
0	
0	
1	
0	
1	
1	
0	
0	
0	
1	
330	
346	
228	
88	
4	
12	
332	
	0 9 0 5 152 0 152 110 23 1 10 144 8  1 0 0 0 1 1 0 0 1 1 0 0 1 1 0 0 1 1 0 0 1 1 0 0 0 1 1 0 0 0 1 1 0 0 0 1 1 0 0 0 1 1 0 0 0 1 1 0 0 0 1 1 0 0 0 0 1 1 0 0 0 0 1 1 0 0 0 1 1 0 0 0 0 1 1 0 0 0 0 1 1 0 0 0 0 1 1 0 0 0 0 1 1 0 0 0 0 1 1 0 0 0 0 1 1 0 0 0 0 1 1 0 0 0 0 1 1 0 0 0 0 1 1 0 0 0 0 1 1 0 0 0 0 1 1 0 0 0 0 1 1 0 0 0 0 1 1 0 0 0 0 0 1 1 0 0 0 0 0 1 1 0 0 0 0 0 1 1 0 0 0 0 1 1 0 0 0 0 0 1 1 0 0 0 0 0 1 1 0 0 0 1 1 0 0 0 0 1 1 0 0 0 1 1 0 0 0 0 1 1 0 0 0 0 1 1 0 0 0 0 1 1 0 0 0 0 1 1 0 0 0 0 1 1 0 0 0 0 1 1 0 0 0 0 1 1 0 0 0 0 1 1 0 0 0 0 1 1 0 0 0 0 1 1 0 0 0 0 1 1 0 0 0 0 1 1 0 0 0 0 1 1 0 0 0 0 1 1 0 0 0 0 0 1 1 0 0 0 0 1 1 0 0 0 0 0 1 1 0 0 0 0 0 1 1 0 0 0 0 0 0 1 1 0 0 0 0 0 0 1 1 0 0 0 0 0 1 1 0 0 0 0 0 0 1 1 0 0 0 0 0 0 0 0 1 1 0

#### Statement and Return Report by ED/AD General Election - 11/08/2022 Queens County



## All Parties and Independent Bodies

125	
0	
4	
0	
4	
133	
0	
133	
86	
37	
2	
2	
127	
6	
346	
0	
23	
6	
375	
0	
375	
290	
116	
0	
122	
U	
121	
	0 4 0 4 133 0 133 86 37 2 2 2 127 6  346 0 23 0 6 375 0 375 290 51 7 10 358 17

#### Statement and Return Report by ED/AD General Election - 11/08/2022 Queens County



State Comptroller	(Citywide), vote for 1
-------------------	------------------------

19/32		
PUBLIC COUNTER	279	
MANUALLY COUNTED EMERGENCY	0	
ABSENTEE / MILITARY	17	
FEDERAL	0	
AFFIDAVIT	2	
Total Ballots	298	
Less - Inapplicable Federal/Special Presidential Ballots	0	
Total Applicable Ballots	298	
THOMAS P. DINAPOLI (DEMOCRATIC)	224	
PAUL RODRIGUEZ (CONCERNATIVE)	43	
PAUL RODRIGUEZ (CONSERVATIVE)	5	
THOMAS P. DINAPOLI (WORKING FAMILIES)	9	
Total Votes	281	
Unrecorded	17	
20/32		
PUBLIC COUNTER	294	
MANUALLY COUNTED EMERGENCY	0	
ABSENTEE / MILITARY	19	
FEDERAL	1_	
AFFIDAVIT	10	
Total Ballots	324	
Less - Inapplicable Federal/Special Presidential Ballots	(1)	
Total Applicable Ballots	323	
THOMAS P. DINAPOLI (DEMOCRATIC)	252	
PAUL RODRIGUEZ (REPUBLICAN)	41	
PAUL RODRIGUEZ (CONSERVATIVE)	5	
THOMAS P. DINAPOLI (WORKING FAMILIES)	14	
Total Votes	312	
Unrecorded	11	
21/32		
PUBLIC COUNTER	356	
MANUALLY COUNTED EMERGENCY	0	
ABSENTEE / MILITARY	14	
FEDERAL	1	
AFFIDAVIT	3	
Total Ballots	374	
Less - Inapplicable Federal/Special Presidential Ballots	(1)	
Total Applicable Ballots	373	
THOMAS P. DINAPOLI (DEMOCRATIC)	313	
PAUL RODRIGUEZ (REPUBLICAN)	313	
PAUL RODRIGUEZ (REPUBLICAN) PAUL RODRIGUEZ (CONSERVATIVE)	5	
THOMAS P. DINAPOLI (WORKING FAMILIES)	10	
	360	
Total Votes Unrecorded	13	

#### Statement and Return Report by ED/AD General Election - 11/08/2022 Queens County



#### All Parties and Independent Bodies

2/32	
PUBLIC COUNTER	486
MANUALLY COUNTED EMERGENCY	0
ABSENTEE / MILITARY	29
FEDERAL	0
AFFIDAVIT	2
Total Ballots	517
Less - Inapplicable Federal/Special Presidential Ballots	0
Total Applicable Ballots	517
THOMAS P. DINAPOLI (DEMOCRATIC)	418
PAUL RODRIGUEZ (REPUBLICAN)	60
PAUL RODRIGUEZ (CONSERVATIVE)	4
THOMAS P. DINAPOLI (WORKING FAMILIES)	9
UNATTRIBUTABLE WRITE-IN (WRITE-IN)	1
Total Votes	492
Unrecorded	25
/32	
PUBLIC COUNTER	337
MANUALLY COUNTED EMERGENCY	0
ABSENTEE / MILITARY	19
FEDERAL	0
AFFIDAVIT	8
Total Ballots	364
Less - Inapplicable Federal/Special Presidential Ballots	0
Total Applicable Ballots	364
THOMAS P. DINAPOLI (DEMOCRATIC)	301
PAUL RODRIGUEZ (REPUBLICAN)	36
PAUL RODRIGUEZ (CONSERVATIVE)	3
THOMAS P. DINAPOLI (WORKING FAMILIES)	14
Total Votes	354
Unrecorded	10

#### Statement and Return Report by ED/AD General Election - 11/08/2022 Queens County



## All Parties and Independent Bodies

24/32		
PUBLIC COUNTER	316	
MANUALLY COUNTED EMERGENCY	0	
ABSENTEE / MILITARY	26	
FEDERAL	0	
AFFIDAVIT	2	
Total Ballots	344	
Less - Inapplicable Federal/Special Presidential Ballots	0	
Total Applicable Ballots	344	
THOMAS P. DINAPOLI (DEMOCRATIC)	287	
PAUL RODRIGUEZ (REPUBLICAN)	33	
PAUL RODRIGUEZ (CONSERVATIVE)		
THOMAS P. DINAPOLI (WORKING FAMILIES)	10	
KHAAIR MORRISON (WRITE-IN)	10	
Total Votes	332	
Unrecorded	12	
25/32	12	
	040	
PUBLIC COUNTER	310	
MANUALLY COUNTED EMERGENCY	0	
ABSENTEE / MILITARY		
FEDERAL AFFIDAVIT		
	0	
Total Ballots  Less - Inapplicable Federal/Special Presidential Ballots	<b>338</b> (1)	
	337	
Total Applicable Ballots		
THOMAS P. DINAPOLI (DEMOCRATIC)	276	
PAUL RODRIGUEZ (REPUBLICAN)	32	
PAUL RODRIGUEZ (CONSERVATIVE)	3	
THOMAS P. DINAPOLI (WORKING FAMILIES)	10	
Total Votes	321	
Unrecorded	16	
6/32		
PUBLIC COUNTER	392	
MANUALLY COUNTED EMERGENCY	0	
ABSENTEE / MILITARY	29	
FEDERAL	0	
AFFIDAVIT	4	
Total Ballots	425	
Less - Inapplicable Federal/Special Presidential Ballots	0	
Total Applicable Ballots	425	
THOMAS P. DINAPOLI (DEMOCRATIC)	359	
PAUL RODRIGUEZ (REPUBLICAN)	35	
PAUL RODRIGUEZ (CONSERVATIVE)	3	
THOMAS P. DINAPOLI (WORKING FAMILIES)	10	
Total Votes	407	
Unrecorded	18	

#### Statement and Return Report by ED/AD General Election - 11/08/2022 Queens County



State Comparising (City Wide), vote 10	• •	
27/32		
PUBLIC COUNTER	390	
MANUALLY COUNTED EMERGENCY	0	
ABSENTEE / MILITARY	21	
FEDERAL	0	
AFFIDAVIT	4	
Total Ballots	415	
Less - Inapplicable Federal/Special Presidential Ballots	0	
Total Applicable Ballots	415	
THOMAS P. DINAPOLI (DEMOCRATIC)	354	
PAUL RODRIGUEZ (REPUBLICAN)	37	
PAUL RODRIGUEZ (CONSERVATIVE)	2	
THOMAS P. DINAPOLI (WORKING FAMILIES)	6	
Total Votes	399	
Unrecorded	16	
28/32		
PUBLIC COUNTER	339	
MANUALLY COUNTED EMERGENCY	0	
ABSENTEE / MILITARY	19	
FEDERAL	0	
AFFIDAVIT	6	
Total Ballots	364	
Less - Inapplicable Federal/Special Presidential Ballots	0	
Total Applicable Ballots	364	
THOMAS P. DINAPOLI (DEMOCRATIC)	319	
PAUL RODRIGUEZ (REPUBLICAN)	23	
PAUL RODRIGUEZ (CONSERVATIVE)	0	
THOMAS P. DINAPOLI (WORKING FAMILIES)	7	
UNATTRIBUTABLE WRITE-IN (WRITE-IN)	1	
Total Votes	350	
Unrecorded	14	
29/32	14	
	222	
PUBLIC COUNTER	233	
MANUALLY COUNTED EMERGENCY	0	
ABSENTEE / MILITARY	17	
FEDERAL AFFIDAVIT	<u>0</u>	
AFFIDAVIT	·	
Total Ballots Less - Inapplicable Federal/Special Presidential Ballots	<b>254</b> 0	
	254	
Total Applicable Ballots		
THOMAS P. DINAPOLI (DEMOCRATIC)	208	
PAUL RODRIGUEZ (REPUBLICAN)	19	
PAUL RODRIGUEZ (CONSERVATIVE)	4	
THOMAS P. DINAPOLI (WORKING FAMILIES)	10	
Total Votes	241	
Unrecorded	13	

#### Statement and Return Report by ED/AD General Election - 11/08/2022 Queens County



330/32		
PUBLIC COUNTER	255	
MANUALLY COUNTED EMERGENCY	0	
ABSENTEE / MILITARY	31	
FEDERAL	0	
AFFIDAVIT	2	
Total Ballots	288	
Less - Inapplicable Federal/Special Presidential Ballots	0	
Total Applicable Ballots	288	
THOMAS P. DINAPOLI (DEMOCRATIC)	239	
PAUL RODRIGUEZ (REPUBLICAN)	22	
PAUL RODRIGUEZ (CONSERVATIVE)	3	
THOMAS P. DINAPOLI (WORKING FAMILIES)	8	
UNCOUNTED WRITE-IN PER STATUTE (WRITE-IN)	11	
Total Votes	283	
Unrecorded	5	
31/32		
PUBLIC COUNTER	284	
MANUALLY COUNTED EMERGENCY	0	
ABSENTEE / MILITARY	25	
FEDERAL	0	
AFFIDAVIT	6	
Total Ballots	315	
Less - Inapplicable Federal/Special Presidential Ballots	0	
Total Applicable Ballots	315	
THOMAS P. DINAPOLI (DEMOCRATIC)	279	
PAUL RODRIGUEZ (REPUBLICAN)	20	
PAUL RODRIGUEZ (CONSERVATIVE)	2	
THOMAS P. DINAPOLI (WORKING FAMILIES)	2	
Total Votes	303	
Unrecorded	12	
32/32		
PUBLIC COUNTER	353	
MANUALLY COUNTED EMERGENCY	0	
ABSENTEE / MILITARY	35	
FEDERAL	0	
AFFIDAVIT	8	
Total Ballots	396	
Less - Inapplicable Federal/Special Presidential Ballots	0	
Total Applicable Ballots	396	
THOMAS P. DINAPOLI (DEMOCRATIC)	350	
PAUL RODRIGUEZ (REPUBLICAN)	17	
PAUL RODRIGUEZ (CONSERVATIVE)	4	
THOMAS P. DINAPOLI (WORKING FAMILIES)	5	
Total Votes	376	
Unrecorded	20	

#### Statement and Return Report by ED/AD General Election - 11/08/2022 Queens County



State Comptroller (Citywide), vote for	or 1	A OF WE
33/32		
PUBLIC COUNTER	121	
MANUALLY COUNTED EMERGENCY	0	
ABSENTEE / MILITARY	3	
FEDERAL	0	
AFFIDAVIT	0	
Total Ballots	124	
Less - Inapplicable Federal/Special Presidential Ballots	0	
Total Applicable Ballots	124	
THOMAS P. DINAPOLI (DEMOCRATIC)	107	
PAUL RODRIGUEZ (REPUBLICAN)	6	
PAUL RODRIGUEZ (CONSERVATIVE)	1	
THOMAS P. DINAPOLI (WORKING FAMILIES)	3	
Total Votes	117	
Unrecorded	7	
4/32		
PUBLIC COUNTER	480	
MANUALLY COUNTED EMERGENCY	0	
ABSENTEE / MILITARY	34	
FEDERAL	0	
AFFIDAVIT	3	
Total Ballots	517	
Less - Inapplicable Federal/Special Presidential Ballots	0	
Total Applicable Ballots	517	
THOMAS P. DINAPOLI (DEMOCRATIC)	448	
PAUL RODRIGUEZ (REPUBLICAN)	25	
PAUL RODRIGUEZ (CONSERVATIVE)	0	
THOMAS P. DINAPOLI (WORKING FAMILIES)	19	
Total Votes	492	
Unrecorded	25	
5/32		
PUBLIC COUNTER	298	
MANUALLY COUNTED EMERGENCY	0	
ABSENTEE / MILITARY	17	
FEDERAL	0	
AFFIDAVIT	2	
Total Ballots	317	
Less - Inapplicable Federal/Special Presidential Ballots	0	
Total Applicable Ballots	317	
THOMAS P. DINAPOLI (DEMOCRATIC)	275	
PAUL RODRIGUEZ (REPUBLICAN)	23	
PAUL RODRIGUEZ (CONSERVATIVE)	3	
THOMAS P. DINAPOLI (WORKING FAMILIES)	8	
Total Votes	309	
Unrecorded	8	

#### Statement and Return Report by ED/AD General Election - 11/08/2022 **Queens County**



## All Parties and Independent Bodies

36/32		- Camari
PUBLIC COUNTER	283	
MANUALLY COUNTED EMERGENCY	0	
ABSENTEE / MILITARY	29	
FEDERAL	0	
AFFIDAVIT	5	
Total Ballots	317	
Less - Inapplicable Federal/Special Presidential Ballots	0	
Total Applicable Ballots	317	
THOMAS P. DINAPOLI (DEMOCRATIC)	271	
PAUL RODRIGUEZ (REPUBLICAN)	16	
PAUL RODRIGUEZ (CONSERVATIVE)	2	
THOMAS P. DINAPOLI (WORKING FAMILIES)		
Total Votes	297	
Unrecorded	20	
7/32	20	
PUBLIC COUNTER	486	
MANUALLY COUNTED EMERGENCY	0	
ABSENTEE / MILITARY	17	
FEDERAL	0	
AFFIDAVIT	6	
Total Ballots	509	
Less - Inapplicable Federal/Special Presidential Ballots	0	
Total Applicable Ballots	509	
THOMAS P. DINAPOLI (DEMOCRATIC)	432	
PAUL RODRIGUEZ (REPUBLICAN)	32	
PAUL RODRIGUEZ (CONSERVATIVE)	2	
THOMAS P. DINAPOLI (WORKING FAMILIES)	19	
Total Votes	485	
Unrecorded	24	
8/32	24	
PUBLIC COUNTER	355	
MANUALLY COUNTED EMERGENCY	0	
ABSENTEE / MILITARY	42	
FEDERAL	1	
AFFIDAVIT	10	
Total Ballots	408	
Less - Inapplicable Federal/Special Presidential Ballots	(1)	
Total Applicable Ballots	407	
THOMAS P. DINAPOLI (DEMOCRATIC)	352	
	25	
PAUL RODRIGUEZ (REPUBLICAN)		
PAUL RODRIGUEZ (CONSERVATIVE)	1	
THOMAS P. DINAPOLI (WORKING FAMILIES)	3	
UNATTRIBUTABLE WRITE-IN (WRITE-IN)	1	
Total Votes	382	
Unrecorded	25	

#### Statement and Return Report by ED/AD General Election - 11/08/2022 Queens County



#### All Parties and Independent Bodies

/32	
PUBLIC COUNTER	329
MANUALLY COUNTED EMERGENCY	0
ABSENTEE / MILITARY	18
FEDERAL	0
AFFIDAVIT	3
Total Ballots	350
Less - Inapplicable Federal/Special Presidential Ballots	0
Total Applicable Ballots	350
THOMAS P. DINAPOLI (DEMOCRATIC)	288
PAUL RODRIGUEZ (REPUBLICAN)	31
PAUL RODRIGUEZ (CONSERVATIVE)	3
THOMAS P. DINAPOLI (WORKING FAMILIES)	11
Total Votes	333
Unrecorded	17
32	
PUBLIC COUNTER	319
MANUALLY COUNTED EMERGENCY	0
ABSENTEE / MILITARY	16
FEDERAL	0
AFFIDAVIT	9
Total Ballots	344
Less - Inapplicable Federal/Special Presidential Ballots	0
Total Applicable Ballots	344
THOMAS P. DINAPOLI (DEMOCRATIC)	284
PAUL RODRIGUEZ (REPUBLICAN)	27
PAUL RODRIGUEZ (CONSERVATIVE)	1
THOMAS P. DINAPOLI (WORKING FAMILIES)	14
UNATTRIBUTABLE WRITE-IN (WRITE-IN)	1
Total Votes	327
Unrecorded	17

#### Statement and Return Report by ED/AD General Election - 11/08/2022 Queens County



#### All Parties and Independent Bodies

32	
PUBLIC COUNTER	155
MANUALLY COUNTED EMERGENCY	0
ABSENTEE / MILITARY	36
FEDERAL	0
AFFIDAVIT	10
Total Ballots	201
Less - Inapplicable Federal/Special Presidential Ballots	0
Total Applicable Ballots	201
THOMAS P. DINAPOLI (DEMOCRATIC)	169
PAUL RODRIGUEZ (REPUBLICAN)	14
PAUL RODRIGUEZ (CONSERVATIVE)	1
THOMAS P. DINAPOLI (WORKING FAMILIES)	8
UNATTRIBUTABLE WRITE-IN (WRITE-IN)	1
Total Votes	193
Unrecorded	8
32	
PUBLIC COUNTER	373
MANUALLY COUNTED EMERGENCY	0
ABSENTEE / MILITARY	17
FEDERAL	0
AFFIDAVIT	6
Total Ballots	396
Less - Inapplicable Federal/Special Presidential Ballots	0
Total Applicable Ballots	396
THOMAS P. DINAPOLI (DEMOCRATIC)	330
PAUL RODRIGUEZ (REPUBLICAN)	31
PAUL RODRIGUEZ (CONSERVATIVE)	4
THOMAS P. DINAPOLI (WORKING FAMILIES)	12
CHARLES BARRON (WRITE-IN)	1
Total Votes	378
Unrecorded	18

#### Statement and Return Report by ED/AD General Election - 11/08/2022 Queens County



## All Parties and Independent Bodies

3/32		
PUBLIC COUNTER	422	
MANUALLY COUNTED EMERGENCY	0	
ABSENTEE / MILITARY	28	
FEDERAL	0	
AFFIDAVIT	3	
Total Ballots	453	
Less - Inapplicable Federal/Special Presidential Ballots	0	
Total Applicable Ballots	453	
THOMAS P. DINAPOLI (DEMOCRATIC)	381	
PAUL RODRIGUEZ (REPUBLICAN)	42	
PAUL RODRIGUEZ (CONSERVATIVE)	2	
THOMAS P. DINAPOLI (WORKING FAMILIES)	9	
Total Votes	434	
Unrecorded	19	
4/32	10	
PUBLIC COUNTER	248	
MANUALLY COUNTED EMERGENCY	0	
ABSENTEE / MILITARY	11	
FEDERAL	0	
AFFIDAVIT	2	
Total Ballots	261	
Less - Inapplicable Federal/Special Presidential Ballots	0	
Total Applicable Ballots	261	
THOMAS P. DINAPOLI (DEMOCRATIC)	239	
PAUL RODRIGUEZ (REPUBLICAN)	6	
PAUL RODRIGUEZ (CONSERVATIVE)	4	
THOMAS P. DINAPOLI (WORKING FAMILIES)	2	
Total Votes	251	
Unrecorded	10	
5/32	10	
PUBLIC COUNTER	269	
MANUALLY COUNTED EMERGENCY	0	
ABSENTEE / MILITARY	14	
FEDERAL	0	
AFFIDAVIT	4	
Total Ballots	287	
Less - Inapplicable Federal/Special Presidential Ballots	0	
Total Applicable Ballots	287	
THOMAS P. DINAPOLI (DEMOCRATIC)	233	
PAUL RODRIGUEZ (REPUBLICAN)	30	
PAUL RODRIGUEZ (CONSERVATIVE)	1	
THOMAS P. DINAPOLI (WORKING FAMILIES)	10	
Total Votes	274	
Unrecorded	13	

#### Statement and Return Report by ED/AD General Election - 11/08/2022 Queens County



### All Parties and Independent Bodies

State Comptroller	(Citywide)	, vote	for 1
-------------------	------------	--------	-------

46/32		
PUBLIC COUNTER	358	
MANUALLY COUNTED EMERGENCY	0	
ABSENTEE / MILITARY	6	
FEDERAL	0	
AFFIDAVIT	5	
Total Ballots	369	
Less - Inapplicable Federal/Special Presidential Ballots	0	
Total Applicable Ballots	369	
THOMAS P. DINAPOLI (DEMOCRATIC)	342	
PAUL RODRIGUEZ (REPUBLICAN)	14	
PAUL RODRIGUEZ (CONSERVATIVE)	0	
THOMAS P. DINAPOLI (WORKING FAMILIES)	7	
Total Votes	363	
Unrecorded	6	
47/32	<u> </u>	
PUBLIC COUNTER	378	
MANUALLY COUNTED EMERGENCY	0	
ABSENTEE / MILITARY	16	
FEDERAL	0	
AFFIDAVIT	6	
	400	
Total Ballots Less - Inapplicable Federal/Special Presidential Ballots	0	
Total Applicable Ballots	400	
THOMAS P. DINAPOLI (DEMOCRATIC)	370	
PAUL RODRIGUEZ (REPUBLICAN)	6	
PAUL RODRIGUEZ (CONSERVATIVE)	4	
THOMAS P. DINAPOLI (WORKING FAMILIES)	6	
Total Votes	386	
Unrecorded	14	
18/32		
PUBLIC COUNTER	420	
MANUALLY COUNTED EMERGENCY	0_	
ABSENTEE / MILITARY	38	
FEDERAL	1_	
AFFIDAVIT	10	
Total Ballots	469	
Less - Inapplicable Federal/Special Presidential Ballots	(1)	
Total Applicable Ballots	468	
THOMAS P. DINAPOLI (DEMOCRATIC)	421	
PAUL RODRIGUEZ (REPUBLICAN)	24	
PAUL RODRIGUEZ (CONSERVATIVE)	3	
THOMAS P. DINAPOLI (WORKING FAMILIES)	7	
Total Votes	455	
Unrecorded	13	

#### Statement and Return Report by ED/AD General Election - 11/08/2022 Queens County



State Comptroller (Citywide), vote for	<u>'</u>	The state of the s
49/32		
PUBLIC COUNTER	309	
MANUALLY COUNTED EMERGENCY	0	
ABSENTEE / MILITARY	13	
FEDERAL	0	
AFFIDAVIT	5	
Total Ballots	327	
Less - Inapplicable Federal/Special Presidential Ballots	0	
Total Applicable Ballots	327	
THOMAS P. DINAPOLI (DEMOCRATIC)	299	
PAUL RODRIGUEZ (REPUBLICAN)	11	
PAUL RODRIGUEZ (CONSERVATIVE)	2	
THOMAS P. DINAPOLI (WORKING FAMILIES)	7	
Total Votes	319	
Unrecorded	8	
50/32		
PUBLIC COUNTER	491	
MANUALLY COUNTED EMERGENCY	0	
ABSENTEE / MILITARY	39	
FEDERAL	1	
AFFIDAVIT	8	
Total Ballots	539	
Less - Inapplicable Federal/Special Presidential Ballots	(1)	
Total Applicable Ballots	538	
THOMAS P. DINAPOLI (DEMOCRATIC)	456	
PAUL RODRIGUEZ (REPUBLICAN)	34	
PAUL RODRIGUEZ (CONSERVATIVE)	5	
THOMAS P. DINAPOLI (WORKING FAMILIES)	16	
Total Votes	511	
Unrecorded	27	
1/32		
PUBLIC COUNTER	466	
MANUALLY COUNTED EMERGENCY	0	
ABSENTEE / MILITARY	33	
FEDERAL	1	
AFFIDAVIT	8	
Total Ballots	508	
Less - Inapplicable Federal/Special Presidential Ballots	(1)	
Total Applicable Ballots	507	
THOMAS P. DINAPOLI (DEMOCRATIC)	428	
PAUL RODRIGUEZ (REPUBLICAN)	28	
PAUL RODRIGUEZ (CONSERVATIVE)	4	
THOMAS P. DINAPOLI (WORKING FAMILIES)	24	
Total Votes	484	
Unrecorded	23	
52/32 COMBINED into: 066/32	20	

#### Statement and Return Report by ED/AD General Election - 11/08/2022 Queens County



#### All Parties and Independent Bodies

32	
PUBLIC COUNTER	651
MANUALLY COUNTED EMERGENCY	0
ABSENTEE / MILITARY	43
FEDERAL	0
AFFIDAVIT	11
Total Ballots	705
Less - Inapplicable Federal/Special Presidential Ballots	0
Total Applicable Ballots	705
THOMAS P. DINAPOLI (DEMOCRATIC)	623
PAUL RODRIGUEZ (REPUBLICAN)	23
PAUL RODRIGUEZ (CONSERVATIVE)	5
THOMAS P. DINAPOLI (WORKING FAMILIES)	17
BARBARA ST. JOHN (WRITE-IN)	1
Total Votes	669
Unrecorded	36
2	
PUBLIC COUNTER	597
MANUALLY COUNTED EMERGENCY	0
ABSENTEE / MILITARY	33
FEDERAL	0
AFFIDAVIT	9
Total Ballots	639
Less - Inapplicable Federal/Special Presidential Ballots	0
Total Applicable Ballots	639
THOMAS P. DINAPOLI (DEMOCRATIC)	551
PAUL RODRIGUEZ (REPUBLICAN)	23
PAUL RODRIGUEZ (CONSERVATIVE)	2
THOMAS P. DINAPOLI (WORKING FAMILIES)	17
UNATTRIBUTABLE WRITE-IN (WRITE-IN)	1
Total Votes	594
Unrecorded	45

#### Statement and Return Report by ED/AD General Election - 11/08/2022 **Queens County**



## All Parties and Independent Bodies

055/32	•	
PUBLIC COUNTER	444	
MANUALLY COUNTED EMERGENCY	0	
ABSENTEE / MILITARY	25	
FEDERAL	0	
AFFIDAVIT	7	
Total Ballots	476	
Less - Inapplicable Federal/Special Presidential Ballots	0	
Total Applicable Ballots	476	
THOMAS P. DINAPOLI (DEMOCRATIC)	414	
PAUL RODRIGUEZ (REPUBLICAN)	18	
PAUL RODRIGUEZ (CONSERVATIVE)	1	
THOMAS P. DINAPOLI (WORKING FAMILIES)	14	
UNCOUNTED WRITE-IN PER STATUTE (WRITE-IN)	2	
Total Votes	449	
Unrecorded	27	
6/32		
PUBLIC COUNTER	407	
MANUALLY COUNTED EMERGENCY	0	
ABSENTEE / MILITARY	19	
FEDERAL	0	
AFFIDAVIT	6	
Total Ballots	432	
Less - Inapplicable Federal/Special Presidential Ballots	0	
Total Applicable Ballots	432	
THOMAS P. DINAPOLI (DEMOCRATIC) PAUL RODRIGUEZ (REPUBLICAN)	<u>367</u> 18	
PAUL RODRIGUEZ (CONSERVATIVE)	4	
THOMAS P. DINAPOLI (WORKING FAMILIES)	10	
Total Votes	399	
Unrecorded	33	
7/32	100	
PUBLIC COUNTER	428	
MANUALLY COUNTED EMERGENCY	0	
ABSENTEE / MILITARY	26	
FEDERAL	0	
AFFIDAVIT	8	
Total Ballots	<b>462</b> 0	
Less - Inapplicable Federal/Special Presidential Ballots		
Total Applicable Ballots	462	
THOMAS P. DINAPOLI (DEMOCRATIC)	403	
PAUL RODRIGUEZ (REPUBLICAN)	12	
PAUL RODRIGUEZ (CONSERVATIVE)	2	
THOMAS P. DINAPOLI (WORKING FAMILIES)	15	
Total Votes	432	
Unrecorded	30	

#### Statement and Return Report by ED/AD General Election - 11/08/2022 Queens County



### All Parties and Independent Bodies

State Comptroller	(Citywide)	), vote	for 1
-------------------	------------	---------	-------

58/32		
PUBLIC COUNTER	366	
MANUALLY COUNTED EMERGENCY	0	
ABSENTEE / MILITARY	31	
FEDERAL	0	
AFFIDAVIT	6	
Total Ballots	403	
Less - Inapplicable Federal/Special Presidential Ballots	0	
Total Applicable Ballots	403	
THOMAS P. DINAPOLI (DEMOCRATIC)	360	
PAUL RODRIGUEZ (REPUBLICAN)	10	
PAUL RODRIGUEZ (CONSERVATIVE)	6	
THOMAS P. DINAPOLI (WORKING FAMILIES)	13	
Total Votes	389	
Unrecorded	14	
59/32		
PUBLIC COUNTER	371	
MANUALLY COUNTED EMERGENCY	0	
ABSENTEE / MILITARY	22	
FEDERAL	0	
AFFIDAVIT	8	
Total Ballots	401	
Less - Inapplicable Federal/Special Presidential Ballots	0	
Total Applicable Ballots	401	
THOMAS P. DINAPOLI (DEMOCRATIC)	339	
PAUL RODRIGUEZ (REPUBLICAN)	15	
PAUL RODRIGUEZ (CONSERVATIVE)	3	
THOMAS P. DINAPOLI (WORKING FAMILIES)	13	
Total Votes	370	
Unrecorded	31	
60/32		
PUBLIC COUNTER	415	
MANUALLY COUNTED EMERGENCY	0	
ABSENTEE / MILITARY	22	
FEDERAL	1	
AFFIDAVIT	15	
Total Ballots	453	
Less - Inapplicable Federal/Special Presidential Ballots	(1)	
Total Applicable Ballots	452	
THOMAS P. DINAPOLI (DEMOCRATIC)	384	
PAUL RODRIGUEZ (REPUBLICAN)	13	
PAUL RODRIGUEZ (CONSERVATIVE)	4	
THOMAS P. DINAPOLI (WORKING FAMILIES)	18	
Total Votes	419	
Unrecorded	33	

#### Statement and Return Report by ED/AD General Election - 11/08/2022 **Queens County**



## All Parties and Independent Bodies

#### Statement and Return Report by ED/AD General Election - 11/08/2022 Queens County



Caloo	•	~~~
64/32		
PUBLIC COUNTER	264	
MANUALLY COUNTED EMERGENCY	0	
ABSENTEE / MILITARY	48	
FEDERAL	0	
AFFIDAVIT	9	
Total Ballots	321	
Less - Inapplicable Federal/Special Presidential Ballots	0	
Total Applicable Ballots	321	
THOMAS P. DINAPOLI (DEMOCRATIC)	288	
PAUL RODRIGUEZ (REPUBLICAN)	15	
PAUL RODRIGUEZ (CONSERVATIVE)	0	
THOMAS P. DINAPOLI (WORKING FAMILIES)	7	
UNCOUNTED WRITE-IN PER STATUTE (WRITE-IN)	1	
Total Votes	311	
Unrecorded	10	
5/32		
PUBLIC COUNTER	386	
MANUALLY COUNTED EMERGENCY	0	
ABSENTEE / MILITARY	20	
FEDERAL	0	
AFFIDAVIT	6	
Total Ballots	412	
Less - Inapplicable Federal/Special Presidential Ballots	0	
Total Applicable Ballots	412	
THOMAS P. DINAPOLI (DEMOCRATIC)	380	
PAUL RODRIGUEZ (REPUBLICAN)	18	
PAUL RODRIGUEZ (CONSERVATIVE)	0	
THOMAS P. DINAPOLI (WORKING FAMILIES)	7	
Total Votes	405	
Unrecorded	7	
6/32	·	
	100	
PUBLIC COUNTER  MANUALLY COUNTED EMERGENCY		
ABSENTEE / MILITARY	7	
FEDERAL	0	
AFFIDAVIT		
	117	
Total Ballots Less - Inapplicable Federal/Special Presidential Ballots	0	
·	117	
Total Applicable Ballots		
THOMAS P. DINAPOLI (DEMOCRATIC)	106	
PAUL RODRIGUEZ (REPUBLICAN)	4	
PAUL RODRIGUEZ (CONSERVATIVE)	0	
THOMAS P. DINAPOLI (WORKING FAMILIES)	3	
Total Votes	113	
Unrecorded	4	

#### Statement and Return Report by ED/AD General Election - 11/08/2022 Queens County



State Comptroller (Citywide), vote to		September 1985
57/32		
PUBLIC COUNTER	457	
MANUALLY COUNTED EMERGENCY	0	
ABSENTEE / MILITARY	39	
FEDERAL	0	
AFFIDAVIT	5	
Total Ballots	501	
Less - Inapplicable Federal/Special Presidential Ballots	0	
Total Applicable Ballots	501	
THOMAS P. DINAPOLI (DEMOCRATIC)	418	
PAUL RODRIGUEZ (REPUBLICAN)	37	
PAUL RODRIGUEZ (CONSERVATIVE)	5	
THOMAS P. DINAPOLI (WORKING FAMILIES)	17	
Total Votes	477	
Unrecorded	24	
8/32	24	
	274	
PUBLIC COUNTER  MANUALLY COUNTED EMERGENCY	371	
ABSENTEE / MILITARY	28	
FEDERAL	1	
AFFIDAVIT	3	
Total Ballots	403	
Less - Inapplicable Federal/Special Presidential Ballots	(1)	
Total Applicable Ballots	402	
THOMAS P. DINAPOLI (DEMOCRATIC)	328	
PAUL RODRIGUEZ (REPUBLICAN)	41	
PAUL RODRIGUEZ (CONSERVATIVE)	2	
THOMAS P. DINAPOLI (WORKING FAMILIES)	15	
Total Votes	386	
Unrecorded	16	
9/32		
PUBLIC COUNTER	23	
MANUALLY COUNTED EMERGENCY	0	
ABSENTEE / MILITARY	1	
FEDERAL	0	
AFFIDAVIT	2	
Total Ballots	26	
Less - Inapplicable Federal/Special Presidential Ballots	0	
Total Applicable Ballots	26	
THOMAS P. DINAPOLI (DEMOCRATIC)	23	
PAUL RODRIGUEZ (REPUBLICAN)	2	
PAUL RODRIGUEZ (CONSERVATIVE)	0	
THOMAS P. DINAPOLI (WORKING FAMILIES)	0	
	25	
Total Votes		
Unrecorded 0/32 COMBINED into: 038/32	1	

#### Statement and Return Report by ED/AD General Election - 11/08/2022 Queens County





State Comptroller (Citywide), vote for 1

201/32 COMBINED into: 066/32 202/32 COMBINED into: 002/32

#### Statement and Return Report by ED/AD General Election - 11/08/2022 Queens County



State Comptroller (Citywide), vote to	/1 1	The same of the sa
1/33		
PUBLIC COUNTER	563	
MANUALLY COUNTED EMERGENCY	0	
ABSENTEE / MILITARY	51	
FEDERAL	2	
AFFIDAVIT	4	
Total Ballots	620	
Less - Inapplicable Federal/Special Presidential Ballots	(2)	
Total Applicable Ballots	618	
THOMAS P. DINAPOLI (DEMOCRATIC)	301	
PAUL RODRIGUEZ (REPUBLICAN)	249	
PAUL RODRIGUEZ (CONSERVATIVE)	27	
THOMAS P. DINAPOLI (WORKING FAMILIES)	26	
Total Votes	603	
Unrecorded	15	
2/33		
PUBLIC COUNTER	679	
MANUALLY COUNTED EMERGENCY	0	
ABSENTEE / MILITARY	45	
FEDERAL	1	
AFFIDAVIT	16	
Total Ballots	741	
Less - Inapplicable Federal/Special Presidential Ballots	(1)	
Total Applicable Ballots	740	
THOMAS P. DINAPOLI (DEMOCRATIC)	355	
PAUL RODRIGUEZ (REPUBLICAN)	305	
PAUL RODRIGUEZ (CONSERVATIVE)	29	
THOMAS P. DINAPOLI (WORKING FAMILIES)	32	
Total Votes	721	
Unrecorded	19	
3/33		
PUBLIC COUNTER	491	
MANUALLY COUNTED EMERGENCY	0	
ABSENTEE / MILITARY	48	
FEDERAL	5	
AFFIDAVIT	10	
Total Ballots	554	
Less - Inapplicable Federal/Special Presidential Ballots	(5)	
Total Applicable Ballots	549	
THOMAS P. DINAPOLI (DEMOCRATIC)	301	
PAUL RODRIGUEZ (REPUBLICAN)	196	
PAUL RODRIGUEZ (CONSERVATIVE)	190	
THOMAS P. DINAPOLI (WORKING FAMILIES)	27	
Total Votes		
Unrecorded	8	

#### Statement and Return Report by ED/AD General Election - 11/08/2022 Queens County



## All Parties and Independent Bodies

State Comptroller	(Citywide)	), vote for 1
-------------------	------------	---------------

04/33		4,1111,11
PUBLIC COUNTER	566	
MANUALLY COUNTED EMERGENCY	0	
ABSENTEE / MILITARY	48	
FEDERAL	1	
AFFIDAVIT	1	
Total Ballots	616	
Less - Inapplicable Federal/Special Presidential Ballots	(1)	
Total Applicable Ballots	615	
THOMAS P. DINAPOLI (DEMOCRATIC)	307	
PAUL RODRIGUEZ (REPUBLICAN)	230	
PAUL RODRIGUEZ (CONSERVATIVE)	37	
THOMAS P. DINAPOLI (WORKING FAMILIES)	28	
Total Votes	602	
Unrecorded	13	
5/33	10	
PUBLIC COUNTER	410	
MANUALLY COUNTED EMERGENCY	0	
ABSENTEE / MILITARY	57	
FEDERAL	0	
AFFIDAVIT	3	
Total Ballots	470	
Less - Inapplicable Federal/Special Presidential Ballots	0	
Total Applicable Ballots	470	
THOMAS P. DINAPOLI (DEMOCRATIC)	271	
PAUL RODRIGUEZ (REPUBLICAN)	150	
PAUL RODRIGUEZ (CONSERVATIVE)	11	
THOMAS P. DINAPOLI (WORKING FAMILIES)	24	
Total Votes	456	
Unrecorded	14	
6/33	070	
PUBLIC COUNTER  MANUALLY COUNTED EMERGENCY	678	
	0	
ABSENTEE / MILITARY	26	
FEDERAL	0	
AFFIDAVIT	2	
Total Ballots Less - Inapplicable Federal/Special Presidential Ballots	<b>706</b>	
Total Applicable Ballots	706	
THOMAS P. DINAPOLI (DEMOCRATIC)	368	
PAUL RODRIGUEZ (REPUBLICAN)	274	
PAUL RODRIGUEZ (CONSERVATIVE)	25	
THOMAS P. DINAPOLI (WORKING FAMILIES)	27	
JOE DOUGLAS (WRITE-IN)	1	
Total Votes	695	
Unrecorded	11	

#### Statement and Return Report by ED/AD General Election - 11/08/2022 Queens County



or 1	P OF WE
441	
0	
44	
0	
5	
490	
0	
490	
259	
173	
19	
26	
477	
13	
560	
0	
26	
0	
7	
593	
0	
593	
292	
230	
27	
23	
572	
21	
420	
0	
17	
1	
5	
443	
(1)	
442	
229	
165	
16	
19	
429	
13	
	441 0 444 0 5 490 0 490 259 173 19 26 477 13 560 0 7 593 0 593 292 230 27 23 572 21 420 0 17 1 5 443 (1) 442 229 165 16 19 429

#### Statement and Return Report by ED/AD General Election - 11/08/2022 Queens County



## All Parties and Independent Bodies

010/33		
PUBLIC COUNTER	542	
MANUALLY COUNTED EMERGENCY	0	
ABSENTEE / MILITARY	29	
FEDERAL	1	
AFFIDAVIT	7	
Total Ballots	579	
Less - Inapplicable Federal/Special Presidential Ballots	(1)	
Total Applicable Ballots	578	
THOMAS P. DINAPOLI (DEMOCRATIC)	350	
PAUL RODRIGUEZ (REPUBLICAN)	159	
PAUL RODRIGUEZ (CONSERVATIVE)	23	
THOMAS P. DINAPOLI (WORKING FAMILIES)	34	
Total Votes	566	
Unrecorded	12	
11/33	12	
PUBLIC COUNTER	251	
MANUALLY COUNTED EMERGENCY	0	
ABSENTEE / MILITARY	20	
FEDERAL	1	
AFFIDAVIT		
	277	
Total Ballots  Less - Inapplicable Federal/Special Presidential Ballots	(1)	
	276	
Total Applicable Ballots		
THOMAS P. DINAPOLI (DEMOCRATIC)	166	
PAUL RODRIGUEZ (REPUBLICAN)	85	
PAUL RODRIGUEZ (CONSERVATIVE)	6	
THOMAS P. DINAPOLI (WORKING FAMILIES)	9	
Total Votes	266	
Unrecorded	10	
12/33		
PUBLIC COUNTER	407	
MANUALLY COUNTED EMERGENCY	0	
ABSENTEE / MILITARY	18	
FEDERAL	0	
AFFIDAVIT	5	
Total Ballots	430	
Less - Inapplicable Federal/Special Presidential Ballots	0	
Total Applicable Ballots	430	
THOMAS P. DINAPOLI (DEMOCRATIC)	285	
PAUL RODRIGUEZ (REPUBLICAN)	101	
PAUL RODRIGUEZ (CONSERVATIVE)	13	
THOMAS P. DINAPOLI (WORKING FAMILIES)	17	
Total Votes	416	
Unrecorded	14	

#### Statement and Return Report by ED/AD General Election - 11/08/2022 Queens County



## All Parties and Independent Bodies

51	
0	
2	
0	
0	
53	
0	
53	
39	
10	
1	
1	
51	
404	
8	
340	
0	
28	
0	
4	
372	
0	
372	
253	
79	
8	
21	
21	
	0 2 0 0 0 53

#### Statement and Return Report by ED/AD General Election - 11/08/2022 Queens County



## All Parties and Independent Bodies

16/33	•	- Communication of the Communi
PUBLIC COUNTER	365	
MANUALLY COUNTED EMERGENCY	0	
ABSENTEE / MILITARY	45	
FEDERAL	0	
AFFIDAVIT	6	
Total Ballots	416	
Less - Inapplicable Federal/Special Presidential Ballots	0	
Total Applicable Ballots	416	
THOMAS P. DINAPOLI (DEMOCRATIC)	276	
PAUL RODRIGUEZ (REPUBLICAN)	108	
PAUL RODRIGUEZ (CONSERVATIVE)	14	
THOMAS P. DINAPOLI (WORKING FAMILIES)	8	
Total Votes	406	
Unrecorded	10	
17/33		
PUBLIC COUNTER	505	
MANUALLY COUNTED EMERGENCY	0	
ABSENTEE / MILITARY	33	
FEDERAL	0	
AFFIDAVIT	5	
Total Ballots	543	
Less - Inapplicable Federal/Special Presidential Ballots	0	
Total Applicable Ballots	543	
THOMAS P. DINAPOLI (DEMOCRATIC)	351	
PAUL RODRIGUEZ (REPUBLICAN)	135	
PAUL RODRIGUEZ (CONSERVATIVE)	14	
THOMAS P. DINAPOLI (WORKING FAMILIES)	24	
UNATTRIBUTABLE WRITE-IN (WRITE-IN)		
Total Votes	525	
Unrecorded	18	
18/33		
PUBLIC COUNTER	384	
MANUALLY COUNTED EMERGENCY	0	
ABSENTEE / MILITARY	17	
FEDERAL	1	
AFFIDAVIT	3	
Total Ballots	405	
Less - Inapplicable Federal/Special Presidential Ballots	(1)	
Total Applicable Ballots	404	
THOMAS P. DINAPOLI (DEMOCRATIC)	293	
PAUL RODRIGUEZ (REPUBLICAN)	79	
PAUL RODRIGUEZ (CONSERVATIVE)	3	
THOMAS P. DINAPOLI (WORKING FAMILIES)	19	
Total Votes	394	
Unrecorded	10	

#### Statement and Return Report by ED/AD General Election - 11/08/2022 Queens County



## All Parties and Independent Bodies

19/33		
PUBLIC COUNTER	320	
MANUALLY COUNTED EMERGENCY	0	
ABSENTEE / MILITARY	14	
FEDERAL	0	
AFFIDAVIT	2	
Total Ballots	336	
Less - Inapplicable Federal/Special Presidential Ballots	0	
Total Applicable Ballots	336	
THOMAS P. DINAPOLI (DEMOCRATIC)	231	
PAUL RODRIGUEZ (REPUBLICAN)	81	
PAUL RODRIGUEZ (CONSERVATIVE)		
THOMAS P. DINAPOLI (WORKING FAMILIES)	8	
Total Votes	322	
Unrecorded		
20/33		
PUBLIC COUNTER	368	
MANUALLY COUNTED EMERGENCY	0	
ABSENTEE / MILITARY	14	
FEDERAL	1	
AFFIDAVIT		
Total Ballots	385	
Less - Inapplicable Federal/Special Presidential Ballots	(1)	
Total Applicable Ballots	384	
THOMAS P. DINAPOLI (DEMOCRATIC)	268	
PAUL RODRIGUEZ (REPUBLICAN)	77	
PAUL RODRIGUEZ (CONSERVATIVE)	4	
THOMAS P. DINAPOLI (WORKING FAMILIES)	19	
Total Votes	368	
Unrecorded	16	
21/33		
PUBLIC COUNTER	504	
MANUALLY COUNTED EMERGENCY	0	
ABSENTEE / MILITARY	19	
FEDERAL	0	
AFFIDAVIT	2	
Total Ballots	525	
Less - Inapplicable Federal/Special Presidential Ballots	0	
Total Applicable Ballots	525	
THOMAS P. DINAPOLI (DEMOCRATIC)	375	
PAUL RODRIGUEZ (REPUBLICAN)	111	
PAUL RODRIGUEZ (CONSERVATIVE)	4	
THOMAS P. DINAPOLI (WORKING FAMILIES)	<u>.</u> 8	
Total Votes	498	
Unrecorded	27	

#### Statement and Return Report by ED/AD General Election - 11/08/2022 Queens County



## All Parties and Independent Bodies

20/00		
22/33		
PUBLIC COUNTER	192	
MANUALLY COUNTED EMERGENCY	0	
ABSENTEE / MILITARY	8	
FEDERAL	0	
AFFIDAVIT	2	
Total Ballots	202	
Less - Inapplicable Federal/Special Presidential Ballots	0	
Total Applicable Ballots	202	
THOMAS P. DINAPOLI (DEMOCRATIC)	152	
PAUL RODRIGUEZ (REPUBLICAN)	34	
PAUL RODRIGUEZ (CONSERVATIVE)	5	
THOMAS P. DINAPOLI (WORKING FAMILIES)	4	
Total Votes	195	
Unrecorded	7	
23/33	•	
PUBLIC COUNTER	535	
MANUALLY COUNTED EMERGENCY	0	
ABSENTEE / MILITARY		
FEDERAL AFEIDAVIT	6	
AFFIDAVIT		
Total Ballots		
Less - Inapplicable Federal/Special Presidential Ballots		
Total Applicable Ballots	560	
THOMAS P. DINAPOLI (DEMOCRATIC)	420	
PAUL RODRIGUEZ (REPUBLICAN)	84	
PAUL RODRIGUEZ (CONSERVATIVE)	12	
THOMAS P. DINAPOLI (WORKING FAMILIES)	17	
Total Votes	533	
Unrecorded	27	
4/33		
PUBLIC COUNTER	84	
MANUALLY COUNTED EMERGENCY	0	
ABSENTEE / MILITARY	2	
FEDERAL	0	
AFFIDAVIT	0	
Total Ballots	86	
Less - Inapplicable Federal/Special Presidential Ballots	0	
Total Applicable Ballots	86	
THOMAS P. DINAPOLI (DEMOCRATIC)	59	
PAUL RODRIGUEZ (REPUBLICAN)	18	
PAUL RODRIGUEZ (CONSERVATIVE)	3	
THOMAS P. DINAPOLI (WORKING FAMILIES)	2	
Total Votes	82	

#### Statement and Return Report by ED/AD General Election - 11/08/2022 Queens County



State Comptroller (Citywide), vote for	or 1	A OF What
//33		
PUBLIC COUNTER	224	
MANUALLY COUNTED EMERGENCY	0	
ABSENTEE / MILITARY	6	
FEDERAL	0	
AFFIDAVIT	0	
Total Ballots	230	
Less - Inapplicable Federal/Special Presidential Ballots	0	
Total Applicable Ballots	230	
THOMAS P. DINAPOLI (DEMOCRATIC)	188	
PAUL RODRIGUEZ (REPUBLICAN)	33	
PAUL RODRIGUEZ (CONSERVATIVE)	3	
THOMAS P. DINAPOLI (WORKING FAMILIES)	4	
Total Votes	228	
Unrecorded	2	
i/33	<b>L</b>	
PUBLIC COUNTER	79	
MANUALLY COUNTED EMERGENCY	0	
ABSENTEE / MILITARY	4	
FEDERAL	0	
AFFIDAVIT	0	
Total Ballots	83	
Less - Inapplicable Federal/Special Presidential Ballots	0	
Total Applicable Ballots	83	
THOMAS P. DINAPOLI (DEMOCRATIC)	62	
PAUL RODRIGUEZ (REPUBLICAN)	13	
PAUL RODRIGUEZ (CONSERVATIVE)	3	
THOMAS P. DINAPOLI (WORKING FAMILIES)	2	
Total Votes	80	
Unrecorded	3	
//33		
PUBLIC COUNTER	432	
MANUALLY COUNTED EMERGENCY	0	
ABSENTEE / MILITARY	26	
FEDERAL	2	
AFFIDAVIT	5	
Total Ballots	465	
Less - Inapplicable Federal/Special Presidential Ballots	(2)	
Total Applicable Ballots	463	
THOMAS P. DINAPOLI (DEMOCRATIC)	371	
PAUL RODRIGUEZ (REPUBLICAN)	49	
PAUL RODRIGUEZ (CONSERVATIVE)	4	
THOMAS P. DINAPOLI (WORKING FAMILIES)	13	
UNATTRIBUTABLE WRITE-IN (WRITE-IN)	2	
5. u		

#### Statement and Return Report by ED/AD General Election - 11/08/2022 Queens County



State Comptroller (Citywide), vote for	OI I	September 1985
3/33		
PUBLIC COUNTER	179	
MANUALLY COUNTED EMERGENCY	0	
ABSENTEE / MILITARY	9	
FEDERAL	0	
AFFIDAVIT	2	
Total Ballots	190	
Less - Inapplicable Federal/Special Presidential Ballots	0	
Total Applicable Ballots	190	
THOMAS P. DINAPOLI (DEMOCRATIC)	159	
PAUL RODRIGUEZ (REPUBLICAN)	17	
PAUL RODRIGUEZ (CONSERVATIVE)	1	
THOMAS P. DINAPOLI (WORKING FAMILIES)	5	
Total Votes	182	
Unrecorded	8	
0/33		
PUBLIC COUNTER	506	
MANUALLY COUNTED EMERGENCY	0	
ABSENTEE / MILITARY	30	
FEDERAL	0	
AFFIDAVIT	1	
	537	
Total Ballots  Less - Inapplicable Federal/Special Presidential Ballots	0	
Total Applicable Ballots	537	
THOMAS P. DINAPOLI (DEMOCRATIC)	467	
PAUL RODRIGUEZ (REPUBLICAN)	39	
PAUL RODRIGUEZ (CONSERVATIVE)	5	
THOMAS P. DINAPOLI (WORKING FAMILIES)	14	
CHARLTON D'SOUZA (WRITE-IN)	1	
Total Votes	526	
Unrecorded	11	
)/33		
PUBLIC COUNTER	539	
MANUALLY COUNTED EMERGENCY	0	
ABSENTEE / MILITARY	51	
FEDERAL	0	
AFFIDAVIT	9	
Total Ballots	599	
Less - Inapplicable Federal/Special Presidential Ballots	0	
Total Applicable Ballots	599_	
THOMAS P. DINAPOLI (DEMOCRATIC)	514	
PAUL RODRIGUEZ (REPUBLICAN)	49	
PAUL RODRIGUEZ (CONSERVATIVE)	4	
THOMAS P. DINAPOLI (WORKING FAMILIES)	15	
Total Votes	582	
Unrecorded	17	

#### Statement and Return Report by ED/AD General Election - 11/08/2022 Queens County



#### All Parties and Independent Bodies

PUBLIC COUNTER	420
MANUALLY COUNTED EMERGENCY	0
ABSENTEE / MILITARY	41
FEDERAL	1
AFFIDAVIT	5
Total Ballots	467
Less - Inapplicable Federal/Special Presidential Ballots	(1)
Total Applicable Ballots	466
THOMAS P. DINAPOLI (DEMOCRATIC)	400
PAUL RODRIGUEZ (REPUBLICAN)	28
PAUL RODRIGUEZ (CONSERVATIVE)	2
THOMAS P. DINAPOLI (WORKING FAMILIES)	13
Total Votes	443
Unrecorded	23
33	
PUBLIC COUNTER	666
MANUALLY COUNTED EMERGENCY	0
ABSENTEE / MILITARY	40
FEDERAL	0
AFFIDAVIT	9
Total Ballots	715
Less - Inapplicable Federal/Special Presidential Ballots	0
Total Applicable Ballots	715
THOMAS P. DINAPOLI (DEMOCRATIC)	642
PAUL RODRIGUEZ (REPUBLICAN)	30
PAUL RODRIGUEZ (CONSERVATIVE)	6
THOMAS P. DINAPOLI (WORKING FAMILIES)	7
UNCOUNTED WRITE-IN PER STATUTE (WRITE-IN)	1
Total Votes	686
Unrecorded	29

#### Statement and Return Report by ED/AD General Election - 11/08/2022 Queens County



## All Parties and Independent Bodies

383	
0	
26	
0	
3	
412	
0	
412	
350	
18	
3	
14	
1	
386	
26	
525	
0	
31	
2	
7	
565	
(2)	
563	
478	
47	
3	
14	
542	
21	
667	
0	
36	
0	
2	
705	
0	
705	
631	
30	
3	
17	
681	
24	
	0 26 0 3 3 412 0 412 350 18 3 14 1 386 26 525 0 31 2 7 565 (2) 563 478 47 3 14 542 21 667 0 36 0 2 705 0 705 631 30 3 3 17 681

#### Statement and Return Report by ED/AD General Election - 11/08/2022 Queens County



#### All Parties and Independent Bodies

6/33	
PUBLIC COUNTER	628
MANUALLY COUNTED EMERGENCY	0
ABSENTEE / MILITARY	46
FEDERAL	0
AFFIDAVIT	3
Total Ballots	677
Less - Inapplicable Federal/Special Presidential Ballots	0
Total Applicable Ballots	677
THOMAS P. DINAPOLI (DEMOCRATIC)	602
PAUL RODRIGUEZ (REPUBLICAN)	20
PAUL RODRIGUEZ (CONSERVATIVE)	4
THOMAS P. DINAPOLI (WORKING FAMILIES)	17
WILLIAM K. SCHMIDT (WRITE-IN)	1
Total Votes	644
Unrecorded	33
7/33	
PUBLIC COUNTER	607
MANUALLY COUNTED EMERGENCY	0
ABSENTEE / MILITARY	36
FEDERAL	1
AFFIDAVIT	5
Total Ballots	649
Less - Inapplicable Federal/Special Presidential Ballots	(1)
Total Applicable Ballots	648
THOMAS P. DINAPOLI (DEMOCRATIC)	585
PAUL RODRIGUEZ (REPUBLICAN)	22
PAUL RODRIGUEZ (CONSERVATIVE)	8
THOMAS P. DINAPOLI (WORKING FAMILIES)	14
JERMAINE WASHINGTON (WRITE-IN)	1
Total Votes	630
Unrecorded	18

#### Statement and Return Report by ED/AD General Election - 11/08/2022 Queens County



State Comptroller (Citywide), vote to	<u> </u>	September 1980
38/33		
PUBLIC COUNTER	537	
MANUALLY COUNTED EMERGENCY	0	
ABSENTEE / MILITARY	28	
FEDERAL	0	
AFFIDAVIT	5	
Total Ballots	570	
Less - Inapplicable Federal/Special Presidential Ballots	0	
Total Applicable Ballots	570	
THOMAS P. DINAPOLI (DEMOCRATIC)	516	
PAUL RODRIGUEZ (REPUBLICAN)	25	
PAUL RODRIGUEZ (CONSERVATIVE)	0	
THOMAS P. DINAPOLI (WORKING FAMILIES)	10	
Total Votes	551	
Unrecorded	19	
39/33		
PUBLIC COUNTER	434	
MANUALLY COUNTED EMERGENCY	0	
ABSENTEE / MILITARY	18	
FEDERAL	1	
AFFIDAVIT	2	
Total Ballots	455	
Less - Inapplicable Federal/Special Presidential Ballots	(1)	
Total Applicable Ballots	454	
THOMAS P. DINAPOLI (DEMOCRATIC)	412	
PAUL RODRIGUEZ (REPUBLICAN)	15	
PAUL RODRIGUEZ (CONSERVATIVE)	2	
THOMAS P. DINAPOLI (WORKING FAMILIES)	12	
Total Votes	441	
Unrecorded	13	
0/33	-	
PUBLIC COUNTER	382	
MANUALLY COUNTED EMERGENCY	0	
ABSENTEE / MILITARY	29	
FEDERAL	0	
AFFIDAVIT	1	
Total Ballots	412	
Less - Inapplicable Federal/Special Presidential Ballots	0	
Total Applicable Ballots	412	
THOMAS P. DINAPOLI (DEMOCRATIC)	355	
PAUL RODRIGUEZ (REPUBLICAN)	22	
PAUL RODRIGUEZ (CONSERVATIVE)	7	
THOMAS P. DINAPOLI (WORKING FAMILIES)	13	
Total Votes	397	
Unrecorded	15	

#### Statement and Return Report by ED/AD General Election - 11/08/2022 Queens County



41/33		
PUBLIC COUNTER	331	
MANUALLY COUNTED EMERGENCY	0	
ABSENTEE / MILITARY	22	
FEDERAL	0	
AFFIDAVIT	5	
Total Ballots	358	
Less - Inapplicable Federal/Special Presidential Ballots	0	
Total Applicable Ballots	358	
THOMAS P. DINAPOLI (DEMOCRATIC)	333	
PAUL RODRIGUEZ (REPUBLICAN)	7	
PAUL RODRIGUEZ (CONSERVATIVE)	1	
THOMAS P. DINAPOLI (WORKING FAMILIES)	9	
Total Votes	350	
Unrecorded	8	
12/33	<u> </u>	
PUBLIC COUNTER	497	
MANUALLY COUNTED EMERGENCY	0	
ABSENTEE / MILITARY	40	
FEDERAL	0	
AFFIDAVIT	6	
Total Ballots		
Less - Inapplicable Federal/Special Presidential Ballots	0	
Total Applicable Ballots	543	
THOMAS P. DINAPOLI (DEMOCRATIC)	481	
PAUL RODRIGUEZ (REPUBLICAN)	25	
PAUL RODRIGUEZ (CONSERVATIVE)	1	
THOMAS P. DINAPOLI (WORKING FAMILIES)	<u>'</u> 14	
Total Votes		
Unrecorded	22	
43/33		
PUBLIC COUNTER	296	
MANUALLY COUNTED EMERGENCY	0	
ABSENTEE / MILITARY	17	
FEDERAL	0	
AFFIDAVIT	4	
Total Ballots	<b>317</b>	
Less - Inapplicable Federal/Special Presidential Ballots	<u> </u>	
Total Applicable Ballots	317	
THOMAS P. DINAPOLI (DEMOCRATIC)	284	
PAUL RODRIGUEZ (REPUBLICAN)	5_	
PAUL RODRIGUEZ (CONSERVATIVE)	2	
THOMAS P. DINAPOLI (WORKING FAMILIES)	12	
Total Votes	303	
Unrecorded	14	

#### Statement and Return Report by ED/AD General Election - 11/08/2022 Queens County



#### All Parties and Independent Bodies

33	
PUBLIC COUNTER	597
MANUALLY COUNTED EMERGENCY	0
ABSENTEE / MILITARY	39
FEDERAL	1
AFFIDAVIT	6
Total Ballots	643
Less - Inapplicable Federal/Special Presidential Ballots	(1)
Total Applicable Ballots	642
THOMAS P. DINAPOLI (DEMOCRATIC)	575
PAUL RODRIGUEZ (REPUBLICAN)	29
PAUL RODRIGUEZ (CONSERVATIVE)	5
THOMAS P. DINAPOLI (WORKING FAMILIES)	13
Total Votes	622
Unrecorded	20
33	
PUBLIC COUNTER	444
MANUALLY COUNTED EMERGENCY	0
ABSENTEE / MILITARY	21
FEDERAL	0
AFFIDAVIT	9
Total Ballots	474
Less - Inapplicable Federal/Special Presidential Ballots	0
Total Applicable Ballots	474
THOMAS P. DINAPOLI (DEMOCRATIC)	419
PAUL RODRIGUEZ (REPUBLICAN)	16
PAUL RODRIGUEZ (CONSERVATIVE)	3
THOMAS P. DINAPOLI (WORKING FAMILIES)	14
UNATTRIBUTABLE WRITE-IN (WRITE-IN)	1
Total Votes	453
Unrecorded	21

#### Statement and Return Report by ED/AD General Election - 11/08/2022 Queens County



### All Parties and Independent Bodies

046/33		
PUBLIC COUNTER	588	
MANUALLY COUNTED EMERGENCY	0	
ABSENTEE / MILITARY	38	
FEDERAL	0	
AFFIDAVIT	7	
Total Ballots	633	
Less - Inapplicable Federal/Special Presidential Ballots	0	
Total Applicable Ballots	633	
THOMAS P. DINAPOLI (DEMOCRATIC)	554	
PAUL RODRIGUEZ (REPUBLICAN)	31	
PAUL RODRIGUEZ (CONSERVATIVE)	1	
THOMAS P. DINAPOLI (WORKING FAMILIES)	16	
JUMAANE WILLIAMS (WRITE-IN)	1	
Total Votes	603	
Unrecorded	30	
47/33		
PUBLIC COUNTER	490	
MANUALLY COUNTED EMERGENCY	0	
ABSENTEE / MILITARY	33	
FEDERAL	1	
AFFIDAVIT	6	
Total Ballots	530	
Less - Inapplicable Federal/Special Presidential Ballots	(1)	
Total Applicable Ballots	529	
THOMAS P. DINAPOLI (DEMOCRATIC)	459	
PAUL RODRIGUEZ (REPUBLICAN)	24	
PAUL RODRIGUEZ (CONSERVATIVE)	6	
THOMAS P. DINAPOLI (WORKING FAMILIES)	13	
Total Votes	502	
Unrecorded	27	
48/33		
PUBLIC COUNTER	466	
MANUALLY COUNTED EMERGENCY	0	
ABSENTEE / MILITARY	34	
FEDERAL	0	
AFFIDAVIT	2	
Total Ballots	502	
Less - Inapplicable Federal/Special Presidential Ballots	0	
Total Applicable Ballots	502	
THOMAS P. DINAPOLI (DEMOCRATIC)	456	
PAUL RODRIGUEZ (REPUBLICAN)	16	
PAUL RODRIGUEZ (CONSERVATIVE)	1	
THOMAS P. DINAPOLI (WORKING FAMILIES)	15	
Total Votes	488	
Unrecorded	14	

#### Statement and Return Report by ED/AD General Election - 11/08/2022 Queens County



#### All Parties and Independent Bodies

49/33	
PUBLIC COUNTER	231
MANUALLY COUNTED EMERGENCY	0
ABSENTEE / MILITARY	14
FEDERAL	0
AFFIDAVIT	4
Total Ballots	249
Less - Inapplicable Federal/Special Presidential Ballots	0
Total Applicable Ballots	249
THOMAS P. DINAPOLI (DEMOCRATIC)	220
PAUL RODRIGUEZ (REPUBLICAN)	6
PAUL RODRIGUEZ (CONSERVATIVE)	3
THOMAS P. DINAPOLI (WORKING FAMILIES)	13
Total Votes	242
Unrecorded	7
0/33	
PUBLIC COUNTER	494
MANUALLY COUNTED EMERGENCY	0
ABSENTEE / MILITARY	39
FEDERAL	0
AFFIDAVIT	7
Total Ballots	540
Less - Inapplicable Federal/Special Presidential Ballots	0
Total Applicable Ballots	540
iotal Applicable Dallots	340
THOMAS P. DINAPOLI (DEMOCRATIC)	484
THOMAS P. DINAPOLI (DEMOCRATIC)	484
THOMAS P. DINAPOLI (DEMOCRATIC) PAUL RODRIGUEZ (REPUBLICAN)	484 23
THOMAS P. DINAPOLI (DEMOCRATIC) PAUL RODRIGUEZ (REPUBLICAN) PAUL RODRIGUEZ (CONSERVATIVE)	484 23 3
THOMAS P. DINAPOLI (DEMOCRATIC)  PAUL RODRIGUEZ (REPUBLICAN)  PAUL RODRIGUEZ (CONSERVATIVE)  THOMAS P. DINAPOLI (WORKING FAMILIES)	484 23 3 12
THOMAS P. DINAPOLI (DEMOCRATIC)  PAUL RODRIGUEZ (REPUBLICAN)  PAUL RODRIGUEZ (CONSERVATIVE)  THOMAS P. DINAPOLI (WORKING FAMILIES)  ARNOLD MCKINLEY (WRITE-IN)	484 23 3 12 1
THOMAS P. DINAPOLI (DEMOCRATIC)  PAUL RODRIGUEZ (REPUBLICAN)  PAUL RODRIGUEZ (CONSERVATIVE)  THOMAS P. DINAPOLI (WORKING FAMILIES)  ARNOLD MCKINLEY (WRITE-IN)  ROGER WAREHAM (WRITE-IN)	484 23 3 12 1 1

#### Statement and Return Report by ED/AD General Election - 11/08/2022 Queens County



#### All Parties and Independent Bodies

/33	
PUBLIC COUNTER	600
MANUALLY COUNTED EMERGENCY	0
ABSENTEE / MILITARY	41
FEDERAL	0
AFFIDAVIT	4
Total Ballots	645
Less - Inapplicable Federal/Special Presidential Ballots	0
Total Applicable Ballots	645
THOMAS P. DINAPOLI (DEMOCRATIC)	542
PAUL RODRIGUEZ (REPUBLICAN)	45
PAUL RODRIGUEZ (CONSERVATIVE)	2
THOMAS P. DINAPOLI (WORKING FAMILIES)	24
OSTER BRYAN (WRITE-IN)	1
UNATTRIBUTABLE WRITE-IN (WRITE-IN)	1
Total Votes	615
Unrecorded	30
33	
PUBLIC COUNTER	549
MANUALLY COUNTED EMERGENCY	0
ABSENTEE / MILITARY	40
FEDERAL	0
AFFIDAVIT	9
Total Ballots	598
Less - Inapplicable Federal/Special Presidential Ballots	0
Total Applicable Ballots	598
THOMAS P. DINAPOLI (DEMOCRATIC)	525
PAUL RODRIGUEZ (REPUBLICAN)	34
PAUL RODRIGUEZ (CONSERVATIVE)	3
THOMAS P. DINAPOLI (WORKING FAMILIES)	12
Total Votes	574
Unrecorded	24

#### Statement and Return Report by ED/AD General Election - 11/08/2022 Queens County



State Comptroller (Citywide), vote for	OI I	A Old Market
53/33		
PUBLIC COUNTER	388	
MANUALLY COUNTED EMERGENCY	0	
ABSENTEE / MILITARY	37	
FEDERAL	1	
AFFIDAVIT	10	
Total Ballots	436	
Less - Inapplicable Federal/Special Presidential Ballots	(1)	
Total Applicable Ballots	435	
THOMAS P. DINAPOLI (DEMOCRATIC)	386	
PAUL RODRIGUEZ (REPUBLICAN)	24	
PAUL RODRIGUEZ (CONSERVATIVE)	0	
THOMAS P. DINAPOLI (WORKING FAMILIES)	12	
Total Votes	422	
Unrecorded	13	
54/33		
PUBLIC COUNTER	449	
MANUALLY COUNTED EMERGENCY	0	
ABSENTEE / MILITARY	25	
FEDERAL	0	
AFFIDAVIT	3	
Total Ballots	477	
Less - Inapplicable Federal/Special Presidential Ballots	0	
Total Applicable Ballots	477	
THOMAS P. DINAPOLI (DEMOCRATIC)	430	
PAUL RODRIGUEZ (REPUBLICAN)	24	
PAUL RODRIGUEZ (CONSERVATIVE)	4	
THOMAS P. DINAPOLI (WORKING FAMILIES)	6	
Total Votes	464	
Unrecorded	13	
55/33		
PUBLIC COUNTER	401	
MANUALLY COUNTED EMERGENCY	0	
ABSENTEE / MILITARY	28	
FEDERAL	0	
AFFIDAVIT	0	
Total Ballots	429	
Less - Inapplicable Federal/Special Presidential Ballots	0	
Total Applicable Ballots	429	
THOMAS P. DINAPOLI (DEMOCRATIC)	359	
PAUL RODRIGUEZ (REPUBLICAN)	40	
PAUL RODRIGUEZ (CONSERVATIVE)	1	
THOMAS P. DINAPOLI (WORKING FAMILIES)	12	
Total Votes	412	
Unrecorded	17	

#### Statement and Return Report by ED/AD General Election - 11/08/2022 Queens County



#### All Parties and Independent Bodies

5/33	
PUBLIC COUNTER	547
MANUALLY COUNTED EMERGENCY	0
ABSENTEE / MILITARY	37
FEDERAL	0
AFFIDAVIT	13
Total Ballots	597
Less - Inapplicable Federal/Special Presidential Ballots	0
Total Applicable Ballots	597
THOMAS P. DINAPOLI (DEMOCRATIC)	514
PAUL RODRIGUEZ (REPUBLICAN)	23
PAUL RODRIGUEZ (CONSERVATIVE)	10
THOMAS P. DINAPOLI (WORKING FAMILIES)	20
UNATTRIBUTABLE WRITE-IN (WRITE-IN)	1
Total Votes	568
Unrecorded	29
7/33	
PUBLIC COUNTER	380
MANUALLY COUNTED EMERGENCY	0
ABSENTEE / MILITARY	36
FEDERAL	0
AFFIDAVIT	5
Total Ballots	421
Less - Inapplicable Federal/Special Presidential Ballots	0
Total Applicable Ballots	421
THOMAS P. DINAPOLI (DEMOCRATIC)	363
PAUL RODRIGUEZ (REPUBLICAN)	19
PAUL RODRIGUEZ (CONSERVATIVE)	2
THOMAS P. DINAPOLI (WORKING FAMILIES)	16
Total Votes	400
Unrecorded	21

#### Statement and Return Report by ED/AD General Election - 11/08/2022 Queens County



#### All Parties and Independent Bodies

8/33	
PUBLIC COUNTER	425
MANUALLY COUNTED EMERGENCY	0
ABSENTEE / MILITARY	22
FEDERAL	0
AFFIDAVIT	6
Total Ballots	453
Less - Inapplicable Federal/Special Presidential Ballots	0
Total Applicable Ballots	453
THOMAS P. DINAPOLI (DEMOCRATIC)	382
PAUL RODRIGUEZ (REPUBLICAN)	44
PAUL RODRIGUEZ (CONSERVATIVE)	1
THOMAS P. DINAPOLI (WORKING FAMILIES)	8
UNATTRIBUTABLE WRITE-IN (WRITE-IN)	1
Total Votes	436
Unrecorded	17
33	
PUBLIC COUNTER	285
MANUALLY COUNTED EMERGENCY	0
ABSENTEE / MILITARY	22
FEDERAL	0
AFFIDAVIT	2
Total Ballots	309
Less - Inapplicable Federal/Special Presidential Ballots	0
Total Applicable Ballots	309
THOMAS P. DINAPOLI (DEMOCRATIC)	267
PAUL RODRIGUEZ (REPUBLICAN)	16
PAUL RODRIGUEZ (CONSERVATIVE)	2
THOMAS P. DINAPOLI (WORKING FAMILIES)	11
BERNARD SANDERS (WRITE-IN)	1
WILLIAM K. SCHMIDT (WRITE-IN)	1
Total Votes	298
Unrecorded	11

#### Statement and Return Report by ED/AD General Election - 11/08/2022 Queens County



## All Parties and Independent Bodies

State Comptroller	(Citywide)	), vote	for 1
-------------------	------------	---------	-------

60/33		
PUBLIC COUNTER	408	
MANUALLY COUNTED EMERGENCY	0	
ABSENTEE / MILITARY	34	
FEDERAL	0	
AFFIDAVIT	2	
Total Ballots	444	
Less - Inapplicable Federal/Special Presidential Ballots	0	
Total Applicable Ballots	444	
THOMAS P. DINAPOLI (DEMOCRATIC)	384	
PAUL RODRIGUEZ (REPUBLICAN)	22	
PAUL RODRIGUEZ (CONSERVATIVE)	2	
THOMAS P. DINAPOLI (WORKING FAMILIES)	18	
Total Votes	426	
Unrecorded	18	
61/33		
PUBLIC COUNTER	409	
MANUALLY COUNTED EMERGENCY	0	
ABSENTEE / MILITARY	31	
FEDERAL	1	
AFFIDAVIT	5	
Total Ballots	446	
Less - Inapplicable Federal/Special Presidential Ballots	(1)	
Total Applicable Ballots	445	
THOMAS P. DINAPOLI (DEMOCRATIC)	370	
PAUL RODRIGUEZ (REPUBLICAN)	31	
PAUL RODRIGUEZ (CONSERVATIVE)	3	
THOMAS P. DINAPOLI (WORKING FAMILIES)	12	
Total Votes	416	
Unrecorded	29	
62/33		
PUBLIC COUNTER	214	
MANUALLY COUNTED EMERGENCY	0	
ABSENTEE / MILITARY	19	
FEDERAL	0	
AFFIDAVIT	2	
Total Ballots	235	
Less - Inapplicable Federal/Special Presidential Ballots	0	
Total Applicable Ballots	235	
THOMAS P. DINAPOLI (DEMOCRATIC)	209	
PAUL RODRIGUEZ (REPUBLICAN)	12	
PAUL RODRIGUEZ (CONSERVATIVE)	1	
THOMAS P. DINAPOLI (WORKING FAMILIES)	5	
Total Votes	227	
Unrecorded	8	

#### Statement and Return Report by ED/AD General Election - 11/08/2022 **Queens County**



## All Parties and Independent Bodies

State Compiler (City Mac), vote is	• •	~400000
3/33		
PUBLIC COUNTER	278	
MANUALLY COUNTED EMERGENCY	0	
ABSENTEE / MILITARY	13	
FEDERAL	0	
AFFIDAVIT	1	
Total Ballots	292	
Less - Inapplicable Federal/Special Presidential Ballots	0	
Total Applicable Ballots	292	
THOMAS P. DINAPOLI (DEMOCRATIC)	241	
PAUL RODRIGUEZ (REPUBLICAN)	29	
PAUL RODRIGUEZ (CONSERVATIVE)	2	
THOMAS P. DINAPOLI (WORKING FAMILIES)	8	
Total Votes	280	
Unrecorded	12	
/33	12	
PUBLIC COUNTER	1	
MANUALLY COUNTED EMERGENCY	0	
ABSENTEE / MILITARY	0	
FEDERAL	0	
AFFIDAVIT	0	
Total Ballots	1	
Less - Inapplicable Federal/Special Presidential Ballots	0	
Total Applicable Ballots	1	
THOMAS P. DINAPOLI (DEMOCRATIC)	1	
PAUL RODRIGUEZ (REPUBLICAN)	0	
PAUL RODRIGUEZ (CONSERVATIVE)	0	
THOMAS P. DINAPOLI (WORKING FAMILIES)	0	
Total Votes	<u>_</u>	
33 COMBINED into: 064/33		
/33		
PUBLIC COUNTER	444	
MANUALLY COUNTED EMERGENCY	0	
ABSENTEE / MILITARY	38	
FEDERAL	2	
AFFIDAVIT	<u></u>	
Total Ballots	485	
Less - Inapplicable Federal/Special Presidential Ballots	(2)	
Total Applicable Ballots	483	
THOMAS P. DINAPOLI (DEMOCRATIC)	414	
PAUL RODRIGUEZ (REPUBLICAN)	31	
PAUL RODRIGUEZ (CONSERVATIVE)	5	
THOMAS P. DINAPOLI (WORKING FAMILIES)	12	
UNATTRIBUTABLE WRITE-IN (WRITE-IN)	1	
·	<u>.</u>	
Total Votes	463	

#### Statement and Return Report by ED/AD General Election - 11/08/2022 Queens County



#### All Parties and Independent Bodies

1/34	
PUBLIC COUNTER	719
MANUALLY COUNTED EMERGENCY	0
ABSENTEE / MILITARY	51
FEDERAL	2
AFFIDAVIT	23
Total Ballots	795
Less - Inapplicable Federal/Special Presidential Ballots	(2)
Total Applicable Ballots	793
THOMAS P. DINAPOLI (DEMOCRATIC)	421
PAUL RODRIGUEZ (REPUBLICAN)	255
PAUL RODRIGUEZ (CONSERVATIVE)	16
THOMAS P. DINAPOLI (WORKING FAMILIES)	80
INDRAN GOURUCDES (WRITE-IN)	1
UNATTRIBUTABLE WRITE-IN (WRITE-IN)	1
Total Votes	774
Unrecorded	19
34	
PUBLIC COUNTER	95
MANUALLY COUNTED EMERGENCY	0
ABSENTEE / MILITARY	5
FEDERAL	0
AFFIDAVIT	1
Total Ballots	101
Less - Inapplicable Federal/Special Presidential Ballots	0
Total Applicable Ballots	101
THOMAS P. DINAPOLI (DEMOCRATIC)	50
PAUL RODRIGUEZ (REPUBLICAN)	39
PAUL RODRIGUEZ (CONSERVATIVE)	1
THOMAS P. DINAPOLI (WORKING FAMILIES)	4
Total Votes	94
Unrecorded	7

#### Statement and Return Report by ED/AD General Election - 11/08/2022 Queens County



### All Parties and Independent Bodies

State Comptroller (Citywide), vote it		The same of the sa
03/34		
PUBLIC COUNTER	424	
MANUALLY COUNTED EMERGENCY	0	
ABSENTEE / MILITARY	19	
FEDERAL	1	
AFFIDAVIT	1	
Total Ballots	445	
Less - Inapplicable Federal/Special Presidential Ballots	(1)	
Total Applicable Ballots	444	
THOMAS P. DINAPOLI (DEMOCRATIC)	234	
PAUL RODRIGUEZ (REPUBLICAN)	129	
PAUL RODRIGUEZ (CONSERVATIVE)	16	
THOMAS P. DINAPOLI (WORKING FAMILIES)	48	
Total Votes	427	
Unrecorded	17	
14/34		
PUBLIC COUNTER	500	
MANUALLY COUNTED EMERGENCY	0	
ABSENTEE / MILITARY	38	
FEDERAL	2	
AFFIDAVIT	11	
Total Ballots	551	
Less - Inapplicable Federal/Special Presidential Ballots	(2)	
Total Applicable Ballots	549	
THOMAS P. DINAPOLI (DEMOCRATIC)	322	
PAUL RODRIGUEZ (REPUBLICAN)	112	
PAUL RODRIGUEZ (CONSERVATIVE)	10	
THOMAS P. DINAPOLI (WORKING FAMILIES)	87	
UNATTRIBUTABLE WRITE-IN (WRITE-IN)	3	
Total Votes	534	
Unrecorded	15	
5/34		
PUBLIC COUNTER	355	
MANUALLY COUNTED EMERGENCY	0	
ABSENTEE / MILITARY	18	
FEDERAL	1	
AFFIDAVIT	9	
Total Ballots	383	
Less - Inapplicable Federal/Special Presidential Ballots	(1)	
Total Applicable Ballots	382	
THOMAS P. DINAPOLI (DEMOCRATIC)	218	
PAUL RODRIGUEZ (REPUBLICAN)	92	
PAUL RODRIGUEZ (CONSERVATIVE)	5	
THOMAS P. DINAPOLI (WORKING FAMILIES)	61	
Total Votes	376	
Unrecorded	6	

#### Statement and Return Report by ED/AD General Election - 11/08/2022 Queens County



# All Parties and Independent Bodies

State Comptroller	(Citywide)	), vote for 1
-------------------	------------	---------------

DE/24	· ·	-wanning
D6/34	400	
PUBLIC COUNTER	102	
MANUALLY COUNTED EMERGENCY	0	
ABSENTEE / MILITARY	3	
FEDERAL	4	
AFFIDAVIT	0	
Total Ballots	109	
Less - Inapplicable Federal/Special Presidential Ballots	(4)	
Total Applicable Ballots	105	
THOMAS P. DINAPOLI (DEMOCRATIC)	54	
PAUL RODRIGUEZ (REPUBLICAN)	24	
PAUL RODRIGUEZ (CONSERVATIVE)	2	
THOMAS P. DINAPOLI (WORKING FAMILIES)	20	
Total Votes	100	
Unrecorded	5	
7/34		
PUBLIC COUNTER	603	
MANUALLY COUNTED EMERGENCY	0	
ABSENTEE / MILITARY	21	
FEDERAL	9	
AFFIDAVIT	17	
Total Ballots	650	
Less - Inapplicable Federal/Special Presidential Ballots	(9)	
Total Applicable Ballots	641	
THOMAS P. DINAPOLI (DEMOCRATIC)	368	
PAUL RODRIGUEZ (REPUBLICAN)	151	
PAUL RODRIGUEZ (CONSERVATIVE)	10	
THOMAS P. DINAPOLI (WORKING FAMILIES)	96	
Total Votes	625	
Unrecorded	16	
/34		
PUBLIC COUNTER	669	
MANUALLY COUNTED EMERGENCY	0	
ABSENTEE / MILITARY	32	
FEDERAL	5	
AFFIDAVIT	10	
Total Ballots	716	
Less - Inapplicable Federal/Special Presidential Ballots	(5)	
Total Applicable Ballots	711	
THOMAS P. DINAPOLI (DEMOCRATIC)	394	
PAUL RODRIGUEZ (REPUBLICAN)	171	
PAUL RODRIGUEZ (CONSERVATIVE)	13	
THOMAS P. DINAPOLI (WORKING FAMILIES)	106	
UNATTRIBUTABLE WRITE-IN (WRITE-IN)	2	
Total Votes	686	
Unrecorded	25	

#### Statement and Return Report by ED/AD General Election - 11/08/2022 Queens County



#### All Parties and Independent Bodies

/34	
PUBLIC COUNTER	511
MANUALLY COUNTED EMERGENCY	0
ABSENTEE / MILITARY	48
FEDERAL	4
AFFIDAVIT	8
Total Ballots	571
Less - Inapplicable Federal/Special Presidential Ballots	(4)
Total Applicable Ballots	567
THOMAS P. DINAPOLI (DEMOCRATIC)	292
PAUL RODRIGUEZ (REPUBLICAN)	176
PAUL RODRIGUEZ (CONSERVATIVE)	12
THOMAS P. DINAPOLI (WORKING FAMILIES)	63
UNATTRIBUTABLE WRITE-IN (WRITE-IN)	1
Total Votes	544
Unrecorded	23
/34	
PUBLIC COUNTER	7
MANUALLY COUNTED EMERGENCY	0
ABSENTEE / MILITARY	1
FEDERAL	0
AFFIDAVIT	0
Total Ballots	8
Less - Inapplicable Federal/Special Presidential Ballots	0
Total Applicable Ballots	8
THOMAS P. DINAPOLI (DEMOCRATIC)	2
PAUL RODRIGUEZ (REPUBLICAN)	2
PAUL RODRIGUEZ (CONSERVATIVE)	0
THOMAS P. DINAPOLI (WORKING FAMILIES)	1
Total Votes	5
Unrecorded	3

#### Statement and Return Report by ED/AD General Election - 11/08/2022 Queens County



#### **All Parties and Independent Bodies**

BLIC COUNTER NUALLY COUNTED EMERGENCY SENTEE / MILITARY SERAL IDAVIT II Ballots S - Inapplicable Federal/Special Presidential Ballots II Applicable Ballots DMAS P. DINAPOLI (DEMOCRATIC) IL RODRIGUEZ (REPUBLICAN)	512 0 36 1 4 553 (1) 552
EENTEE / MILITARY  DERAL  IDAVIT  II Ballots  S - Inapplicable Federal/Special Presidential Ballots  II Applicable Ballots  DMAS P. DINAPOLI (DEMOCRATIC)  IL RODRIGUEZ (REPUBLICAN)	36 1 4 553 (1) 552
IDAVIT II Ballots Is - Inapplicable Federal/Special Presidential Ballots II Applicable Ballots II Applicable Ballots II RODRIGUEZ (REPUBLICAN)	1 4 553 (1) 552
IDAVIT  II Ballots S - Inapplicable Federal/Special Presidential Ballots  II Applicable Ballots  DMAS P. DINAPOLI (DEMOCRATIC) IL RODRIGUEZ (REPUBLICAN)	4 553 (1) 552
Il Ballots s - Inapplicable Federal/Special Presidential Ballots Il Applicable Ballots DMAS P. DINAPOLI (DEMOCRATIC) IL RODRIGUEZ (REPUBLICAN)	553 (1) 552
s - Inapplicable Federal/Special Presidential Ballots  II Applicable Ballots  DMAS P. DINAPOLI (DEMOCRATIC)  IL RODRIGUEZ (REPUBLICAN)	(1) <b>552</b>
II Applicable Ballots  DMAS P. DINAPOLI (DEMOCRATIC)  IL RODRIGUEZ (REPUBLICAN)	552
DMAS P. DINAPOLI (DEMOCRATIC) IL RODRIGUEZ (REPUBLICAN)	
L RODRIGUEZ (REPUBLICAN)	320
	92
L RODRIGUEZ (CONSERVATIVE)	4
MAS P. DINAPOLI (WORKING FAMILIES)	122
COUNTED WRITE-IN PER STATUTE (WRITE-IN)	1
Il Votes	539
ecorded	13
BLIC COUNTER	874
NUALLY COUNTED EMERGENCY	0
ENTEE / MILITARY	41
ERAL	9
IDAVIT	10
l Ballots	934
s - Inapplicable Federal/Special Presidential Ballots	(9)
Il Applicable Ballots	925
	517
OMAS P. DINAPOLI (DEMOCRATIC)	317
	202
DMAS P. DINAPOLI (DEMOCRATIC)	
DMAS P. DINAPOLI (DEMOCRATIC) IL RODRIGUEZ (REPUBLICAN)	202
DMAS P. DINAPOLI (DEMOCRATIC) IL RODRIGUEZ (REPUBLICAN) IL RODRIGUEZ (CONSERVATIVE)	202 17
DMAS P. DINAPOLI (DEMOCRATIC)  IL RODRIGUEZ (REPUBLICAN)  IL RODRIGUEZ (CONSERVATIVE)  DMAS P. DINAPOLI (WORKING FAMILIES)	202 17 163

#### Statement and Return Report by ED/AD General Election - 11/08/2022 Queens County



State Comptroller (Citywide), vote	e ior i	The same of the sa
13/34		
PUBLIC COUNTER	839	
MANUALLY COUNTED EMERGENCY	0	
ABSENTEE / MILITARY	47	
FEDERAL	6	
AFFIDAVIT	14	
Total Ballots	906	
Less - Inapplicable Federal/Special Presidential Ballots	(6)	
Total Applicable Ballots	900	
THOMAS P. DINAPOLI (DEMOCRATIC)	500	
PAUL RODRIGUEZ (REPUBLICAN)	211	
PAUL RODRIGUEZ (CONSERVATIVE)	9	
THOMAS P. DINAPOLI (WORKING FAMILIES)	163	
Total Votes	883	
Unrecorded	17	
1/34	11	
PUBLIC COUNTER	752	
MANUALLY COUNTED EMERGENCY	0	
ABSENTEE / MILITARY	33	
FEDERAL	6	
AFFIDAVIT	10	
Total Ballots	801	
Less - Inapplicable Federal/Special Presidential Ballots	(6)	
Total Applicable Ballots	795	
THOMAS P. DINAPOLI (DEMOCRATIC)	422	
PAUL RODRIGUEZ (REPUBLICAN)	221	
PAUL RODRIGUEZ (CONSERVATIVE)	21	
THOMAS P. DINAPOLI (WORKING FAMILIES)	111	
WILLIAM K. SCHMIDT (WRITE-IN)	1	
Total Votes	776	
Unrecorded	19	
/34		
PUBLIC COUNTER	268	
MANUALLY COUNTED EMERGENCY	0	
ABSENTEE / MILITARY	26	
FEDERAL	3	
AFFIDAVIT	3	
Total Ballots	300	
Less - Inapplicable Federal/Special Presidential Ballots	(3)	
Total Applicable Ballots	297	
THOMAS P. DINAPOLI (DEMOCRATIC)	119	
PAUL RODRIGUEZ (REPUBLICAN)	148	
PAUL RODRIGUEZ (CONSERVATIVE)	4	
THOMAS P. DINAPOLI (WORKING FAMILIES)	19	
Total Votes	290	
Unrecorded	7	

#### Statement and Return Report by ED/AD General Election - 11/08/2022 Queens County



State Comptroller (Citywide), vote to	<u> </u>	The same of the sa
016/34		
PUBLIC COUNTER	242	
MANUALLY COUNTED EMERGENCY	0	
ABSENTEE / MILITARY	13	
FEDERAL	0	
AFFIDAVIT	4	
Total Ballots	259	
Less - Inapplicable Federal/Special Presidential Ballots	0	
Total Applicable Ballots	259	
THOMAS P. DINAPOLI (DEMOCRATIC)	97	
PAUL RODRIGUEZ (REPUBLICAN)	138	
PAUL RODRIGUEZ (CONSERVATIVE)	6	
THOMAS P. DINAPOLI (WORKING FAMILIES)	13	
Total Votes	254	
Unrecorded	5	
7/34		
PUBLIC COUNTER	524	
MANUALLY COUNTED EMERGENCY	0	
ABSENTEE / MILITARY	30	
FEDERAL	0	
AFFIDAVIT	16	
Total Ballots	570	
Less - Inapplicable Federal/Special Presidential Ballots	0	
Total Applicable Ballots	570	
THOMAS P. DINAPOLI (DEMOCRATIC)	268	
PAUL RODRIGUEZ (REPUBLICAN)	170	
PAUL RODRIGUEZ (CONSERVATIVE)	14	
THOMAS P. DINAPOLI (WORKING FAMILIES)	99	
Total Votes	551	
Unrecorded	19	
8/34		
PUBLIC COUNTER	500	
MANUALLY COUNTED EMERGENCY	0	
ABSENTEE / MILITARY	36	
FEDERAL	3	
AFFIDAVIT	13	
Total Ballots	552	
Less - Inapplicable Federal/Special Presidential Ballots	(3)	
Total Applicable Ballots	549	
THOMAS P. DINAPOLI (DEMOCRATIC)	302	
	139	
PAUL RODRIGUEZ (REPUBLICAN) PAUL RODRIGUEZ (CONSERVATIVE)	139	
THOMAS P. DINAPOLI (WORKING FAMILIES)	75	
Total Votes		
Unrecorded	20	

#### Statement and Return Report by ED/AD General Election - 11/08/2022 Queens County



State Comptroller (Citywide), vote to	01 1	The same of the sa
9/34		
PUBLIC COUNTER	583	
MANUALLY COUNTED EMERGENCY	0	
ABSENTEE / MILITARY	33	
FEDERAL	7	
AFFIDAVIT	14	
Total Ballots	637	
Less - Inapplicable Federal/Special Presidential Ballots	(7)	
Total Applicable Ballots	630	
THOMAS P. DINAPOLI (DEMOCRATIC)	343	
PAUL RODRIGUEZ (REPUBLICAN)	145	
PAUL RODRIGUEZ (CONSERVATIVE)	18	
THOMAS P. DINAPOLI (WORKING FAMILIES)	105	
Total Votes	611	
Unrecorded	19	
0/34		
PUBLIC COUNTER	389	
MANUALLY COUNTED EMERGENCY	0	
ABSENTEE / MILITARY	39	
FEDERAL	2	
AFFIDAVIT	4	
Total Ballots	434	
Less - Inapplicable Federal/Special Presidential Ballots	(2)	
Total Applicable Ballots	432	
THOMAS P. DINAPOLI (DEMOCRATIC)	229	
PAUL RODRIGUEZ (REPUBLICAN)	124	
PAUL RODRIGUEZ (CONSERVATIVE)	6	
THOMAS P. DINAPOLI (WORKING FAMILIES)	64	
UNATTRIBUTABLE WRITE-IN (WRITE-IN)	1	
Total Votes	424	
Unrecorded	8	
/34		
PUBLIC COUNTER	372	
MANUALLY COUNTED EMERGENCY	0	
ABSENTEE / MILITARY	27	
FEDERAL	3	
AFFIDAVIT	2	
Total Ballots	404	
Less - Inapplicable Federal/Special Presidential Ballots	(3)	
Total Applicable Ballots	401	
THOMAS P. DINAPOLI (DEMOCRATIC)	301	
PAUL RODRIGUEZ (REPUBLICAN)	59	
PAUL RODRIGUEZ (CONSERVATIVE)	6	
THOMAS P. DINAPOLI (WORKING FAMILIES)	10	
Total Votes	376	
Unrecorded	25	

#### Statement and Return Report by ED/AD General Election - 11/08/2022 Queens County



### All Parties and Independent Bodies

22/34		
PUBLIC COUNTER	163	
MANUALLY COUNTED EMERGENCY	0	
ABSENTEE / MILITARY		
FEDERAL	0	
AFFIDAVIT	3	
Total Ballots	177	
Less - Inapplicable Federal/Special Presidential Ballots	0	
Total Applicable Ballots	177	
THOMAS P. DINAPOLI (DEMOCRATIC)	122	
PAUL RODRIGUEZ (REPUBLICAN)	31	
PAUL RODRIGUEZ (CONSERVATIVE)	6	
THOMAS P. DINAPOLI (WORKING FAMILIES)	3	
Total Votes	162	
Unrecorded	15	
23/34	13	
PUBLIC COUNTER	100	
MANUALLY COUNTED EMERGENCY	122	
	<u>0</u> 11	
ABSENTEE / MILITARY FEDERAL	0	
AFFIDAVIT	3	
	136	
Total Ballots Less - Inapplicable Federal/Special Presidential Ballots	0	
Total Applicable Ballots	136	
THOMAS P. DINAPOLI (DEMOCRATIC)	84	
PAUL RODRIGUEZ (REPUBLICAN)	30	
PAUL RODRIGUEZ (CONSERVATIVE)	<u>3</u> 16	
THOMAS P. DINAPOLI (WORKING FAMILIES)	133	
Total Votes		
Unrecorded	3	
24/34		
PUBLIC COUNTER	303	
MANUALLY COUNTED EMERGENCY	0	
ABSENTEE / MILITARY	35	
FEDERAL AFEIDAVIT	2	
AFFIDAVIT	12	
Total Ballots Less - Inapplicable Federal/Special Presidential Ballots	<b>352</b> (2)	
·	350	
Total Applicable Ballots		
THOMAS P. DINAPOLI (DEMOCRATIC)	188	
PAUL RODRIGUEZ (REPUBLICAN)	93	
PAUL RODRIGUEZ (CONSERVATIVE)	6	
THOMAS P. DINAPOLI (WORKING FAMILIES)	48	
Total Votes	335	

#### Statement and Return Report by ED/AD General Election - 11/08/2022 **Queens County**



## All Parties and Independent Bodies

State Comptioner (Citywide), vote in	и і	Communication of the Communica
025/34		
PUBLIC COUNTER	60	
MANUALLY COUNTED EMERGENCY	0	
ABSENTEE / MILITARY	1	
FEDERAL	0	
AFFIDAVIT	0	
Total Ballots	61	
Less - Inapplicable Federal/Special Presidential Ballots	0	
Total Applicable Ballots	61	
THOMAS P. DINAPOLI (DEMOCRATIC)	20	
PAUL RODRIGUEZ (REPUBLICAN)	30	
PAUL RODRIGUEZ (CONSERVATIVE)	3	
THOMAS P. DINAPOLI (WORKING FAMILIES)	6	
Total Votes	59	
Unrecorded	2	
26/34		
PUBLIC COUNTER	1	
MANUALLY COUNTED EMERGENCY	0	
ABSENTEE / MILITARY	0	
FEDERAL	0	
AFFIDAVIT	0	
Total Ballots	1	
Less - Inapplicable Federal/Special Presidential Ballots	0	
Total Applicable Ballots	1	
THOMAS P. DINAPOLI (DEMOCRATIC)	1	
PAUL RODRIGUEZ (REPUBLICAN)	0	
PAUL RODRIGUEZ (CONSERVATIVE)	0	
THOMAS P. DINAPOLI (WORKING FAMILIES)	0	
Total Votes	1	
27/34		
PUBLIC COUNTER	645	
MANUALLY COUNTED EMERGENCY	0	
ABSENTEE / MILITARY	31	
FEDERAL	3	
AFFIDAVIT	9	
Total Ballots	688	
Less - Inapplicable Federal/Special Presidential Ballots	(3)	
Total Applicable Ballots	685	
THOMAS P. DINAPOLI (DEMOCRATIC)	278	
PAUL RODRIGUEZ (REPUBLICAN)	332	
PAUL RODRIGUEZ (CONSERVATIVE)	18	
THOMAS P. DINAPOLI (WORKING FAMILIES)	34	
FRANK PERAM (WRITE-IN)	1	
WILLIAM K. SCHMIDT (WRITE-IN)	1	
Total Votes	664	
Unrecorded	21	
	<b>-</b> '	

#### Statement and Return Report by ED/AD General Election - 11/08/2022 **Queens County**



# All Parties and Independent Bodies

State Comptroller (Citywide), vote for 1

State Comptroller (Citywide), vote for	<u>'</u>	A Ola A
8/34		
PUBLIC COUNTER	348	
MANUALLY COUNTED EMERGENCY	0	
ABSENTEE / MILITARY	27	
FEDERAL	1	
AFFIDAVIT	9	
Total Ballots	385	
Less - Inapplicable Federal/Special Presidential Ballots	(1)	
Total Applicable Ballots	384	
THOMAS P. DINAPOLI (DEMOCRATIC)	177	
PAUL RODRIGUEZ (REPUBLICAN)	163	
PAUL RODRIGUEZ (CONSERVATIVE)	14	
THOMAS P. DINAPOLI (WORKING FAMILIES)	21	
Total Votes	375	
Unrecorded	9	
9/34	<u> </u>	
PUBLIC COUNTER	248	
MANUALLY COUNTED EMERGENCY	0	
ABSENTEE / MILITARY	7	
FEDERAL	0	
AFFIDAVIT	3	
Total Ballots	258	
Less - Inapplicable Federal/Special Presidential Ballots	0	
Total Applicable Ballots	258	
THOMAS P. DINAPOLI (DEMOCRATIC)	125	
PAUL RODRIGUEZ (REPUBLICAN)	105	
PAUL RODRIGUEZ (CONSERVATIVE)	2	
THOMAS P. DINAPOLI (WORKING FAMILIES)	13	
Total Votes	245	
Unrecorded	13	
0/34		
PUBLIC COUNTER	352	
MANUALLY COUNTED EMERGENCY	0	
ABSENTEE / MILITARY	21	
FEDERAL	2	
AFFIDAVIT	6	
Total Ballots	381	
Less - Inapplicable Federal/Special Presidential Ballots	(2)	
Total Applicable Ballots	379	
THOMAS P. DINAPOLI (DEMOCRATIC)	182	
PAUL RODRIGUEZ (REPUBLICAN)	152	
PAUL RODRIGUEZ (CONSERVATIVE)	10	
THOMAS P. DINAPOLI (WORKING FAMILIES)	18	
YE WEST (WRITE-IN)	1	
Total Votes	363	
Unrecorded	16	

#### Statement and Return Report by ED/AD General Election - 11/08/2022 Queens County



### All Parties and Independent Bodies

31/34		
PUBLIC COUNTER	440	
MANUALLY COUNTED EMERGENCY	410	
ABSENTEE / MILITARY	15	
FEDERAL	15	
AFFIDAVIT	3	
Total Ballots	429	
Less - Inapplicable Federal/Special Presidential Ballots	(1)	
Total Applicable Ballots	428	
THOMAS P. DINAPOLI (DEMOCRATIC)	205	
PAUL RODRIGUEZ (REPUBLICAN)	164	
PAUL RODRIGUEZ (CONSERVATIVE)	10	
THOMAS P. DINAPOLI (WORKING FAMILIES)	30	
Total Votes	409	
Unrecorded	19	
2/34		
PUBLIC COUNTER	263	
MANUALLY COUNTED EMERGENCY	0	
ABSENTEE / MILITARY	10	
FEDERAL	1	
AFFIDAVIT	2	
Total Ballots	276	
Less - Inapplicable Federal/Special Presidential Ballots	(1)	
Total Applicable Ballots	275	
THOMAS P. DINAPOLI (DEMOCRATIC)	138	
PAUL RODRIGUEZ (REPUBLICAN)	114	
PAUL RODRIGUEZ (CONSERVATIVE)	5	
THOMAS P. DINAPOLI (WORKING FAMILIES)	8	
LETITIA A. JAMES (WRITE-IN)	<u>5</u>	
Total Votes	266	
	9	
Unrecorded	9	
3/34		
PUBLIC COUNTER	260	
MANUALLY COUNTED EMERGENCY	0	
ABSENTEE / MILITARY	15	
FEDERAL	1	
AFFIDAVIT	1	
Total Ballots	277	
Less - Inapplicable Federal/Special Presidential Ballots	(1)	
Total Applicable Ballots	276	
THOMAS P. DINAPOLI (DEMOCRATIC)	154	
PAUL RODRIGUEZ (REPUBLICAN)	86	
PAUL RODRIGUEZ (CONSERVATIVE)	3	
THOMAS P. DINAPOLI (WORKING FAMILIES)	26	
Total Votes	269	
Unrecorded	7	

#### Statement and Return Report by ED/AD General Election - 11/08/2022 Queens County



### All Parties and Independent Bodies

34/34		
PUBLIC COUNTER	166	
MANUALLY COUNTED EMERGENCY	0	
ABSENTEE / MILITARY	21	
FEDERAL	2	
AFFIDAVIT	3	
Total Ballots	192	
Less - Inapplicable Federal/Special Presidential Ballots	(2)	
Total Applicable Ballots	190	
THOMAS P. DINAPOLI (DEMOCRATIC)	126	
PAUL RODRIGUEZ (REPUBLICAN)	42	
PAUL RODRIGUEZ (CONSERVATIVE)	2	
THOMAS P. DINAPOLI (WORKING FAMILIES)	13	
Total Votes	183	
Unrecorded	7	
35/34	•	
PUBLIC COUNTER	216	
MANUALLY COUNTED EMERGENCY	0	
ABSENTEE / MILITARY	10	
FEDERAL	0	
AFFIDAVIT	5	
Total Ballots	231	
Less - Inapplicable Federal/Special Presidential Ballots	0	
Total Applicable Ballots	231	
THOMAS P. DINAPOLI (DEMOCRATIC)	128	
PAUL RODRIGUEZ (REPUBLICAN)	72	
PAUL RODRIGUEZ (CONSERVATIVE)	6	
THOMAS P. DINAPOLI (WORKING FAMILIES)	12	
	218	
Total Votes		
Unrecorded	13	
36/34		
PUBLIC COUNTER	412	
MANUALLY COUNTED EMERGENCY	0	
ABSENTEE / MILITARY	24	
FEDERAL	2	
AFFIDAVIT	4	
Total Ballots	442	
Less - Inapplicable Federal/Special Presidential Ballots	(2)	
Total Applicable Ballots	440_	
THOMAS P. DINAPOLI (DEMOCRATIC)	229	
PAUL RODRIGUEZ (REPUBLICAN)	156	
PAUL RODRIGUEZ (CONSERVATIVE)	5	
THOMAS P. DINAPOLI (WORKING FAMILIES)	26	
Total Votes	416	
Unrecorded	24	

#### Statement and Return Report by ED/AD General Election - 11/08/2022 Queens County



State Comptroller (Citywide), vote fo	or 1	A Old Manufacture
37/34		
PUBLIC COUNTER	182	
MANUALLY COUNTED EMERGENCY	0	
ABSENTEE / MILITARY	16	
FEDERAL	0	
AFFIDAVIT	4	
Total Ballots	202	
Less - Inapplicable Federal/Special Presidential Ballots	0	
Total Applicable Ballots	202	
THOMAS P. DINAPOLI (DEMOCRATIC)	107	
PAUL RODRIGUEZ (REPUBLICAN)	67	
PAUL RODRIGUEZ (CONSERVATIVE)	7	
THOMAS P. DINAPOLI (WORKING FAMILIES)	11	
Total Votes	192	
Unrecorded	10	
38/34		
PUBLIC COUNTER	232	
MANUALLY COUNTED EMERGENCY	0	
ABSENTEE / MILITARY	13	
FEDERAL	1	
AFFIDAVIT	0	
Total Ballots	246	
Less - Inapplicable Federal/Special Presidential Ballots	(1)	
Total Applicable Ballots	245	
THOMAS P. DINAPOLI (DEMOCRATIC)	117	
PAUL RODRIGUEZ (REPUBLICAN)	66	
PAUL RODRIGUEZ (CONSERVATIVE)	7	
THOMAS P. DINAPOLI (WORKING FAMILIES)	44	
Total Votes	234	
Unrecorded	11	
39/34	<u>.</u>	
PUBLIC COUNTER	445	
MANUALLY COUNTED EMERGENCY	0	
ABSENTEE / MILITARY	14	
FEDERAL	0	
AFFIDAVIT	5	
Total Ballots	464	
Less - Inapplicable Federal/Special Presidential Ballots	0	
Total Applicable Ballots	464	
THOMAS P. DINAPOLI (DEMOCRATIC)	251	
PAUL RODRIGUEZ (REPUBLICAN)	107	
PAUL RODRIGUEZ (CONSERVATIVE)	15	
·		
THOMAS P THINAPOLL (WORKING FAMILIES)	/:3	
THOMAS P. DINAPOLI (WORKING FAMILIES)  Total Votes		

#### Statement and Return Report by ED/AD General Election - 11/08/2022 Queens County



### All Parties and Independent Bodies

10/34		
PUBLIC COUNTER	489	
MANUALLY COUNTED EMERGENCY	0	
ABSENTEE / MILITARY	18	
FEDERAL	2	
AFFIDAVIT	4	
Total Ballots	513	
Less - Inapplicable Federal/Special Presidential Ballots	(2)	
Total Applicable Ballots	511	
THOMAS P. DINAPOLI (DEMOCRATIC)	295	
PAUL RODRIGUEZ (REPUBLICAN)	134	
PAUL RODRIGUEZ (CONSERVATIVE)	12	
THOMAS P. DINAPOLI (WORKING FAMILIES)	52	
RAMARLEY GRAHAM (WRITE-IN)	1	
Total Votes	494	
Unrecorded	17	
1/34		
PUBLIC COUNTER	583	
MANUALLY COUNTED EMERGENCY	0	
ABSENTEE / MILITARY	47	
FEDERAL	5	
AFFIDAVIT	5	
Total Ballots	640	
Less - Inapplicable Federal/Special Presidential Ballots	(5)	
Total Applicable Ballots	635	
THOMAS P. DINAPOLI (DEMOCRATIC)	371	
PAUL RODRIGUEZ (REPUBLICAN)	154	
PAUL RODRIGUEZ (CONSERVATIVE)	17	
THOMAS P. DINAPOLI (WORKING FAMILIES)	68	
Total Votes	610	
Unrecorded	25	
2/34		
PUBLIC COUNTER	379	
MANUALLY COUNTED EMERGENCY	0	
ABSENTEE / MILITARY	24	
FEDERAL	1	
AFFIDAVIT	4	
Total Ballots	408	
Less - Inapplicable Federal/Special Presidential Ballots	(1)	
Total Applicable Ballots	407	
THOMAS P. DINAPOLI (DEMOCRATIC)	251	
PAUL RODRIGUEZ (REPUBLICAN)	96	
PAUL RODRIGUEZ (CONSERVATIVE)	9	
THOMAS P. DINAPOLI (WORKING FAMILIES)	39	
Total Votes	395	
Unrecorded	12	

#### Statement and Return Report by ED/AD General Election - 11/08/2022 **Queens County**



## All Parties and Independent Bodies

43/34		
PUBLIC COUNTER	352	
MANUALLY COUNTED EMERGENCY	0	
ABSENTEE / MILITARY	7	
FEDERAL	1	
AFFIDAVIT	4	
Total Ballots	364	
Less - Inapplicable Federal/Special Presidential Ballots	(1)	
Total Applicable Ballots	363	
THOMAS P. DINAPOLI (DEMOCRATIC)	191	
PAUL RODRIGUEZ (REPUBLICAN)	113	
PAUL RODRIGUEZ (CONSERVATIVE)	4	
THOMAS P. DINAPOLI (WORKING FAMILIES)	34	
Total Votes	342	
Unrecorded	21	
14/34	Z 1	
PUBLIC COUNTER	424	
MANUALLY COUNTED EMERGENCY	0	
ABSENTEE / MILITARY	23	
FEDERAL	0	
AFFIDAVIT	8	
Total Ballots	455	
Less - Inapplicable Federal/Special Presidential Ballots	0	
Total Applicable Ballots	455	
THOMAS P. DINAPOLI (DEMOCRATIC)	243	
PAUL RODRIGUEZ (REPUBLICAN)	130	
PAUL RODRIGUEZ (CONSERVATIVE) THOMAS P. DINAPOLI (WORKING FAMILIES)	14	
	35	
Total Votes	422	
Unrecorded	33	
45/34		
PUBLIC COUNTER	185	
MANUALLY COUNTED EMERGENCY	0	
ABSENTEE / MILITARY	15	
FEDERAL	0	
AFFIDAVIT	2	
Total Ballots	202	
Less - Inapplicable Federal/Special Presidential Ballots	0	
Total Applicable Ballots	202	
THOMAS P. DINAPOLI (DEMOCRATIC)	92	
PAUL RODRIGUEZ (REPUBLICAN)	73	
PAUL RODRIGUEZ (CONSERVATIVE)	7	
THOMAS P. DINAPOLI (WORKING FAMILIES)	19	
Total Votes	191	
Unrecorded		

#### Statement and Return Report by ED/AD General Election - 11/08/2022 Queens County



#### All Parties and Independent Bodies

State Comptroller (Citywide), vote it	JI I	ON THE PROPERTY OF
46/34		
PUBLIC COUNTER	609	
MANUALLY COUNTED EMERGENCY	0	
ABSENTEE / MILITARY	38	
FEDERAL	0	
AFFIDAVIT	8	
Total Ballots	655	
Less - Inapplicable Federal/Special Presidential Ballots	0	
Total Applicable Ballots	655	
THOMAS P. DINAPOLI (DEMOCRATIC)	366	
PAUL RODRIGUEZ (REPUBLICAN)	175	
PAUL RODRIGUEZ (CONSERVATIVE)	11	
THOMAS P. DINAPOLI (WORKING FAMILIES)	68	
LULA SILVA (WRITE-IN)	1	
Total Votes	621	
Unrecorded	34	
7/34		
PUBLIC COUNTER	506	
MANUALLY COUNTED EMERGENCY	0	
ABSENTEE / MILITARY	45	
FEDERAL	0	
AFFIDAVIT	2	
Total Ballots	553	
Less - Inapplicable Federal/Special Presidential Ballots	0	
Total Applicable Ballots	553	
THOMAS P. DINAPOLI (DEMOCRATIC)	319	
PAUL RODRIGUEZ (REPUBLICAN)	159	
PAUL RODRIGUEZ (CONSERVATIVE)	14	
THOMAS P. DINAPOLI (WORKING FAMILIES)	31	
GABRIEL SATINOFF (WRITE-IN)	1	
UNATTRIBUTABLE WRITE-IN (WRITE-IN)	1	
Total Votes	525	
Unrecorded	28	

#### Statement and Return Report by ED/AD General Election - 11/08/2022 Queens County



### All Parties and Independent Bodies

State Comptioner (Citywide), vote it	<u> </u>	The same of the sa
8/34		
PUBLIC COUNTER	318	
MANUALLY COUNTED EMERGENCY	0	
ABSENTEE / MILITARY	21	
FEDERAL	0	
AFFIDAVIT	11	
Total Ballots	350	
Less - Inapplicable Federal/Special Presidential Ballots	0	
Total Applicable Ballots	350	
THOMAS P. DINAPOLI (DEMOCRATIC)	204	
PAUL RODRIGUEZ (REPUBLICAN)	85	
PAUL RODRIGUEZ (CONSERVATIVE)	7	
THOMAS P. DINAPOLI (WORKING FAMILIES)	43	
Total Votes	339	
Unrecorded	11	
9/34		
PUBLIC COUNTER	299	
MANUALLY COUNTED EMERGENCY	0	
ABSENTEE / MILITARY	18	
FEDERAL	4	
AFFIDAVIT	2	
Total Ballots	323	
Less - Inapplicable Federal/Special Presidential Ballots	(4)	
Total Applicable Ballots	319	
THOMAS P. DINAPOLI (DEMOCRATIC)	184	
PAUL RODRIGUEZ (REPUBLICAN)	65	
PAUL RODRIGUEZ (CONSERVATIVE)	10	
THOMAS P. DINAPOLI (WORKING FAMILIES)	50	
JIMMY DORE (WRITE-IN)	<u></u>	
Total Votes	310	
Unrecorded	9	
)/34	-	
PUBLIC COUNTER	74	
MANUALLY COUNTED EMERGENCY	0	
ABSENTEE / MILITARY	0	
FEDERAL	0	
AFFIDAVIT	3	
Total Ballots	77	
Less - Inapplicable Federal/Special Presidential Ballots	0	
Total Applicable Ballots	77	
THOMAS P. DINAPOLI (DEMOCRATIC)	43	
PAUL RODRIGUEZ (REPUBLICAN)	23	
PAUL RODRIGUEZ (CONSERVATIVE)	23	
THOMAS P. DINAPOLI (WORKING FAMILIES)	5	
Total Votes	73	
Unrecorded	4	

#### Statement and Return Report by ED/AD General Election - 11/08/2022 Queens County



State Comptroller (Citywide), vote to	· ·	The same of the sa
1/34		
PUBLIC COUNTER	415	
MANUALLY COUNTED EMERGENCY	0	
ABSENTEE / MILITARY	30	
FEDERAL	0	
AFFIDAVIT	3	
Total Ballots	448	
Less - Inapplicable Federal/Special Presidential Ballots	0	
Total Applicable Ballots	448	
THOMAS P. DINAPOLI (DEMOCRATIC)	257	
PAUL RODRIGUEZ (REPUBLICAN)	130	
PAUL RODRIGUEZ (CONSERVATIVE)	11	
THOMAS P. DINAPOLI (WORKING FAMILIES)	35	
Total Votes	433	
Unrecorded	15	
2/34		
PUBLIC COUNTER	452	
MANUALLY COUNTED EMERGENCY	0	
ABSENTEE / MILITARY	11	
FEDERAL	2	
AFFIDAVIT	2	
Total Ballots	467	
Less - Inapplicable Federal/Special Presidential Ballots	(2)	
Total Applicable Ballots	465	
THOMAS P. DINAPOLI (DEMOCRATIC)	269	
PAUL RODRIGUEZ (REPUBLICAN)	127	
PAUL RODRIGUEZ (CONSERVATIVE)	11	
THOMAS P. DINAPOLI (WORKING FAMILIES)	41	
Total Votes	448	
Unrecorded	17	
3/34		
PUBLIC COUNTER	239	
MANUALLY COUNTED EMERGENCY	0	
ABSENTEE / MILITARY	19	
FEDERAL	1	
AFFIDAVIT	2	
Total Ballots		
Less - Inapplicable Federal/Special Presidential Ballots	(1)	
Total Applicable Ballots	260	
THOMAS P. DINAPOLI (DEMOCRATIC)	135	
PAUL RODRIGUEZ (REPUBLICAN)	88	
PAUL RODRIGUEZ (REPUBLICAN) PAUL RODRIGUEZ (CONSERVATIVE)	5	
THOMAS P. DINAPOLI (WORKING FAMILIES)	22	
	250	
Total Votes Unrecorded		

#### Statement and Return Report by ED/AD General Election - 11/08/2022 **Queens County**



## All Parties and Independent Bodies

otate compressor (organico), vote is		
/34		
PUBLIC COUNTER	50	
MANUALLY COUNTED EMERGENCY	0	
ABSENTEE / MILITARY	2	
FEDERAL	0	
AFFIDAVIT	0	
Total Ballots	52	
Less - Inapplicable Federal/Special Presidential Ballots	0	
Total Applicable Ballots	52_	
THOMAS P. DINAPOLI (DEMOCRATIC)	22	
PAUL RODRIGUEZ (REPUBLICAN)	22	
PAUL RODRIGUEZ (CONSERVATIVE)	0	
THOMAS P. DINAPOLI (WORKING FAMILIES)	1	
Total Votes	45	
Unrecorded	7	
34		
PUBLIC COUNTER	178	
MANUALLY COUNTED EMERGENCY	0	
ABSENTEE / MILITARY	4	
FEDERAL	6	
AFFIDAVIT	1	
Total Ballots	189	
Less - Inapplicable Federal/Special Presidential Ballots	(6)	
Total Applicable Ballots	183	
THOMAS P. DINAPOLI (DEMOCRATIC)	86	
PAUL RODRIGUEZ (REPUBLICAN)	58	
PAUL RODRIGUEZ (CONSERVATIVE)	4	
THOMAS P. DINAPOLI (WORKING FAMILIES)	<u>.</u> 14	
Total Votes	162	
Unrecorded	21	
34 COMBINED into: 017/34	21	
34	227	
PUBLIC COUNTER	207	
MANUALLY COUNTED EMERGENCY	0	
ABSENTEE / MILITARY	6	
FEDERAL	0	
AFFIDAVIT	3	
Total Ballots	216	
Less - Inapplicable Federal/Special Presidential Ballots	0	
Total Applicable Ballots	216	
THOMAS P. DINAPOLI (DEMOCRATIC)	113	
PAUL RODRIGUEZ (REPUBLICAN)	66	
PAUL RODRIGUEZ (CONSERVATIVE)	2	
THOMAS P. DINAPOLI (WORKING FAMILIES)	15	
Total Votes	196	
Unrecorded	20	

#### Statement and Return Report by ED/AD General Election - 11/08/2022 Queens County



### All Parties and Independent Bodies

58/34		
PUBLIC COUNTER	215	
MANUALLY COUNTED EMERGENCY	0	
ABSENTEE / MILITARY	6	
FEDERAL	0	
AFFIDAVIT	1	
Total Ballots	222	
Less - Inapplicable Federal/Special Presidential Ballots	0	
Total Applicable Ballots	222	
THOMAS P. DINAPOLI (DEMOCRATIC)	133	
PAUL RODRIGUEZ (REPUBLICAN)	66	
PAUL RODRIGUEZ (CONSERVATIVE)	1	
THOMAS P. DINAPOLI (WORKING FAMILIES)	9	
LETITIA A. JAMES (WRITE-IN)	1	
Total Votes	210	
Unrecorded	12	
9/34		
PUBLIC COUNTER	293	
MANUALLY COUNTED EMERGENCY	0	
ABSENTEE / MILITARY	5	
FEDERAL	1	
AFFIDAVIT	5	
Total Ballots	304	
Less - Inapplicable Federal/Special Presidential Ballots	(1)	
Total Applicable Ballots	303	
THOMAS P. DINAPOLI (DEMOCRATIC)	146	
PAUL RODRIGUEZ (REPUBLICAN)	95	
PAUL RODRIGUEZ (CONSERVATIVE)	7	
THOMAS P. DINAPOLI (WORKING FAMILIES)	14	
Total Votes	262	
Unrecorded	41	
0/34		
PUBLIC COUNTER	283	
MANUALLY COUNTED EMERGENCY	0	
ABSENTEE / MILITARY	13	
FEDERAL	0	
AFFIDAVIT	2	
Total Ballots	298	
Less - Inapplicable Federal/Special Presidential Ballots	0	
Total Applicable Ballots	298	
THOMAS P. DINAPOLI (DEMOCRATIC)	136	
PAUL RODRIGUEZ (REPUBLICAN)	108	
PAUL RODRIGUEZ (CONSERVATIVE)	10	
THOMAS P. DINAPOLI (WORKING FAMILIES)	18	
Total Votes	272	
Unrecorded	26	

#### Statement and Return Report by ED/AD General Election - 11/08/2022 Queens County





0/34 COMBINED into: 016/34
1/34 COMBINED into: 016/34
2/34 COMBINED into: 016/34
3/34 COMBINED into: 016/34
4/34 COMBINED into: 003/34
5/34 COMBINED into: 003/34
6/34 COMBINED into: 003/34
7/34 COMBINED into: 003/34
8/34 COMBINED into: 003/34

#### Statement and Return Report by ED/AD General Election - 11/08/2022 Queens County



### All Parties and Independent Bodies

State Comptioner (Citywide), vote it		The comments of the comments o
01/35		
PUBLIC COUNTER	341	
MANUALLY COUNTED EMERGENCY	0	
ABSENTEE / MILITARY	19	
FEDERAL	2	
AFFIDAVIT	7	
Total Ballots	369	
Less - Inapplicable Federal/Special Presidential Ballots	(2)	
Total Applicable Ballots	367	
THOMAS P. DINAPOLI (DEMOCRATIC)	146	
PAUL RODRIGUEZ (REPUBLICAN)	177	
PAUL RODRIGUEZ (CONSERVATIVE)	10	
THOMAS P. DINAPOLI (WORKING FAMILIES)	23	
Total Votes	356	
Unrecorded	11	
02/35		
PUBLIC COUNTER	249	
MANUALLY COUNTED EMERGENCY	0	
ABSENTEE / MILITARY	13	
FEDERAL	0	
AFFIDAVIT	3	
Total Ballots	265	
Less - Inapplicable Federal/Special Presidential Ballots	0	
Total Applicable Ballots	265	
THOMAS P. DINAPOLI (DEMOCRATIC)	143	
PAUL RODRIGUEZ (REPUBLICAN)	90	
PAUL RODRIGUEZ (CONSERVATIVE)	3	
THOMAS P. DINAPOLI (WORKING FAMILIES)	15	
Total Votes	251	
Unrecorded	14	
03/35		
PUBLIC COUNTER	192	
MANUALLY COUNTED EMERGENCY	0	
ABSENTEE / MILITARY	11	
FEDERAL	0	
AFFIDAVIT	3	
Total Ballots	206	
Less - Inapplicable Federal/Special Presidential Ballots	0	
Total Applicable Ballots	206	
THOMAS P. DINAPOLI (DEMOCRATIC)	130	
PAUL RODRIGUEZ (REPUBLICAN)	54	
PAUL RODRIGUEZ (CONSERVATIVE)	3	
THOMAS P. DINAPOLI (WORKING FAMILIES)	11	
Total Votes	198	
Unrecorded	8	

#### Statement and Return Report by ED/AD General Election - 11/08/2022 Queens County



State Comptroller (Citywide), vote to	<u> </u>	The same of the sa
04/35		
PUBLIC COUNTER	267	
MANUALLY COUNTED EMERGENCY	0	
ABSENTEE / MILITARY	16	
FEDERAL	1	
AFFIDAVIT	0	
Total Ballots	284	
Less - Inapplicable Federal/Special Presidential Ballots	(1)	
Total Applicable Ballots	283	
THOMAS P. DINAPOLI (DEMOCRATIC)	172	
PAUL RODRIGUEZ (REPUBLICAN)	77	
PAUL RODRIGUEZ (CONSERVATIVE)	3	
THOMAS P. DINAPOLI (WORKING FAMILIES)	16	
Total Votes	268	
Unrecorded	15	
05/35		
PUBLIC COUNTER	263	
MANUALLY COUNTED EMERGENCY	0	
ABSENTEE / MILITARY	32	
FEDERAL	0	
AFFIDAVIT	6	
Total Ballots	301	
Less - Inapplicable Federal/Special Presidential Ballots	0	
Total Applicable Ballots	301	
THOMAS P. DINAPOLI (DEMOCRATIC)	207	
PAUL RODRIGUEZ (REPUBLICAN)	67	
PAUL RODRIGUEZ (CONSERVATIVE)	10	
THOMAS P. DINAPOLI (WORKING FAMILIES)	14	
Total Votes	298	
Unrecorded	3	
06/35		
PUBLIC COUNTER	329	
MANUALLY COUNTED EMERGENCY	0	
ABSENTEE / MILITARY	7	
FEDERAL	0	
AFFIDAVIT	2	
Total Ballots	338	
Less - Inapplicable Federal/Special Presidential Ballots	0	
Total Applicable Ballots	338	
THOMAS P. DINAPOLI (DEMOCRATIC)	243	
PAUL RODRIGUEZ (REPUBLICAN)	60	
PAUL RODRIGUEZ (CONSERVATIVE)	5	
THOMAS P. DINAPOLI (WORKING FAMILIES)	19	
Total Votes	327	
Unrecorded	11	

#### Statement and Return Report by ED/AD General Election - 11/08/2022 Queens County



### All Parties and Independent Bodies

07/05		
07/35		
PUBLIC COUNTER	527	
MANUALLY COUNTED EMERGENCY	0	
ABSENTEE / MILITARY	28	
FEDERAL	0	
AFFIDAVIT	3	
Total Ballots	558	
Less - Inapplicable Federal/Special Presidential Ballots	0	
Total Applicable Ballots	558	
THOMAS P. DINAPOLI (DEMOCRATIC)	391	
PAUL RODRIGUEZ (REPUBLICAN)	120	
PAUL RODRIGUEZ (CONSERVATIVE)	12	
THOMAS P. DINAPOLI (WORKING FAMILIES)	18	
Total Votes	541	
Unrecorded	17	
08/35	.,	
PUBLIC COUNTER	478	
MANUALLY COUNTED EMERGENCY	0	
ABSENTEE / MILITARY	26	
FEDERAL	1	
AFFIDAVIT	4	
	509	
Total Ballots Less - Inapplicable Federal/Special Presidential Ballots	(1)	
Total Applicable Ballots	508	
THOMAS P. DINAPOLI (DEMOCRATIC)	381	
PAUL RODRIGUEZ (REPUBLICAN)	76	
PAUL RODRIGUEZ (CONSERVATIVE)	13	
THOMAS P. DINAPOLI (WORKING FAMILIES)	12	
Total Votes	482	
Unrecorded	26	
09/35		
PUBLIC COUNTER	169	
MANUALLY COUNTED EMERGENCY	0	
ABSENTEE / MILITARY	21	
FEDERAL	0	
AFFIDAVIT	7	
Total Ballots	197	
Less - Inapplicable Federal/Special Presidential Ballots	0	
Total Applicable Ballots	197	
THOMAS P. DINAPOLI (DEMOCRATIC)	71	
PAUL RODRIGUEZ (REPUBLICAN)	107	
PAUL RODRIGUEZ (CONSERVATIVE)	1	
THOMAS P. DINAPOLI (WORKING FAMILIES)	8	
Total Votes	187	
Unrecorded	10	

#### Statement and Return Report by ED/AD General Election - 11/08/2022 **Queens County**



## All Parties and Independent Bodies

10/35		
PUBLIC COUNTER	470	
	179	
MANUALLY COUNTED EMERGENCY ABSENTEE / MILITARY	0	
FEDERAL	<u>9</u> 1	
AFFIDAVIT	3	
	<u>3</u>	
Total Ballots Less - Inapplicable Federal/Special Presidential Ballots	(1)	
Total Applicable Ballots	191	
THOMAS P. DINAPOLI (DEMOCRATIC)	124	
PAUL RODRIGUEZ (REPUBLICAN)	44	
PAUL RODRIGUEZ (CONSERVATIVE)	7	
THOMAS P. DINAPOLI (WORKING FAMILIES)	8	
Total Votes	183	
Unrecorded	8	
11/35		
PUBLIC COUNTER	206	
MANUALLY COUNTED EMERGENCY	0	
ABSENTEE / MILITARY	5	
FEDERAL	0	
AFFIDAVIT	1	
Total Ballots	212	
Less - Inapplicable Federal/Special Presidential Ballots	0	
Total Applicable Ballots	212	
THOMAS P. DINAPOLI (DEMOCRATIC)	145	
PAUL RODRIGUEZ (REPUBLICAN)	40	
PAUL RODRIGUEZ (CONSERVATIVE)	3	
THOMAS P. DINAPOLI (WORKING FAMILIES)	8	
Total Votes	196	
Unrecorded	16	
12/35		
PUBLIC COUNTER	308	
MANUALLY COUNTED EMERGENCY	0	
ABSENTEE / MILITARY	10	
FEDERAL	0	
AFFIDAVIT	6	
Total Ballots	324	
Less - Inapplicable Federal/Special Presidential Ballots	0	
Total Applicable Ballots	324	
THOMAS P. DINAPOLI (DEMOCRATIC)	200	
PAUL RODRIGUEZ (REPUBLICAN)	<u>200</u> 85	
PAUL RODRIGUEZ (CONSERVATIVE)	8	
THOMAS P. DINAPOLI (WORKING FAMILIES)	11	
	304	
Total Votes Unrecorded	20	

# Statement and Return Report by ED/AD General Election - 11/08/2022 Queens County



# All Parties and Independent Bodies

13/35		
PUBLIC COUNTER	319	
MANUALLY COUNTED EMERGENCY	0	
ABSENTEE / MILITARY	10	
FEDERAL	0	
AFFIDAVIT	1	
Total Ballots	330	
Less - Inapplicable Federal/Special Presidential Ballots	0	
Total Applicable Ballots	330	
THOMAS P. DINAPOLI (DEMOCRATIC)	205	
PAUL RODRIGUEZ (REPUBLICAN)	92	
PAUL RODRIGUEZ (CONSERVATIVE)	7	
THOMAS P. DINAPOLI (WORKING FAMILIES)	12	
Total Votes	316	
Unrecorded		
14/35	• •	
PUBLIC COUNTER	330	
MANUALLY COUNTED EMERGENCY	0	
ABSENTEE / MILITARY	9	
FEDERAL	0	
AFFIDAVIT	4	
Total Ballots	343	
Less - Inapplicable Federal/Special Presidential Ballots	0	
Total Applicable Ballots	343	
THOMAS P. DINAPOLI (DEMOCRATIC)	247	
PAUL RODRIGUEZ (REPUBLICAN)	56	
PAUL RODRIGUEZ (CONSERVATIVE)	5	
THOMAS P. DINAPOLI (WORKING FAMILIES)	17	
Total Votes	325	
Unrecorded	18	
15/35	10	
PUBLIC COUNTER	265	
MANUALLY COUNTED EMERGENCY	0	
ABSENTEE / MILITARY	18	
FEDERAL	0	
AFFIDAVIT	2	
Total Ballots	285	
Less - Inapplicable Federal/Special Presidential Ballots	0	
Total Applicable Ballots	285	
THOMAS P. DINAPOLI (DEMOCRATIC)	197	
PAUL RODRIGUEZ (REPUBLICAN)	65	
PAUL RODRIGUEZ (CONSERVATIVE)	7	
THOMAS P. DINAPOLI (WORKING FAMILIES)	9	
Total Votes	278	
Unrecorded	7	

### Statement and Return Report by ED/AD General Election - 11/08/2022 Queens County



# All Parties and Independent Bodies

16/35		
PUBLIC COUNTER	396	
MANUALLY COUNTED EMERGENCY	0	
ABSENTEE / MILITARY	23	
FEDERAL	0	
AFFIDAVIT	3	
Total Ballots	422	
Less - Inapplicable Federal/Special Presidential Ballots	0	
Total Applicable Ballots	422	
THOMAS P. DINAPOLI (DEMOCRATIC)	299	
PAUL RODRIGUEZ (REPUBLICAN)	72	
PAUL RODRIGUEZ (CONSERVATIVE)	6	
THOMAS P. DINAPOLI (WORKING FAMILIES)	15	
Total Votes	392	
Unrecorded	30	
17/35		
PUBLIC COUNTER	267	
MANUALLY COUNTED EMERGENCY	0	
ABSENTEE / MILITARY	17	
FEDERAL	0	
AFFIDAVIT	4	
Total Ballots	288	
Less - Inapplicable Federal/Special Presidential Ballots	0	
Total Applicable Ballots	288	
THOMAS P. DINAPOLI (DEMOCRATIC)	153	
PAUL RODRIGUEZ (REPUBLICAN)	99	
PAUL RODRIGUEZ (CONSERVATIVE)	8	
THOMAS P. DINAPOLI (WORKING FAMILIES)	14	
Total Votes	274	
Unrecorded	14	
18/35	14	
PUBLIC COUNTER	215	
MANUALLY COUNTED EMERGENCY	0	
ABSENTEE / MILITARY	13	
FEDERAL	0	
AFFIDAVIT	<u></u>	
Total Ballots	233	
Less - Inapplicable Federal/Special Presidential Ballots	0	
Total Applicable Ballots	233	
THOMAS P. DINAPOLI (DEMOCRATIC)	122	
PAUL RODRIGUEZ (REPUBLICAN)	83	
PAUL RODRIGUEZ (CONSERVATIVE)	6	
THOMAS P. DINAPOLI (WORKING FAMILIES)	8	
Total Votes	219	
Unrecorded	14	

# Statement and Return Report by ED/AD General Election - 11/08/2022 Queens County



# All Parties and Independent Bodies

State Comptroller	(Citywide), vote for 1
-------------------	------------------------

19/35		
PUBLIC COUNTER	157	
MANUALLY COUNTED EMERGENCY	0	
ABSENTEE / MILITARY	11	
FEDERAL	0	
AFFIDAVIT	2	
Total Ballots	170	
Less - Inapplicable Federal/Special Presidential Ballots	0	
Total Applicable Ballots	170	
THOMAS P. DINAPOLI (DEMOCRATIC)	85	
PAUL RODRIGUEZ (REPUBLICAN)	61	
PAUL RODRIGUEZ (CONSERVATIVE)	4	
THOMAS P. DINAPOLI (WORKING FAMILIES)	8	
Total Votes	158	
Unrecorded	12	
20/35	12	
PUBLIC COUNTER	04	
MANUALLY COUNTED EMERGENCY	94	
	0	
ABSENTEE / MILITARY	9	
FEDERAL	<u>1</u> 0	
AFFIDAVIT		
Total Ballots		
Less - Inapplicable Federal/Special Presidential Ballots		
Total Applicable Ballots	103	
THOMAS P. DINAPOLI (DEMOCRATIC)	65	
PAUL RODRIGUEZ (REPUBLICAN)	26	
PAUL RODRIGUEZ (CONSERVATIVE)	2	
THOMAS P. DINAPOLI (WORKING FAMILIES)	6	
Total Votes	99	
Unrecorded	4	
21/35		
PUBLIC COUNTER	54	
MANUALLY COUNTED EMERGENCY	0	
ABSENTEE / MILITARY	33	
FEDERAL	0	
AFFIDAVIT	1	
Total Ballots	88	
Less - Inapplicable Federal/Special Presidential Ballots	0	
Total Applicable Ballots	88	
THOMAS P. DINAPOLI (DEMOCRATIC)	45	
PAUL RODRIGUEZ (REPUBLICAN)	32	
PAUL RODRIGUEZ (CONSERVATIVE)	3	
THOMAS P. DINAPOLI (WORKING FAMILIES)	3	
Total Votes	83	
Unrecorded	5	

### Statement and Return Report by ED/AD General Election - 11/08/2022 Queens County



State Comptroller (Citywide), vote to	ו וכ	The same of the sa
022/35		
PUBLIC COUNTER	320	
MANUALLY COUNTED EMERGENCY	0	
ABSENTEE / MILITARY	19	
FEDERAL	2	
AFFIDAVIT	3	
Total Ballots	344	
Less - Inapplicable Federal/Special Presidential Ballots	(2)	
Total Applicable Ballots	342	
THOMAS P. DINAPOLI (DEMOCRATIC)	167	
PAUL RODRIGUEZ (REPUBLICAN)	134	
PAUL RODRIGUEZ (CONSERVATIVE)	6	
THOMAS P. DINAPOLI (WORKING FAMILIES)	11	
Total Votes	318	
Unrecorded	24	
23/35		
PUBLIC COUNTER	213	
MANUALLY COUNTED EMERGENCY	0	
ABSENTEE / MILITARY	9	
FEDERAL	0	
AFFIDAVIT	8	
Total Ballots	230	
Less - Inapplicable Federal/Special Presidential Ballots	0	
Total Applicable Ballots	230	
THOMAS P. DINAPOLI (DEMOCRATIC)	112	
PAUL RODRIGUEZ (REPUBLICAN)	90	
PAUL RODRIGUEZ (CONSERVATIVE)	5	
THOMAS P. DINAPOLI (WORKING FAMILIES)	6	
Total Votes	213	
Unrecorded	17	
4/35		
PUBLIC COUNTER	231	
MANUALLY COUNTED EMERGENCY	0	
ABSENTEE / MILITARY	11	
FEDERAL	0	
AFFIDAVIT	3	
Total Ballots	245	
Less - Inapplicable Federal/Special Presidential Ballots	0	
Total Applicable Ballots	245	
THOMAS P. DINAPOLI (DEMOCRATIC)	140	
PAUL RODRIGUEZ (REPUBLICAN)	71	
PAUL RODRIGUEZ (CONSERVATIVE)	8	
THOMAS P. DINAPOLI (WORKING FAMILIES)	11	
Total Votes	230	
Unrecorded	15	
Jin Sourdou	10	

# Statement and Return Report by ED/AD General Election - 11/08/2022 Queens County



·	
389	
0	
41	
0	
3	
433	
0	
433	
297	
90	
5	
16	
408	
25	
<del></del>	
386	
0	
415	
283	
20	
175	
172	
	0 41 0 3 433 0 433 297 90 5 16 408 25

Unrecorded

# Statement and Return Report by ED/AD General Election - 11/08/2022 Queens County



# All Parties and Independent Bodies

State Comptroller (Citywide), vote for		GIPP OF WEST
028/35		
PUBLIC COUNTER	71	
MANUALLY COUNTED EMERGENCY	0	
ABSENTEE / MILITARY	8	
FEDERAL	1	
AFFIDAVIT	2	
Total Ballots	82	
Less - Inapplicable Federal/Special Presidential Ballots	(1)	
Total Applicable Ballots	81	
THOMAS P. DINAPOLI (DEMOCRATIC)	45	
PAUL RODRIGUEZ (REPUBLICAN)	25	
PAUL RODRIGUEZ (CONSERVATIVE)	1	
THOMAS P. DINAPOLI (WORKING FAMILIES)	7	
Total Votes	78	
Unrecorded	3	
029/35		
PUBLIC COUNTER	210	
MANUALLY COUNTED EMERGENCY	0	
ABSENTEE / MILITARY	5	
FEDERAL	0	
AFFIDAVIT	4	
Total Ballots	219	
Less - Inapplicable Federal/Special Presidential Ballots	0	
Total Applicable Ballots	219	
THOMAS P. DINAPOLI (DEMOCRATIC)	145	
PAUL RODRIGUEZ (REPUBLICAN)	51	
PAUL RODRIGUEZ (CONSERVATIVE)	1	
THOMAS P. DINAPOLI (WORKING FAMILIES)	12	
UNATTRIBUTABLE WRITE-IN (WRITE-IN)	1	
Total Votes	210	
Unrecorded	9	
030/35		
PUBLIC COUNTER	406	
MANUALLY COUNTED EMERGENCY	0	
ABSENTEE / MILITARY	31	
FEDERAL	5	
AFFIDAVIT	5	
Total Ballots	447	
Less - Inapplicable Federal/Special Presidential Ballots	(5)	
Total Applicable Ballots	442	
THOMAS P. DINAPOLI (DEMOCRATIC)	257	
PAUL RODRIGUEZ (REPUBLICAN)	133	
PAUL RODRIGUEZ (CONSERVATIVE)	10	
THOMAS P. DINAPOLI (WORKING FAMILIES)	17	
Total Votes	417	

25

# Statement and Return Report by ED/AD General Election - 11/08/2022 Queens County



# All Parties and Independent Bodies

31/35		
PUBLIC COUNTER	304	
MANUALLY COUNTED EMERGENCY	0	
ABSENTEE / MILITARY	16	
FEDERAL	4	
AFFIDAVIT	2	
Total Ballots	326	
Less - Inapplicable Federal/Special Presidential Ballots	(4)	
Total Applicable Ballots	322	
THOMAS P. DINAPOLI (DEMOCRATIC)	141	
PAUL RODRIGUEZ (REPUBLICAN)	146	
PAUL RODRIGUEZ (CONSERVATIVE)	6	
THOMAS P. DINAPOLI (WORKING FAMILIES)	15	
Total Votes	308	
Unrecorded	14	
2/35	207	
PUBLIC COUNTER	337	
MANUALLY COUNTED EMERGENCY	0	
ABSENTEE / MILITARY	18	
FEDERAL	0	
AFFIDAVIT	11	
Total Ballots	366	
Less - Inapplicable Federal/Special Presidential Ballots	0	
Total Applicable Ballots	366	
THOMAS P. DINAPOLI (DEMOCRATIC)	297	
PAUL RODRIGUEZ (REPUBLICAN)	46	
PAUL RODRIGUEZ (CONSERVATIVE)	3	
THOMAS P. DINAPOLI (WORKING FAMILIES)	7	
Total Votes	353	
Unrecorded	13	
3/35		
PUBLIC COUNTER	380	
MANUALLY COUNTED EMERGENCY	0	
ABSENTEE / MILITARY	31	
FEDERAL	0	
AFFIDAVIT	4	
Total Ballots	415	
Less - Inapplicable Federal/Special Presidential Ballots	0	
Total Applicable Ballots	415	
THOMAS P. DINAPOLI (DEMOCRATIC)	327	
PAUL RODRIGUEZ (REPUBLICAN)	46	
PAUL RODRIGUEZ (CONSERVATIVE)	4	
THOMAS P. DINAPOLI (WORKING FAMILIES)	10	
Total Votes	387	
Unrecorded	28	

### Statement and Return Report by ED/AD General Election - 11/08/2022 Queens County



State Comptioner (Citywide), voi	6 IOI I	The same of the sa
34/35		
PUBLIC COUNTER	324	
MANUALLY COUNTED EMERGENCY	0	
ABSENTEE / MILITARY	29	
FEDERAL	0	
AFFIDAVIT	6	
Total Ballots	359	
Less - Inapplicable Federal/Special Presidential Ballots	0	
Total Applicable Ballots	359	
THOMAS P. DINAPOLI (DEMOCRATIC)	271	
PAUL RODRIGUEZ (REPUBLICAN)	57	
PAUL RODRIGUEZ (CONSERVATIVE)	4	
THOMAS P. DINAPOLI (WORKING FAMILIES)	8	
Total Votes	340	
Unrecorded	19	
5/35		
PUBLIC COUNTER	370	
MANUALLY COUNTED EMERGENCY	0	
ABSENTEE / MILITARY	24	
FEDERAL	0	
AFFIDAVIT	4	
Total Ballots	398	
Less - Inapplicable Federal/Special Presidential Ballots	0	
Total Applicable Ballots	398	
THOMAS P. DINAPOLI (DEMOCRATIC)	289	
PAUL RODRIGUEZ (REPUBLICAN)	70	
PAUL RODRIGUEZ (CONSERVATIVE)	3	
THOMAS P. DINAPOLI (WORKING FAMILIES)	21	
UNCOUNTED WRITE-IN PER STATUTE (WRITE-IN)	1	
Total Votes	384	
Unrecorded	14	
6/35	14	
PUBLIC COUNTER	379	
MANUALLY COUNTED EMERGENCY	0	
ABSENTEE / MILITARY	19	
FEDERAL	0	
AFFIDAVIT	8	
Total Ballots  Less - Inapplicable Federal/Special Presidential Ballots	<b>406</b>	
	406	
Total Applicable Ballots		
THOMAS P. DINAPOLI (DEMOCRATIC)	303	
PAUL RODRIGUEZ (REPUBLICAN)	66	
PAUL RODRIGUEZ (CONSERVATIVE)	6	
THOMAS P. DINAPOLI (WORKING FAMILIES)	11_	
Total Votes	386	
Unrecorded	20	

# Statement and Return Report by ED/AD General Election - 11/08/2022 Queens County



State Comptroller (Citywide), vote for	or i	S. Commonwell
/35		
PUBLIC COUNTER	272	
MANUALLY COUNTED EMERGENCY	0	
ABSENTEE / MILITARY	11	
FEDERAL	0	
AFFIDAVIT	1	
Total Ballots	284	
Less - Inapplicable Federal/Special Presidential Ballots	0	
Total Applicable Ballots	284	
THOMAS P. DINAPOLI (DEMOCRATIC)	164	
PAUL RODRIGUEZ (REPUBLICAN)	86	
PAUL RODRIGUEZ (CONSERVATIVE)	8	
THOMAS P. DINAPOLI (WORKING FAMILIES)	14	
Total Votes	272	
Unrecorded	12	
/35		
PUBLIC COUNTER	521	
MANUALLY COUNTED EMERGENCY	021	
ABSENTEE / MILITARY	47	
FEDERAL	0	
AFFIDAVIT	14	
Total Ballots	582	
Less - Inapplicable Federal/Special Presidential Ballots	0	
Total Applicable Ballots	582	
THOMAS P. DINAPOLI (DEMOCRATIC)	317	
PAUL RODRIGUEZ (REPUBLICAN)	210	
PAUL RODRIGUEZ (CONSERVATIVE)	13	
THOMAS P. DINAPOLI (WORKING FAMILIES)	27	
UNATTRIBUTABLE WRITE-IN (WRITE-IN)	1	
Total Votes	568	
Unrecorded	14	
/35		
PUBLIC COUNTER	488	
MANUALLY COUNTED EMERGENCY	0	
ABSENTEE / MILITARY	27	
FEDERAL	2	
AFFIDAVIT	2	
Total Ballots	519	
Less - Inapplicable Federal/Special Presidential Ballots	(2)	
Total Applicable Ballots	517	
THOMAS P. DINAPOLI (DEMOCRATIC)	244	
PAUL RODRIGUEZ (REPUBLICAN)	214	
PAUL RODRIGUEZ (REPUBLICAN) PAUL RODRIGUEZ (CONSERVATIVE)	14	
THOMAS P. DINAPOLI (WORKING FAMILIES)	25	
Total Votes	497	

### Statement and Return Report by ED/AD General Election - 11/08/2022 Queens County



# All Parties and Independent Bodies

10/35		
PUBLIC COUNTER	419	
MANUALLY COUNTED EMERGENCY	0	
ABSENTEE / MILITARY	23	
FEDERAL	1	
AFFIDAVIT	9	
Total Ballots	452	
Less - Inapplicable Federal/Special Presidential Ballots	(1)	
Total Applicable Ballots	451	
THOMAS P. DINAPOLI (DEMOCRATIC)	213	
PAUL RODRIGUEZ (REPUBLICAN)	176	
PAUL RODRIGUEZ (CONSERVATIVE)	20	
THOMAS P. DINAPOLI (WORKING FAMILIES)	21	
Total Votes	430	
Unrecorded	21	
1/35		
PUBLIC COUNTER	375	
MANUALLY COUNTED EMERGENCY	0	
ABSENTEE / MILITARY	30	
FEDERAL	1	
AFFIDAVIT	9	
Total Ballots	415	
Less - Inapplicable Federal/Special Presidential Ballots	(1)	
Total Applicable Ballots	414	
THOMAS P. DINAPOLI (DEMOCRATIC)	177	
PAUL RODRIGUEZ (REPUBLICAN)	200	
PAUL RODRIGUEZ (CONSERVATIVE)	4	
THOMAS P. DINAPOLI (WORKING FAMILIES)	15	
Total Votes	396	
Unrecorded		
2/35		
PUBLIC COUNTER	609	
MANUALLY COUNTED EMERGENCY	0	
ABSENTEE / MILITARY	42	
FEDERAL	1	
AFFIDAVIT	16	
Total Ballots	668	
Less - Inapplicable Federal/Special Presidential Ballots	(1)	
Total Applicable Ballots	667	
THOMAS P. DINAPOLI (DEMOCRATIC)	299	
PAUL RODRIGUEZ (REPUBLICAN)	302	
PAUL RODRIGUEZ (CONSERVATIVE)	9	
THOMAS P. DINAPOLI (WORKING FAMILIES)	31	
PHYLIS ROBIN (WRITE-IN)	1	
Total Votes	642	
Unrecorded	25	

# Statement and Return Report by ED/AD General Election - 11/08/2022 Queens County



State Comptroller	(Citywide), vote for 1
-------------------	------------------------

43/35		
PUBLIC COUNTER	192	
MANUALLY COUNTED EMERGENCY	0	
ABSENTEE / MILITARY	13	
FEDERAL	2	
AFFIDAVIT	2	
Total Ballots	209	
Less - Inapplicable Federal/Special Presidential Ballots	(2)	
Total Applicable Ballots	207	
THOMAS P. DINAPOLI (DEMOCRATIC)	102	
PAUL RODRIGUEZ (REPUBLICAN)	90	
PAUL RODRIGUEZ (CONSERVATIVE)	5	
THOMAS P. DINAPOLI (WORKING FAMILIES)	3	
Total Votes	200	
Unrecorded	7	
14/35	1	
PUBLIC COUNTER	133	
MANUALLY COUNTED EMERGENCY	0	
ABSENTEE / MILITARY	12	
FEDERAL	0	
AFFIDAVIT	1	
	146	
Total Ballots Less - Inapplicable Federal/Special Presidential Ballots	0	
Total Applicable Ballots	146	
THOMAS P. DINAPOLI (DEMOCRATIC)	99	
PAUL RODRIGUEZ (REPUBLICAN)	28	
PAUL RODRIGUEZ (CONSERVATIVE)	6	
THOMAS P. DINAPOLI (WORKING FAMILIES)	4	
Total Votes	137_	
Unrecorded	9	
45/35		
PUBLIC COUNTER	452	
MANUALLY COUNTED EMERGENCY	0	
ABSENTEE / MILITARY	24	
FEDERAL	0	
AFFIDAVIT	8	
Total Ballots	484	
Less - Inapplicable Federal/Special Presidential Ballots	0	
Total Applicable Ballots	484	
THOMAS P. DINAPOLI (DEMOCRATIC)	191	
PAUL RODRIGUEZ (REPUBLICAN)	243	
PAUL RODRIGUEZ (CONSERVATIVE)	10	
THOMAS P. DINAPOLI (WORKING FAMILIES)	15	
Total Votes	459	
Unrecorded	25	

# Statement and Return Report by ED/AD General Election - 11/08/2022 **Queens County**



# All Parties and Independent Bodies

046/35		
PUBLIC COUNTER	330	
MANUALLY COUNTED EMERGENCY	0	
ABSENTEE / MILITARY	19	
FEDERAL	2	
AFFIDAVIT	5	
Total Ballots	356	
Less - Inapplicable Federal/Special Presidential Ballots	(2)	
Total Applicable Ballots	354	
THOMAS P. DINAPOLI (DEMOCRATIC)	196	
PAUL RODRIGUEZ (REPUBLICAN)	108	
PAUL RODRIGUEZ (CONSERVATIVE)	10	
THOMAS P. DINAPOLI (WORKING FAMILIES)	16	
UNATTRIBUTABLE WRITE-IN (WRITE-IN)	1	
Total Votes	331	
Unrecorded	23	
047/35		
PUBLIC COUNTER	0	
MANUALLY COUNTED EMERGENCY	0	
ABSENTEE / MILITARY	0	
FEDERAL	0	
AFFIDAVIT	0	
Total Ballots	0	
Less - Inapplicable Federal/Special Presidential Ballots	0	
Total Applicable Ballots	0	
THOMAS P. DINAPOLI (DEMOCRATIC)	0	
PAUL RODRIGUEZ (REPUBLICAN)	0	
PAUL RODRIGUEZ (CONSERVATIVE)	0	
THOMAS P. DINAPOLI (WORKING FAMILIES)	0	
Total Votes	0	
048/35 COMBINED into: 001/35		
049/35		
PUBLIC COUNTER	0	
MANUALLY COUNTED EMERGENCY	0	
ABSENTEE / MILITARY	0	
FEDERAL	0	
AFFIDAVIT	0	
Total Ballots	0	
Less - Inapplicable Federal/Special Presidential Ballots	0	
Total Applicable Ballots	0	
THOMAS P. DINAPOLI (DEMOCRATIC)	0	
PAUL RODRIGUEZ (REPUBLICAN)	0	
PAUL RODRIGUEZ (CONSERVATIVE)	0	
THOMAS P. DINAPOLI (WORKING FAMILIES)	0	
Total Votes	0	

# Statement and Return Report by ED/AD General Election - 11/08/2022 Queens County



# All Parties and Independent Bodies

050/35	
PUBLIC COUNTER	0
MANUALLY COUNTED EMERGENCY	0
ABSENTEE / MILITARY	0
FEDERAL	0
AFFIDAVIT	0
Total Ballots	<u> </u>
Less - Inapplicable Federal/Special Presidential Ballots	0
Total Applicable Ballots	0
THOMAS P. DINAPOLI (DEMOCRATIC)	0
PAUL RODRIGUEZ (REPUBLICAN)	0
PAUL RODRIGUEZ (CONSERVATIVE)	0
THOMAS P. DINAPOLI (WORKING FAMILIES)	0
Total Votes	0
200/35 COMBINED into: 001/35	
201/35 COMBINED into: 016/35	
203/35 COMBINED into: 049/35	
204/35 COMBINED into: 049/35	
205/35 COMBINED into: 049/35	
206/35 COMBINED into: 049/35	
207/35	
PUBLIC COUNTER	0
MANUALLY COUNTED EMERGENCY	0
ABSENTEE / MILITARY	0
FEDERAL	0
AFFIDAVIT	0
Total Ballots	0
Less - Inapplicable Federal/Special Presidential Ballots	0
Total Applicable Ballots	0_
THOMAS P. DINAPOLI (DEMOCRATIC)	0
PAUL RODRIGUEZ (REPUBLICAN)	0
PAUL RODRIGUEZ (CONSERVATIVE)	0
THOMAS P. DINAPOLI (WORKING FAMILIES)	0
Total Votes	0
208/35 COMBINED into: 049/35	
209/35 COMBINED into: 049/35	

# Statement and Return Report by ED/AD General Election - 11/08/2022 Queens County



# All Parties and Independent Bodies

0
0
0
0
0
0
0
0
0
0
0
0
<u> </u>
0_
0
0
0
0
0
0
0
0
0
0
0
0

# Statement and Return Report by ED/AD General Election - 11/08/2022 Queens County





226/35 COMBINED into: 044/35	
227/35 COMBINED into: 001/35	
228/35 COMBINED into: 001/35	
229/35 COMBINED into: 003/35	
230/35 COMBINED into: 049/35	
231/35 COMBINED into: 050/35	

# Statement and Return Report by ED/AD General Election - 11/08/2022 **Queens County**



# All Parties and Independent Bodies

01/36		- Lambe
PUBLIC COUNTER	445	
MANUALLY COUNTED EMERGENCY	0	
ABSENTEE / MILITARY	30	
FEDERAL	1	
AFFIDAVIT	4	
Total Ballots	480	
Less - Inapplicable Federal/Special Presidential Ballots	(1)	
Total Applicable Ballots	479	
THOMAS P. DINAPOLI (DEMOCRATIC)	275	
PAUL RODRIGUEZ (REPUBLICAN)	139	
PAUL RODRIGUEZ (CONSERVATIVE)	11	
THOMAS P. DINAPOLI (WORKING FAMILIES)	25	
WILLIAM K. SCHMIDT (WRITE-IN)		
Total Votes	451	
Unrecorded	28	
02/36		
PUBLIC COUNTER	285	
MANUALLY COUNTED EMERGENCY	0	
ABSENTEE / MILITARY	20	
FEDERAL	2	
AFFIDAVIT	6	
Total Ballots	313	
Less - Inapplicable Federal/Special Presidential Ballots	(2)	
Total Applicable Ballots	311	
THOMAS P. DINAPOLI (DEMOCRATIC)	173	
PAUL RODRIGUEZ (REPUBLICAN)	59	
PAUL RODRIGUEZ (CONSERVATIVE)	7	
THOMAS P. DINAPOLI (WORKING FAMILIES)	64	
Total Votes	303	
Unrecorded 3/36	8	
	770	
PUBLIC COUNTER	779	
MANUALLY COUNTED EMERGENCY	0	
ABSENTEE / MILITARY	42	
FEDERAL	4	
AFFIDAVIT	15	
Total Ballots	<b>840</b> (4)	
Less - Inapplicable Federal/Special Presidential Ballots		
Total Applicable Ballots	836	
THOMAS P. DINAPOLI (DEMOCRATIC)	432	
PAUL RODRIGUEZ (REPUBLICAN)	253	
PAUL RODRIGUEZ (CONSERVATIVE)	14	
THOMAS P. DINAPOLI (WORKING FAMILIES)	118	
Total Votes	817	
Unrecorded	19	

# Statement and Return Report by ED/AD General Election - 11/08/2022 Queens County



#### All Parties and Independent Bodies

14/36	
PUBLIC COUNTER	538
MANUALLY COUNTED EMERGENCY	0
ABSENTEE / MILITARY	20
FEDERAL	4
AFFIDAVIT	16
Total Ballots	578
Less - Inapplicable Federal/Special Presidential Ballots	(4)
Total Applicable Ballots	574
THOMAS P. DINAPOLI (DEMOCRATIC)	326
PAUL RODRIGUEZ (REPUBLICAN)	128
PAUL RODRIGUEZ (CONSERVATIVE)	19
THOMAS P. DINAPOLI (WORKING FAMILIES)	90
UNATTRIBUTABLE WRITE-IN (WRITE-IN)	1
WILLIAM K SCHMIDT (WRITE-IN)	1
Total Votes	565
Unrecorded	9
7/36	
PUBLIC COUNTER	814
MANUALLY COUNTED EMERGENCY	0
ABSENTEE / MILITARY	54
FEDERAL	2
AFFIDAVIT	16
Total Ballots	886
Less - Inapplicable Federal/Special Presidential Ballots	(2)
Total Applicable Ballots	884
THOMAS P. DINAPOLI (DEMOCRATIC)	479
PAUL RODRIGUEZ (REPUBLICAN)	226
PAUL RODRIGUEZ (CONSERVATIVE)	26
THOMAS P. DINAPOLI (WORKING FAMILIES)	132
DONAL DUCK (WRITE-IN)	1
Total Votes	864
Unrecorded	20

### Statement and Return Report by ED/AD General Election - 11/08/2022 Queens County



State Comptioner (Citywide), vote		Townson P.
6/36		
PUBLIC COUNTER	324	
MANUALLY COUNTED EMERGENCY	0	
ABSENTEE / MILITARY	19	
FEDERAL	0	
AFFIDAVIT	1	
Total Ballots	344	
Less - Inapplicable Federal/Special Presidential Ballots	0	
Total Applicable Ballots	344	
THOMAS P. DINAPOLI (DEMOCRATIC)	252	
PAUL RODRIGUEZ (REPUBLICAN)	38	
PAUL RODRIGUEZ (CONSERVATIVE)	3	
THOMAS P. DINAPOLI (WORKING FAMILIES)	19	
Total Votes	312	
Unrecorded	32	
7/36	<u> </u>	
PUBLIC COUNTER	407	
MANUALLY COUNTED EMERGENCY	0	
ABSENTEE / MILITARY	24	
FEDERAL	2	
AFFIDAVIT	6	
Total Ballots	439	
Less - Inapplicable Federal/Special Presidential Ballots	(2)	
Total Applicable Ballots	437	
THOMAS P. DINAPOLI (DEMOCRATIC)	312	
PAUL RODRIGUEZ (REPUBLICAN)	60	
PAUL RODRIGUEZ (CONSERVATIVE)	11	
THOMAS P. DINAPOLI (WORKING FAMILIES)	33	
Total Votes	416	
Unrecorded 8/36	21	
PUBLIC COUNTER	500	
MANUALLY COUNTED EMERGENCY	508	
ABSENTEE / MILITARY		
	38	
FEDERAL AFEIDAVIT	<u>3</u> 12	
AFFIDAVIT	561	
Total Ballots Less - Inapplicable Federal/Special Presidential Ballots	(3)	
Total Applicable Ballots		
THOMAS P. DINAPOLI (DEMOCRATIC)	311	
PAUL RODRIGUEZ (CONSERVATIVE)	148	
PAUL RODRIGUEZ (CONSERVATIVE)	15	
THOMAS P. DINAPOLI (WORKING FAMILIES)	68	
Total Votes Unrecorded	<b>542</b> 16	

# Statement and Return Report by ED/AD General Election - 11/08/2022 Queens County



# All Parties and Independent Bodies

09/36		
PUBLIC COUNTER	397	
MANUALLY COUNTED EMERGENCY	0	
ABSENTEE / MILITARY	24	
FEDERAL	3	
AFFIDAVIT	9	
Total Ballots	433	
Less - Inapplicable Federal/Special Presidential Ballots	(3)	
Total Applicable Ballots	430	
THOMAS P. DINAPOLI (DEMOCRATIC)	251	
PAUL RODRIGUEZ (REPUBLICAN)	79	
PAUL RODRIGUEZ (CONSERVATIVE)	4	
THOMAS P. DINAPOLI (WORKING FAMILIES)	89	
PAUL GRINDLE (WRITE-IN)	1	
Total Votes	424	
Unrecorded	6	
0/36		
PUBLIC COUNTER	104	
MANUALLY COUNTED EMERGENCY	0	
ABSENTEE / MILITARY	3	
FEDERAL	0	
AFFIDAVIT	6	
Total Ballots	113	
Less - Inapplicable Federal/Special Presidential Ballots	0	
Total Applicable Ballots	113	
THOMAS P. DINAPOLI (DEMOCRATIC)	69	
PAUL RODRIGUEZ (REPUBLICAN)	17	
PAUL RODRIGUEZ (CONSERVATIVE)	2	
THOMAS P. DINAPOLI (WORKING FAMILIES)	23	
Total Votes	111	
Unrecorded	2	
1/36		
PUBLIC COUNTER	276	
MANUALLY COUNTED EMERGENCY	0	
ABSENTEE / MILITARY	26	
FEDERAL	1	
AFFIDAVIT	6	
Total Ballots	309	
Less - Inapplicable Federal/Special Presidential Ballots	(1)	
Total Applicable Ballots	308	
THOMAS P. DINAPOLI (DEMOCRATIC)	179	
PAUL RODRIGUEZ (REPUBLICAN)	69	
PAUL RODRIGUEZ (CONSERVATIVE)	2	
THOMAS P. DINAPOLI (WORKING FAMILIES)	48	
Total Votes	298	
Unrecorded	10	

# Statement and Return Report by ED/AD General Election - 11/08/2022 Queens County



#### All Parties and Independent Bodies

36	
PUBLIC COUNTER	488
MANUALLY COUNTED EMERGENCY	0
ABSENTEE / MILITARY	27
FEDERAL	1
AFFIDAVIT	10
Total Ballots	526
Less - Inapplicable Federal/Special Presidential Ballots	(1)
Total Applicable Ballots	525
THOMAS P. DINAPOLI (DEMOCRATIC)	308
PAUL RODRIGUEZ (REPUBLICAN)	76
PAUL RODRIGUEZ (CONSERVATIVE)	6
THOMAS P. DINAPOLI (WORKING FAMILIES)	127
PREET BHARARA (WRITE-IN)	1
Total Votes	518
Unrecorded	7
36	
PUBLIC COUNTER	503
MANUALLY COUNTED EMERGENCY	0
ABSENTEE / MILITARY	47
FEDERAL	0
AFFIDAVIT	12
Total Ballots	562
Less - Inapplicable Federal/Special Presidential Ballots	0
Total Applicable Ballots	562
THOMAS P. DINAPOLI (DEMOCRATIC)	336
PAUL RODRIGUEZ (REPUBLICAN)	107
PAUL RODRIGUEZ (CONSERVATIVE)	14
THOMAS P. DINAPOLI (WORKING FAMILIES)	85
Total Votes	542
Unrecorded	20

# Statement and Return Report by ED/AD General Election - 11/08/2022 Queens County



#### All Parties and Independent Bodies

557
0
31
0
10
598
0
598
360
110
11
95
1
577
21
102
0
2
0
7
111
0
111
67
21
1
18
107
4

# Statement and Return Report by ED/AD General Election - 11/08/2022 Queens County



State Comptroller (Citywide), vote for	or 1	A OF MAN
016/36		
PUBLIC COUNTER	449	
MANUALLY COUNTED EMERGENCY	0	
ABSENTEE / MILITARY	16	
FEDERAL	1	
AFFIDAVIT	9	
Total Ballots	475	
Less - Inapplicable Federal/Special Presidential Ballots	(1)	
Total Applicable Ballots	474	
THOMAS P. DINAPOLI (DEMOCRATIC)	288	
PAUL RODRIGUEZ (REPUBLICAN)	87	
PAUL RODRIGUEZ (CONSERVATIVE)	9	
THOMAS P. DINAPOLI (WORKING FAMILIES)	83	
UNATTRIBUTABLE WRITE-IN (WRITE-IN)	2	
Total Votes	469	
Unrecorded	5	
17/36		
PUBLIC COUNTER	630	
MANUALLY COUNTED EMERGENCY	0	
ABSENTEE / MILITARY	33	
FEDERAL	5	
AFFIDAVIT	19	
Total Ballots	687	
Less - Inapplicable Federal/Special Presidential Ballots	(5)	
Total Applicable Ballots	682	
THOMAS P. DINAPOLI (DEMOCRATIC)	395	
PAUL RODRIGUEZ (REPUBLICAN)	124	
PAUL RODRIGUEZ (CONSERVATIVE)	4	
THOMAS P. DINAPOLI (WORKING FAMILIES)	141	
Total Votes	664	
Unrecorded	18	
8/36		
PUBLIC COUNTER	335	
MANUALLY COUNTED EMERGENCY	0	
ABSENTEE / MILITARY	21	
FEDERAL	0	
AFFIDAVIT	5	
Total Ballots	361	
Less - Inapplicable Federal/Special Presidential Ballots	0	
Total Applicable Ballots	361	
THOMAS P. DINAPOLI (DEMOCRATIC)	221	
PAUL RODRIGUEZ (REPUBLICAN)	64	
PAUL RODRIGUEZ (CONSERVATIVE)	6	
THOMAS P. DINAPOLI (WORKING FAMILIES)	68	
Total Votes	359	
Unrecorded	2	
5 5001 d 0 d	<u>~</u>	

# Statement and Return Report by ED/AD General Election - 11/08/2022 Queens County



#### All Parties and Independent Bodies

PUBLIC COUNTER  MANUALLY COUNTED EMERGENCY  ABSENTEE / MILITARY  FEDERAL  AFFIDAVIT  Total Ballots  Less - Inapplicable Federal/Special Presidential Ballots  Total Applicable Ballots  THOMAS P. DINAPOLI (DEMOCRATIC)  PAUL RODRIGUEZ (REPUBLICAN)  PAUL RODRIGUEZ (CONSERVATIVE)  THOMAS P. DINAPOLI (WORKING FAMILIES)	717 0 28 2 19 <b>766</b> (2 <b>764</b> 469 119 15
ABSENTEE / MILITARY  FEDERAL  AFFIDAVIT  Total Ballots  Less - Inapplicable Federal/Special Presidential Ballots  Total Applicable Ballots  THOMAS P. DINAPOLI (DEMOCRATIC)  PAUL RODRIGUEZ (REPUBLICAN)  PAUL RODRIGUEZ (CONSERVATIVE)	28 2 19 <b>766</b> (2 <b>764</b> 469 119
FEDERAL AFFIDAVIT  Total Ballots Less - Inapplicable Federal/Special Presidential Ballots  Total Applicable Ballots  THOMAS P. DINAPOLI (DEMOCRATIC)  PAUL RODRIGUEZ (REPUBLICAN)  PAUL RODRIGUEZ (CONSERVATIVE)	2 19 <b>766</b> (2 <b>764</b> 469 119
AFFIDAVIT  Total Ballots  Less - Inapplicable Federal/Special Presidential Ballots  Total Applicable Ballots  THOMAS P. DINAPOLI (DEMOCRATIC)  PAUL RODRIGUEZ (REPUBLICAN)  PAUL RODRIGUEZ (CONSERVATIVE)	19 766 (2 764 469 119
Total Ballots Less - Inapplicable Federal/Special Presidential Ballots  Total Applicable Ballots  THOMAS P. DINAPOLI (DEMOCRATIC)  PAUL RODRIGUEZ (REPUBLICAN)  PAUL RODRIGUEZ (CONSERVATIVE)	766 (2 764 469 119
Less - Inapplicable Federal/Special Presidential Ballots  Total Applicable Ballots  THOMAS P. DINAPOLI (DEMOCRATIC)  PAUL RODRIGUEZ (REPUBLICAN)  PAUL RODRIGUEZ (CONSERVATIVE)	(2 <b>764</b> 469 119 15
Total Applicable Ballots  THOMAS P. DINAPOLI (DEMOCRATIC)  PAUL RODRIGUEZ (REPUBLICAN)  PAUL RODRIGUEZ (CONSERVATIVE)	764 469 119 15
THOMAS P. DINAPOLI (DEMOCRATIC) PAUL RODRIGUEZ (REPUBLICAN) PAUL RODRIGUEZ (CONSERVATIVE)	469 119 15
PAUL RODRIGUEZ (REPUBLICAN) PAUL RODRIGUEZ (CONSERVATIVE)	119 15
PAUL RODRIGUEZ (CONSERVATIVE)	15
THOMAS P. DINAPOLI (WORKING FAMILIES)	1/12
	143
UNATTRIBUTABLE WRITE-IN (WRITE-IN)	2
Total Votes	748
Unrecorded	16
PUBLIC COUNTER	659
MANUALLY COUNTED EMERGENCY	0
ABSENTEE / MILITARY	41
FEDERAL	8
AFFIDAVIT	13
Total Ballots	721
Less - Inapplicable Federal/Special Presidential Ballots	(8
Total Applicable Ballots	713
THOMAS P. DINAPOLI (DEMOCRATIC)	428
PAUL RODRIGUEZ (REPUBLICAN)	125
PAUL RODRIGUEZ (CONSERVATIVE)	10
THOMAS P. DINAPOLI (WORKING FAMILIES)	133
Total Votes	696
Unrecorded	17

# Statement and Return Report by ED/AD General Election - 11/08/2022 **Queens County**



# All Parties and Independent Bodies

121/36	•	
PUBLIC COUNTER	588	
MANUALLY COUNTED EMERGENCY	0	
ABSENTEE / MILITARY	43	
FEDERAL	3	
AFFIDAVIT	17	
Total Ballots	651	
Less - Inapplicable Federal/Special Presidential Ballots	(3)	
Total Applicable Ballots	648	
THOMAS P. DINAPOLI (DEMOCRATIC)	363	
PAUL RODRIGUEZ (REPUBLICAN)	122	
PAUL RODRIGUEZ (CONSERVATIVE)	6	
THOMAS P. DINAPOLI (WORKING FAMILIES)	142	
UNATTRIBUTABLE WRITE-IN (WRITE-IN)	1	
Total Votes	634	
Unrecorded	14	
2/36		
PUBLIC COUNTER	641	
MANUALLY COUNTED EMERGENCY	0	
ABSENTEE / MILITARY	43	
FEDERAL	8	
AFFIDAVIT	10_	
Total Ballots	702	
Less - Inapplicable Federal/Special Presidential Ballots	(8)	
Total Applicable Ballots	694	
THOMAS P. DINAPOLI (DEMOCRATIC)	378	
PAUL RODRIGUEZ (REPUBLICAN)	111	
PAUL RODRIGUEZ (CONSERVATIVE)	13	
THOMAS P. DINAPOLI (WORKING FAMILIES)	178	
Total Votes	680	
Unrecorded	14	
3/36		
PUBLIC COUNTER	617	
MANUALLY COUNTED EMERGENCY	0	
ABSENTEE / MILITARY	54	
FEDERAL	9	
AFFIDAVIT	14	
Total Ballots	694	
Less - Inapplicable Federal/Special Presidential Ballots	(9)	
Total Applicable Ballots	685	
THOMAS P. DINAPOLI (DEMOCRATIC)	383	
PAUL RODRIGUEZ (REPUBLICAN)	155	
PAUL RODRIGUEZ (CONSERVATIVE)	133	
THOMAS P. DINAPOLI (WORKING FAMILIES)  Total Votes  Unrecorded	118 669 16	

# Statement and Return Report by ED/AD General Election - 11/08/2022 Queens County



State Comptroller (Citywide), vote to		The same of the sa
1/36		
PUBLIC COUNTER	419	
MANUALLY COUNTED EMERGENCY	0	
ABSENTEE / MILITARY	38	
FEDERAL	3	
AFFIDAVIT	2	
Total Ballots	462	
Less - Inapplicable Federal/Special Presidential Ballots	(3)	
Total Applicable Ballots	459	
THOMAS P. DINAPOLI (DEMOCRATIC)	270	
PAUL RODRIGUEZ (REPUBLICAN)	75	
PAUL RODRIGUEZ (CONSERVATIVE)	9	
THOMAS P. DINAPOLI (WORKING FAMILIES)	92	
Total Votes	446	
Unrecorded	13	
5/36	10	
PUBLIC COUNTER	753	
MANUALLY COUNTED EMERGENCY	0	
ABSENTEE / MILITARY	<del></del>	
FEDERAL	5	
AFFIDAVIT	9	
Total Ballots	818	
Less - Inapplicable Federal/Special Presidential Ballots	(5)	
Total Applicable Ballots	813	
THOMAS P. DINAPOLI (DEMOCRATIC)	475	
PAUL RODRIGUEZ (REPUBLICAN)	133	
PAUL RODRIGUEZ (CONSERVATIVE)	15	
THOMAS P. DINAPOLI (WORKING FAMILIES)	167	
Total Votes	790	
Unrecorded	23	
6/36	23	
	242	
PUBLIC COUNTER  MANUALLY COUNTED EMERGENCY	343	
ABSENTEE / MILITARY	27	
FEDERAL	4	
AFFIDAVIT	16	
	390	
Total Ballots Less - Inapplicable Federal/Special Presidential Ballots	(4)	
Total Applicable Ballots	386	
THOMAS P. DINAPOLI (DEMOCRATIC)	229	
PAUL RODRIGUEZ (REPUBLICAN)	59	
PAUL RODRIGUEZ (CONSERVATIVE)	6	
THOMAS P. DINAPOLI (WORKING FAMILIES)	87	
NEIL BUSUTTIL (WRITE-IN)	1	
Total Votes Unrecorded	382	

# Statement and Return Report by ED/AD General Election - 11/08/2022 Queens County



#### All Parties and Independent Bodies

36	
PUBLIC COUNTER	194
MANUALLY COUNTED EMERGENCY	0
ABSENTEE / MILITARY	11
FEDERAL	1
AFFIDAVIT	4
Total Ballots	210
Less - Inapplicable Federal/Special Presidential Ballots	(1)
Total Applicable Ballots	209
THOMAS P. DINAPOLI (DEMOCRATIC)	123
PAUL RODRIGUEZ (REPUBLICAN)	43
PAUL RODRIGUEZ (CONSERVATIVE)	4
THOMAS P. DINAPOLI (WORKING FAMILIES)	34
Total Votes	204
Unrecorded	5
36	
PUBLIC COUNTER	553
MANUALLY COUNTED EMERGENCY	0
ABSENTEE / MILITARY	37
FEDERAL	0
AFFIDAVIT	16
Total Ballots	606
Less - Inapplicable Federal/Special Presidential Ballots	0
Total Applicable Ballots	606
THOMAS P. DINAPOLI (DEMOCRATIC)	362
PAUL RODRIGUEZ (REPUBLICAN)	137
PAUL RODRIGUEZ (CONSERVATIVE)	13
THOMAS P. DINAPOLI (WORKING FAMILIES)	82
UNATTRIBUTABLE WRITE-IN (WRITE-IN)	1
Total Votes	595
Unrecorded	11

# Statement and Return Report by ED/AD General Election - 11/08/2022 Queens County



#### All Parties and Independent Bodies

/36	
PUBLIC COUNTER	684
MANUALLY COUNTED EMERGENCY	0
ABSENTEE / MILITARY	25
FEDERAL	4
AFFIDAVIT	23
Total Ballots	736
Less - Inapplicable Federal/Special Presidential Ballots	(4)
Total Applicable Ballots	732
THOMAS P. DINAPOLI (DEMOCRATIC)	431
PAUL RODRIGUEZ (REPUBLICAN)	150
PAUL RODRIGUEZ (CONSERVATIVE)	17
THOMAS P. DINAPOLI (WORKING FAMILIES)	112
ANDREW CUOMO (WRITE-IN)	1
Total Votes	711
Unrecorded	21
36	
PUBLIC COUNTER	347
MANUALLY COUNTED EMERGENCY	0
ABSENTEE / MILITARY	10
FEDERAL	1
AFFIDAVIT	3
Total Ballots	361
Less - Inapplicable Federal/Special Presidential Ballots	(1)
Total Applicable Ballots	360
THOMAS P. DINAPOLI (DEMOCRATIC)	243
PAUL RODRIGUEZ (REPUBLICAN)	56
PAUL RODRIGUEZ (CONSERVATIVE)	10
THOMAS P. DINAPOLI (WORKING FAMILIES)	45
ANDREW SALISKI (WRITE-IN)	2
Total Votes	356
Unrecorded	4

# Statement and Return Report by ED/AD General Election - 11/08/2022 Queens County



State Comptroller (Citywide), vote it		
31/36		
PUBLIC COUNTER	564	
MANUALLY COUNTED EMERGENCY	0	
ABSENTEE / MILITARY	10	
FEDERAL	5	
AFFIDAVIT	13	
Total Ballots	592	
Less - Inapplicable Federal/Special Presidential Ballots	(5)	
Total Applicable Ballots	587	
THOMAS P. DINAPOLI (DEMOCRATIC)	360	
PAUL RODRIGUEZ (REPUBLICAN)	94	
PAUL RODRIGUEZ (CONSERVATIVE)	7	
THOMAS P. DINAPOLI (WORKING FAMILIES)	112	
Total Votes	573	
Unrecorded	14	
32/36		
PUBLIC COUNTER	208	
MANUALLY COUNTED EMERGENCY	0	
ABSENTEE / MILITARY	12	
FEDERAL	0	
AFFIDAVIT	6	
Total Ballots	226	
Less - Inapplicable Federal/Special Presidential Ballots	0	
Total Applicable Ballots	226	
THOMAS P. DINAPOLI (DEMOCRATIC)	154	
PAUL RODRIGUEZ (REPUBLICAN)	33	
PAUL RODRIGUEZ (CONSERVATIVE)	3	
THOMAS P. DINAPOLI (WORKING FAMILIES)	31	
Total Votes	221	
Unrecorded	5	
33/36		
PUBLIC COUNTER	59	
MANUALLY COUNTED EMERGENCY	0	
ABSENTEE / MILITARY	5	
FEDERAL	0	
AFFIDAVIT	4	
Total Ballots	68	
Less - Inapplicable Federal/Special Presidential Ballots	0	
Total Applicable Ballots	68	
THOMAS P. DINAPOLI (DEMOCRATIC)	38	
PAUL RODRIGUEZ (REPUBLICAN)	15	
PAUL RODRIGUEZ (CONSERVATIVE)	4	
THOMAS P. DINAPOLI (WORKING FAMILIES)	9	
Total Votes	66	
Unrecorded	2	

# Statement and Return Report by ED/AD General Election - 11/08/2022 Queens County



State Comptroller (Citywide), vote to	<u> </u>	The same of the sa
4/36		
PUBLIC COUNTER	211	
MANUALLY COUNTED EMERGENCY	0	
ABSENTEE / MILITARY	24	
FEDERAL	0	
AFFIDAVIT	21	
Total Ballots	256	
Less - Inapplicable Federal/Special Presidential Ballots	0	
Total Applicable Ballots	256	
THOMAS P. DINAPOLI (DEMOCRATIC)	194	
PAUL RODRIGUEZ (REPUBLICAN)	32	
PAUL RODRIGUEZ (CONSERVATIVE)	1	
THOMAS P. DINAPOLI (WORKING FAMILIES)	22	
Total Votes	249	
Unrecorded	7	
5/36		
PUBLIC COUNTER	516	
MANUALLY COUNTED EMERGENCY	0	
ABSENTEE / MILITARY	37	
FEDERAL	4	
AFFIDAVIT	12	
Total Ballots	569	
Less - Inapplicable Federal/Special Presidential Ballots	(4)	
Total Applicable Ballots	565	
THOMAS P. DINAPOLI (DEMOCRATIC)	397	
PAUL RODRIGUEZ (REPUBLICAN)	57	
PAUL RODRIGUEZ (CONSERVATIVE)	8	
THOMAS P. DINAPOLI (WORKING FAMILIES)	90	
UNATTRIBUTABLE WRITE-IN (WRITE-IN)	1	
Total Votes	553	
Unrecorded	12	
6/36	12	
PUBLIC COUNTER	655	
MANUALLY COUNTED EMERGENCY	0	
ABSENTEE / MILITARY	57	
FEDERAL	1	
AFFIDAVIT	16	
Total Ballots	729	
Less - Inapplicable Federal/Special Presidential Ballots	(1)	
Total Applicable Ballots	728	
THOMAS P. DINAPOLI (DEMOCRATIC)	510	
PAUL RODRIGUEZ (REPUBLICAN)	99	
PAUL RODRIGUEZ (CONSERVATIVE)	9	
THOMAS P. DINAPOLI (WORKING FAMILIES)	99	
Total Votes	717	
Unrecorded	11	

# Statement and Return Report by ED/AD General Election - 11/08/2022 Queens County



# All Parties and Independent Bodies

State Comptroller	(Citywide)	), vote	for 1
-------------------	------------	---------	-------

State Comptioner (Citywide), vote it		The same of the sa
7/36		
PUBLIC COUNTER	332	
MANUALLY COUNTED EMERGENCY	0	
ABSENTEE / MILITARY	33	
FEDERAL	0	
AFFIDAVIT	17	
Total Ballots	382	
Less - Inapplicable Federal/Special Presidential Ballots	0	
Total Applicable Ballots	382	
THOMAS P. DINAPOLI (DEMOCRATIC)	274	
PAUL RODRIGUEZ (REPUBLICAN)	51	
PAUL RODRIGUEZ (CONSERVATIVE)	4	
THOMAS P. DINAPOLI (WORKING FAMILIES)	49	
Total Votes	378	
Unrecorded	4	
8/36		
PUBLIC COUNTER	359	
MANUALLY COUNTED EMERGENCY	0	
ABSENTEE / MILITARY	25	
FEDERAL	0	
AFFIDAVIT	5	
Total Ballots	389	
Less - Inapplicable Federal/Special Presidential Ballots	0	
Total Applicable Ballots	389	
THOMAS P. DINAPOLI (DEMOCRATIC)	276	
PAUL RODRIGUEZ (REPUBLICAN)	59	
PAUL RODRIGUEZ (CONSERVATIVE)	4	
THOMAS P. DINAPOLI (WORKING FAMILIES)	12	
Total Votes	351	
Unrecorded	38	
9/36		
PUBLIC COUNTER	353	
MANUALLY COUNTED EMERGENCY	0	
ABSENTEE / MILITARY	23	
FEDERAL	0	
AFFIDAVIT	5	
Total Ballots	381	
Less - Inapplicable Federal/Special Presidential Ballots	0	
Total Applicable Ballots	381	
THOMAS P. DINAPOLI (DEMOCRATIC)	281	
PAUL RODRIGUEZ (REPUBLICAN)	50	
PAUL RODRIGUEZ (CONSERVATIVE)	3	
THOMAS P. DINAPOLI (WORKING FAMILIES)	13	
UNATTRIBUTABLE WRITE-IN (WRITE-IN)	1	
Total Votes	348	
Unrecorded	33	

# Statement and Return Report by ED/AD General Election - 11/08/2022 Queens County



# All Parties and Independent Bodies

40/36		
PUBLIC COUNTER	385	
MANUALLY COUNTED EMERGENCY	0	
ABSENTEE / MILITARY	23	
FEDERAL	0	
AFFIDAVIT	6	
Total Ballots	414	
Less - Inapplicable Federal/Special Presidential Ballots	0	
Total Applicable Ballots	414	
THOMAS P. DINAPOLI (DEMOCRATIC)	323	
PAUL RODRIGUEZ (REPUBLICAN)	51	
PAUL RODRIGUEZ (CONSERVATIVE)	4	
THOMAS P. DINAPOLI (WORKING FAMILIES)	8	
Total Votes	386	
Unrecorded	28	
41/36	20	
PUBLIC COUNTER	517	
MANUALLY COUNTED EMERGENCY	0	
ABSENTEE / MILITARY	49	
FEDERAL	0	
AFFIDAVIT	19	
Total Ballots	585	
Less - Inapplicable Federal/Special Presidential Ballots	0	
Total Applicable Ballots	585	
THOMAS P. DINAPOLI (DEMOCRATIC)	400	
PAUL RODRIGUEZ (REPUBLICAN)	82	
PAUL RODRIGUEZ (CONSERVATIVE)	10	
THOMAS P. DINAPOLI (WORKING FAMILIES)	88	
Total Votes	580	
Unrecorded	5	
42/36	<u> </u>	
	205	
PUBLIC COUNTER  MANUALLY COUNTED EMERGENCY	385 0	
ABSENTEE / MILITARY	38	
FEDERAL	0	
AFFIDAVIT	10	
Total Ballots	433	
Less - Inapplicable Federal/Special Presidential Ballots	0	
Total Applicable Ballots	433	
THOMAS P. DINAPOLI (DEMOCRATIC)	304	
PAUL RODRIGUEZ (REPUBLICAN)	52	
PAUL RODRIGUEZ (CONSERVATIVE)	12	
THOMAS P. DINAPOLI (WORKING FAMILIES)	55	
Total Votes Unrecorded	<b>423</b>	

# Statement and Return Report by ED/AD General Election - 11/08/2022 Queens County



State Comptroller (Citywide), vote to	or 1	TO TO THE PARTY OF
043/36		
PUBLIC COUNTER	439	
MANUALLY COUNTED EMERGENCY	0	
ABSENTEE / MILITARY	25	
FEDERAL	0	
AFFIDAVIT	7	
Total Ballots	471	
Less - Inapplicable Federal/Special Presidential Ballots	0	
Total Applicable Ballots	471_	
THOMAS P. DINAPOLI (DEMOCRATIC)	314	
PAUL RODRIGUEZ (REPUBLICAN)	77	
PAUL RODRIGUEZ (CONSERVATIVE)	7	
THOMAS P. DINAPOLI (WORKING FAMILIES)	67	
Total Votes	465	
Unrecorded	6	
4/36		
PUBLIC COUNTER	610	
MANUALLY COUNTED EMERGENCY	0	
ABSENTEE / MILITARY	42	
FEDERAL	3	
AFFIDAVIT	11	
Total Ballots	666	
Less - Inapplicable Federal/Special Presidential Ballots	(3)	
Total Applicable Ballots	663	
THOMAS P. DINAPOLI (DEMOCRATIC)	398	
PAUL RODRIGUEZ (REPUBLICAN)	134	
PAUL RODRIGUEZ (CONSERVATIVE)	14	
THOMAS P. DINAPOLI (WORKING FAMILIES)	103	
Total Votes	649	
Unrecorded	14	
5/36		
PUBLIC COUNTER	301	
MANUALLY COUNTED EMERGENCY	0	
ABSENTEE / MILITARY	19	
FEDERAL	1	
AFFIDAVIT	3	
Total Ballots	324	
Less - Inapplicable Federal/Special Presidential Ballots	(1)	
Total Applicable Ballots	323	
THOMAS P. DINAPOLI (DEMOCRATIC)	178	
PAUL RODRIGUEZ (REPUBLICAN)	78	
PAUL RODRIGUEZ (CONSERVATIVE)	4	
THOMAS P. DINAPOLI (WORKING FAMILIES)	53	
Total Votes	313	
Unrecorded	10	
	• •	

# Statement and Return Report by ED/AD General Election - 11/08/2022 Queens County



#### All Parties and Independent Bodies

6	
PUBLIC COUNTER	390
MANUALLY COUNTED EMERGENCY	0
ABSENTEE / MILITARY	47
FEDERAL	1
AFFIDAVIT	2
Total Ballots	440
Less - Inapplicable Federal/Special Presidential Ballots	(1)
Total Applicable Ballots	439
THOMAS P. DINAPOLI (DEMOCRATIC)	323
PAUL RODRIGUEZ (REPUBLICAN)	52
PAUL RODRIGUEZ (CONSERVATIVE)	2
THOMAS P. DINAPOLI (WORKING FAMILIES)	27
Total Votes	404
Unrecorded	35
6	
PUBLIC COUNTER	355
MANUALLY COUNTED EMERGENCY	0
ABSENTEE / MILITARY	15
FEDERAL	0
AFFIDAVIT	1
Total Ballots	371
Less - Inapplicable Federal/Special Presidential Ballots	0
Total Applicable Ballots	371
THOMAS P. DINAPOLI (DEMOCRATIC)	279
PAUL RODRIGUEZ (REPUBLICAN)	43
PAUL RODRIGUEZ (CONSERVATIVE)	5
THOMAS P. DINAPOLI (WORKING FAMILIES)	13
UNATTRIBUTABLE WRITE-IN (WRITE-IN)	2
Total Votes	342
Unrecorded	29

# Statement and Return Report by ED/AD General Election - 11/08/2022 Queens County



# All Parties and Independent Bodies

State Comptroller	(Citywide), vote for 1
-------------------	------------------------

048/36		
PUBLIC COUNTER	99	
MANUALLY COUNTED EMERGENCY	0	
ABSENTEE / MILITARY	1	
FEDERAL	0	
AFFIDAVIT	3	
Total Ballots	103	
Less - Inapplicable Federal/Special Presidential Ballots	0	
Total Applicable Ballots	103	
THOMAS P. DINAPOLI (DEMOCRATIC)	59	
PAUL RODRIGUEZ (REPUBLICAN)	28	
PAUL RODRIGUEZ (CONSERVATIVE)	2	
THOMAS P. DINAPOLI (WORKING FAMILIES)	9	
HOWIE HAWKINS (WRITE-IN)	1	
Total Votes	99	
Unrecorded	4	
49/36		
PUBLIC COUNTER	23	
MANUALLY COUNTED EMERGENCY	0	
ABSENTEE / MILITARY	0	
FEDERAL	0	
AFFIDAVIT	1	
Total Ballots	24	
Less - Inapplicable Federal/Special Presidential Ballots	0	
Total Applicable Ballots	24	
THOMAS P. DINAPOLI (DEMOCRATIC)	21	
PAUL RODRIGUEZ (REPUBLICAN)	0	
PAUL RODRIGUEZ (CONSERVATIVE)	2	
THOMAS P. DINAPOLI (WORKING FAMILIES)	1	
Total Votes	24	
50/36		
PUBLIC COUNTER	60	
MANUALLY COUNTED EMERGENCY	0	
ABSENTEE / MILITARY	3	
FEDERAL	1	
AFFIDAVIT	3	
Total Ballots	67	
Less - Inapplicable Federal/Special Presidential Ballots	(1)	
Total Applicable Ballots	66	
THOMAS P. DINAPOLI (DEMOCRATIC)	38	
PAUL RODRIGUEZ (REPUBLICAN)	18	
PAUL RODRIGUEZ (CONSERVATIVE)	2	
THOMAS P. DINAPOLI (WORKING FAMILIES)	7	
Total Votes	65	
Unrecorded	1	

### Statement and Return Report by ED/AD General Election - 11/08/2022 Queens County



# All Parties and Independent Bodies

28
0
15
0
10
53
0
53_
45
67
6
31
49
4
 29
0
12
<u></u> 1
2
<u>-</u> 44
(1)
43
<del></del>
87 25
35
<u>3</u> 17
42
1
84
0
15
0
7
06
0
06
29
34
5
34
2
<u>2</u> 04

# Statement and Return Report by ED/AD General Election - 11/08/2022 Queens County



State Comptroller	(Citywide), vote for 1
-------------------	------------------------

4/36		
PUBLIC COUNTER	497	
MANUALLY COUNTED EMERGENCY	0	
ABSENTEE / MILITARY	32	
FEDERAL	3	
AFFIDAVIT	11	
Total Ballots	543	
Less - Inapplicable Federal/Special Presidential Ballots	(3)	
Total Applicable Ballots	540	
THOMAS P. DINAPOLI (DEMOCRATIC)	324	
PAUL RODRIGUEZ (REPUBLICAN)	100	
PAUL RODRIGUEZ (CONSERVATIVE)	9	
THOMAS P. DINAPOLI (WORKING FAMILIES)	91	
Total Votes	524	
Unrecorded	16	
5/36		
PUBLIC COUNTER	575	
MANUALLY COUNTED EMERGENCY	0	
ABSENTEE / MILITARY	31	
FEDERAL	2	
AFFIDAVIT	8	
Total Ballots	616	
Less - Inapplicable Federal/Special Presidential Ballots	(2)	
Total Applicable Ballots	614	
THOMAS P. DINAPOLI (DEMOCRATIC)	371	
PAUL RODRIGUEZ (REPUBLICAN)	116	
PAUL RODRIGUEZ (CONSERVATIVE)	13	
THOMAS P. DINAPOLI (WORKING FAMILIES)	95	
Total Votes	595	
Unrecorded	19	
6/36	10	
PUBLIC COUNTER	896	
MANUALLY COUNTED EMERGENCY	0	
ABSENTEE / MILITARY	71	
FEDERAL	3	
AFFIDAVIT	13	
Total Ballots	983	
Less - Inapplicable Federal/Special Presidential Ballots	(3)	
Total Applicable Ballots	980	
THOMAS P. DINAPOLI (DEMOCRATIC)	582	
PAUL RODRIGUEZ (REPUBLICAN)	209	
PAUL RODRIGUEZ (CONSERVATIVE)	31	
THOMAS P. DINAPOLI (WORKING FAMILIES)	134	
UNATTRIBUTABLE WRITE-IN (WRITE-IN)	2	
Total Votes	958	
Unrecorded	22	

### Statement and Return Report by ED/AD General Election - 11/08/2022 **Queens County**



# All Parties and Independent Bodies

State Comptioner (Citywide), vote it		Common of the Co
57/36		
PUBLIC COUNTER	570	
MANUALLY COUNTED EMERGENCY	0	
ABSENTEE / MILITARY	30	
FEDERAL	4	
AFFIDAVIT	14	
Total Ballots	618	
Less - Inapplicable Federal/Special Presidential Ballots	(4)	
Total Applicable Ballots	614	
THOMAS P. DINAPOLI (DEMOCRATIC)	349	
PAUL RODRIGUEZ (REPUBLICAN)	126	
PAUL RODRIGUEZ (CONSERVATIVE)	7	
THOMAS P. DINAPOLI (WORKING FAMILIES)	123	
Total Votes	605	
Unrecorded	9	
58/36		
PUBLIC COUNTER	344	
MANUALLY COUNTED EMERGENCY	0	
ABSENTEE / MILITARY	28	
FEDERAL	4	
AFFIDAVIT	4	
Total Ballots	380	
Less - Inapplicable Federal/Special Presidential Ballots	(4)	
Total Applicable Ballots	376	
THOMAS P. DINAPOLI (DEMOCRATIC)	237	
PAUL RODRIGUEZ (REPUBLICAN)	57	
PAUL RODRIGUEZ (CONSERVATIVE)	6	
THOMAS P. DINAPOLI (WORKING FAMILIES)	71	
UNATTRIBUTABLE WRITE-IN (WRITE-IN)	1	
Total Votes	372	
Unrecorded	4	
59/36		
PUBLIC COUNTER	464	
MANUALLY COUNTED EMERGENCY	0	
ABSENTEE / MILITARY	29	
FEDERAL	1	
AFFIDAVIT	10	
Total Ballots	504	
Less - Inapplicable Federal/Special Presidential Ballots	(1)	
Total Applicable Ballots	503	
THOMAS P. DINAPOLI (DEMOCRATIC)	313	
PAUL RODRIGUEZ (REPUBLICAN)	88	
PAUL RODRIGUEZ (CONSERVATIVE)	9	
THOMAS P. DINAPOLI (WORKING FAMILIES)	85	
Total Votes	495	
Unrecorded	8	

### Statement and Return Report by ED/AD General Election - 11/08/2022 **Queens County**



# All Parties and Independent Bodies

State Comptroller (Citywide), vote to	01 1	Section and the second
0/36		
PUBLIC COUNTER	406	
MANUALLY COUNTED EMERGENCY	0	
ABSENTEE / MILITARY	24	
FEDERAL	1	
AFFIDAVIT	12	
Total Ballots	443	
Less - Inapplicable Federal/Special Presidential Ballots	(1)	
Total Applicable Ballots	442	
THOMAS P. DINAPOLI (DEMOCRATIC)	264	
PAUL RODRIGUEZ (REPUBLICAN)	93	
PAUL RODRIGUEZ (CONSERVATIVE)	6	
THOMAS P. DINAPOLI (WORKING FAMILIES)	64	
KATHY ROWE (WRITE-IN)	1	
Total Votes	428	
Unrecorded	14	
1/36		
PUBLIC COUNTER	463	
MANUALLY COUNTED EMERGENCY	0	
ABSENTEE / MILITARY	21	
FEDERAL	3	
AFFIDAVIT	12	
Total Ballots	499	
Less - Inapplicable Federal/Special Presidential Ballots	(3)	
Total Applicable Ballots	496	
THOMAS P. DINAPOLI (DEMOCRATIC)	274	
PAUL RODRIGUEZ (REPUBLICAN)	115	
PAUL RODRIGUEZ (CONSERVATIVE)	8	
THOMAS P. DINAPOLI (WORKING FAMILIES)	91	
Total Votes	488	
Unrecorded	8	
2/36		
PUBLIC COUNTER	595	
MANUALLY COUNTED EMERGENCY	0	
ABSENTEE / MILITARY	33	
FEDERAL	5	
AFFIDAVIT	14	
Total Ballots	647	
Less - Inapplicable Federal/Special Presidential Ballots	(5)	
Total Applicable Ballots	642	
THOMAS P. DINAPOLI (DEMOCRATIC)	378	
PAUL RODRIGUEZ (REPUBLICAN)	107	
PAUL RODRIGUEZ (CONSERVATIVE)	10	
THOMAS P. DINAPOLI (WORKING FAMILIES)	135	
Total Votes	630	
Unrecorded	12	

### Statement and Return Report by ED/AD General Election - 11/08/2022 **Queens County**



# All Parties and Independent Bodies

State Comptroller (Citywide), vote to	νι ι	TO TO THE OWNER OF THE OWNER OWNER OF THE OWNER OWN
63/36		
PUBLIC COUNTER	706	
MANUALLY COUNTED EMERGENCY	0	
ABSENTEE / MILITARY	35	
FEDERAL	10	
AFFIDAVIT	13	
Total Ballots	764	
Less - Inapplicable Federal/Special Presidential Ballots	(10)	
Total Applicable Ballots	754	
THOMAS P. DINAPOLI (DEMOCRATIC)	440	
PAUL RODRIGUEZ (REPUBLICAN)	129	
PAUL RODRIGUEZ (CONSERVATIVE)	14	
THOMAS P. DINAPOLI (WORKING FAMILIES)	156	
Total Votes	739	
Unrecorded	15	
64/36		
PUBLIC COUNTER	381	
MANUALLY COUNTED EMERGENCY	0	
ABSENTEE / MILITARY	25	
FEDERAL	2	
AFFIDAVIT	11	
Total Ballots	419	
Less - Inapplicable Federal/Special Presidential Ballots	(2)	
Total Applicable Ballots	417	
THOMAS P. DINAPOLI (DEMOCRATIC)	237	
PAUL RODRIGUEZ (REPUBLICAN)	100	
PAUL RODRIGUEZ (CONSERVATIVE)	5	
THOMAS P. DINAPOLI (WORKING FAMILIES)	65	
Total Votes	407	
Unrecorded	10	
55/36		
PUBLIC COUNTER	120	
MANUALLY COUNTED EMERGENCY	0	
ABSENTEE / MILITARY	11	
FEDERAL	1	
AFFIDAVIT	1	
Total Ballots	133	
Less - Inapplicable Federal/Special Presidential Ballots	(1)	
Total Applicable Ballots	132	
THOMAS P. DINAPOLI (DEMOCRATIC)	70	
PAUL RODRIGUEZ (REPUBLICAN)	39	
PAUL RODRIGUEZ (CONSERVATIVE)	3	
THOMAS P. DINAPOLI (WORKING FAMILIES)	19	
Total Votes	131	
Unrecorded	1	

### Statement and Return Report by ED/AD General Election - 11/08/2022 Queens County



#### All Parties and Independent Bodies

066/36		
PUBLIC COUNTER	84	
MANUALLY COUNTED EMERGENCY	0	
ABSENTEE / MILITARY	5	
FEDERAL	0	
AFFIDAVIT	2	
Total Ballots	91	
Less - Inapplicable Federal/Special Presidential Ballots	0	
Total Applicable Ballots	91_	
THOMAS P. DINAPOLI (DEMOCRATIC)	55	
PAUL RODRIGUEZ (REPUBLICAN)	15	
PAUL RODRIGUEZ (CONSERVATIVE)	0	
THOMAS P. DINAPOLI (WORKING FAMILIES)	19	
Total Votes	89	
Unrecorded	2	
200/36 COMBINED into: 006/36		
201/36 COMBINED into: 006/36		
202/36 COMBINED into: 006/36		
203/36 COMBINED into: 006/36		
204/36 COMBINED into: 053/36		
205/36		
PUBLIC COUNTER	0	
MANUALLY COUNTED EMERGENCY	0	
ABSENTEE / MILITARY	0	
FEDERAL	0	
AFFIDAVIT	0	
Total Ballots	0	
Less - Inapplicable Federal/Special Presidential Ballots	0	
Total Applicable Ballots	0_	
THOMAS P. DINAPOLI (DEMOCRATIC)	0	
PAUL RODRIGUEZ (REPUBLICAN)	0	
PAUL RODRIGUEZ (CONSERVATIVE)	0	
THOMAS P. DINAPOLI (WORKING FAMILIES)	0	
Total Votes	0	

### Statement and Return Report by ED/AD General Election - 11/08/2022 Queens County



#### All Parties and Independent Bodies

001/37	
PUBLIC COUNTER	188
MANUALLY COUNTED EMERGENCY	0
ABSENTEE / MILITARY	6
FEDERAL	0
AFFIDAVIT	23
Total Ballots	217
Less - Inapplicable Federal/Special Presidential Ballots	0
Total Applicable Ballots	217
THOMAS P. DINAPOLI (DEMOCRATIC)	154
PAUL RODRIGUEZ (REPUBLICAN)	34
PAUL RODRIGUEZ (CONSERVATIVE)	1
THOMAS P. DINAPOLI (WORKING FAMILIES)	23
Total Votes	212
Unrecorded	5
2/37	
PUBLIC COUNTER	848
MANUALLY COUNTED EMERGENCY	0
ABSENTEE / MILITARY	59
	59 1
ABSENTEE / MILITARY	
ABSENTEE / MILITARY FEDERAL	1
ABSENTEE / MILITARY FEDERAL AFFIDAVIT	1 21
ABSENTEE / MILITARY FEDERAL AFFIDAVIT Total Ballots	1 21 <b>929</b>
ABSENTEE / MILITARY FEDERAL AFFIDAVIT Total Ballots Less - Inapplicable Federal/Special Presidential Ballots	1 21 <b>929</b> (1)
ABSENTEE / MILITARY FEDERAL AFFIDAVIT Total Ballots Less - Inapplicable Federal/Special Presidential Ballots Total Applicable Ballots	1 21 929 (1) 928
ABSENTEE / MILITARY FEDERAL AFFIDAVIT Total Ballots Less - Inapplicable Federal/Special Presidential Ballots Total Applicable Ballots THOMAS P. DINAPOLI (DEMOCRATIC)	1 21 929 (1) 928 669
ABSENTEE / MILITARY  FEDERAL  AFFIDAVIT  Total Ballots  Less - Inapplicable Federal/Special Presidential Ballots  Total Applicable Ballots  THOMAS P. DINAPOLI (DEMOCRATIC)  PAUL RODRIGUEZ (REPUBLICAN)	1 21 929 (1) 928 669 120
ABSENTEE / MILITARY FEDERAL AFFIDAVIT  Total Ballots Less - Inapplicable Federal/Special Presidential Ballots  Total Applicable Ballots  THOMAS P. DINAPOLI (DEMOCRATIC) PAUL RODRIGUEZ (REPUBLICAN) PAUL RODRIGUEZ (CONSERVATIVE)	1 21 929 (1) 928 669 120

### Statement and Return Report by ED/AD General Election - 11/08/2022 Queens County



#### All Parties and Independent Bodies

37	
PUBLIC COUNTER	776
MANUALLY COUNTED EMERGENCY	0
ABSENTEE / MILITARY	49
FEDERAL	4
AFFIDAVIT	14
Total Ballots	843
Less - Inapplicable Federal/Special Presidential Ballots	(4)
Total Applicable Ballots	839
THOMAS P. DINAPOLI (DEMOCRATIC)	561
PAUL RODRIGUEZ (REPUBLICAN)	141
PAUL RODRIGUEZ (CONSERVATIVE)	11
THOMAS P. DINAPOLI (WORKING FAMILIES)	109
JESSICA SUZUKI (WRITE-IN)	1
WILLIAM K. SCHMIDT (WRITE-IN)	1
Total Votes	824
Unrecorded	15
37	
PUBLIC COUNTER	498
MANUALLY COUNTED EMERGENCY	0
ABSENTEE / MILITARY	39
FEDERAL	6
AFFIDAVIT	18
Total Ballots	561
Less - Inapplicable Federal/Special Presidential Ballots	(6)
Total Applicable Ballots	555
THOMAS P. DINAPOLI (DEMOCRATIC)	422
PAUL RODRIGUEZ (REPUBLICAN)	77
PAUL RODRIGUEZ (CONSERVATIVE)	6
THOMAS P. DINAPOLI (WORKING FAMILIES)	41
CHAN T. LAM (WRITE-IN)	1
Total Votes	547
Unrecorded	8

#### Statement and Return Report by ED/AD General Election - 11/08/2022 Queens County



# All Parties and Independent Bodies

Otato Compilato (Citywido), voto ici	•	~42miss-
005/37		
PUBLIC COUNTER	538	
MANUALLY COUNTED EMERGENCY	0	
ABSENTEE / MILITARY	22	
FEDERAL	1	
AFFIDAVIT	28	
Total Ballots	589	
Less - Inapplicable Federal/Special Presidential Ballots	(1)	
Total Applicable Ballots	588	
THOMAS P. DINAPOLI (DEMOCRATIC)	438	
PAUL RODRIGUEZ (REPUBLICAN)	76	
PAUL RODRIGUEZ (CONSERVATIVE)	6	
THOMAS P. DINAPOLI (WORKING FAMILIES)	57	
Total Votes	577	
Unrecorded	11	
06/37		
PUBLIC COUNTER	705	
MANUALLY COUNTED EMERGENCY		
ABSENTEE / MILITARY	55	
FEDERAL	3	
AFFIDAVIT	33	
Total Ballots	876	
Less - Inapplicable Federal/Special Presidential Ballots	(3)	
Total Applicable Ballots	873	
THOMAS P. DINAPOLI (DEMOCRATIC)	624	
PAUL RODRIGUEZ (REPUBLICAN)	146	
PAUL RODRIGUEZ (CONSERVATIVE)	13	
THOMAS P. DINAPOLI (WORKING FAMILIES)	75	
UNATTRIBUTABLE WRITE-IN (WRITE-IN)	1	
Total Votes	859	
Unrecorded	14	
07/37		
PUBLIC COUNTER	648	
MANUALLY COUNTED EMERGENCY	0	
ABSENTEE / MILITARY	38	
FEDERAL	4	
AFFIDAVIT	17	
Total Ballots	707	
Less - Inapplicable Federal/Special Presidential Ballots	(4)	
Total Applicable Ballots	703	
THOMAS P. DINAPOLI (DEMOCRATIC)	495	
PAUL RODRIGUEZ (REPUBLICAN)	72	
PAUL RODRIGUEZ (CONSERVATIVE)	13	
THOMAS P. DINAPOLI (WORKING FAMILIES)		
·	113	
Total Votes	693	
Unrecorded	10	

### Statement and Return Report by ED/AD General Election - 11/08/2022 Queens County



# All Parties and Independent Bodies

10-		
/37		
PUBLIC COUNTER	699	
MANUALLY COUNTED EMERGENCY	0	
ABSENTEE / MILITARY	58	
FEDERAL	5	
AFFIDAVIT	35	
Total Ballots	797	
Less - Inapplicable Federal/Special Presidential Ballots	(5)	
Total Applicable Ballots	792	
THOMAS P. DINAPOLI (DEMOCRATIC)	556	
PAUL RODRIGUEZ (REPUBLICAN)	111	
PAUL RODRIGUEZ (CONSERVATIVE)	7	
THOMAS P. DINAPOLI (WORKING FAMILIES)	106	
Total Votes	780	
Unrecorded	12	
/37		
PUBLIC COUNTER	276	
MANUALLY COUNTED EMERGENCY	0	
ABSENTEE / MILITARY	31	
FEDERAL	1	
AFFIDAVIT	10	
Total Ballots	318	
Less - Inapplicable Federal/Special Presidential Ballots	(1)	
Total Applicable Ballots	317_	
THOMAS P. DINAPOLI (DEMOCRATIC)	223	
PAUL RODRIGUEZ (REPUBLICAN)	41	
PAUL RODRIGUEZ (CONSERVATIVE)	1	
THOMAS P. DINAPOLI (WORKING FAMILIES)	46	
Total Votes	311	
Unrecorded	6	
/37		
PUBLIC COUNTER	4	
MANUALLY COUNTED EMERGENCY	0	
ABSENTEE / MILITARY	0	
FEDERAL	0	
AFFIDAVIT	1	
Total Ballots	5	
Less - Inapplicable Federal/Special Presidential Ballots	0	
Total Applicable Ballots	5	
THOMAS P. DINAPOLI (DEMOCRATIC)	5	
PAUL RODRIGUEZ (REPUBLICAN)	0	
PAUL RODRIGUEZ (CONSERVATIVE)	0	
THOMAS P. DINAPOLI (WORKING FAMILIES)	0	
Total Votes	5	

### Statement and Return Report by ED/AD General Election - 11/08/2022 Queens County



# All Parties and Independent Bodies

State Comptroller (Citywide), vot	e for 1	TP DOF ME
11/37		
PUBLIC COUNTER	150	
MANUALLY COUNTED EMERGENCY	0	
ABSENTEE / MILITARY	11	
FEDERAL	0	
AFFIDAVIT	2	
Total Ballots	163	
Less - Inapplicable Federal/Special Presidential Ballots	0	
Total Applicable Ballots	163	
THOMAS P. DINAPOLI (DEMOCRATIC)	57	
PAUL RODRIGUEZ (REPUBLICAN)	82	
PAUL RODRIGUEZ (CONSERVATIVE)	6	
THOMAS P. DINAPOLI (WORKING FAMILIES)	15	
Total Votes	160	
Unrecorded	3	
2/37		
PUBLIC COUNTER	427	
MANUALLY COUNTED EMERGENCY	0	
ABSENTEE / MILITARY	22	
FEDERAL	2	
AFFIDAVIT	7	
Total Ballots	458	
Less - Inapplicable Federal/Special Presidential Ballots	(2)	
Total Applicable Ballots	456	
THOMAS P. DINAPOLI (DEMOCRATIC)	258	
PAUL RODRIGUEZ (REPUBLICAN)	81	
PAUL RODRIGUEZ (CONSERVATIVE)	11	
THOMAS P. DINAPOLI (WORKING FAMILIES)	97	
Total Votes	447	
Unrecorded	9	
3/37		
PUBLIC COUNTER	42	
MANUALLY COUNTED EMERGENCY	0	
ABSENTEE / MILITARY	1	
FEDERAL	0	
AFFIDAVIT	3	
Total Ballots	46	
Less - Inapplicable Federal/Special Presidential Ballots	0	
Total Applicable Ballots	46	
THOMAS P. DINAPOLI (DEMOCRATIC)	25	
PAUL RODRIGUEZ (REPUBLICAN)	12	
PAUL RODRIGUEZ (CONSERVATIVE)	2	
THOMAS P. DINAPOLI (WORKING FAMILIES)	4	
Total Votes	43	
Unrecorded	3	

### Statement and Return Report by ED/AD General Election - 11/08/2022 Queens County



#### **All Parties and Independent Bodies** State Comptroller (Citywide), vote for 1

State Comptroller (Citywide), vote to		The same of the sa
4/37		
PUBLIC COUNTER	526	
MANUALLY COUNTED EMERGENCY	0	
ABSENTEE / MILITARY	29	
FEDERAL	0	
AFFIDAVIT	3	
Total Ballots	558	
Less - Inapplicable Federal/Special Presidential Ballots	0	
Total Applicable Ballots	558	
THOMAS P. DINAPOLI (DEMOCRATIC)	284	
PAUL RODRIGUEZ (REPUBLICAN)	158	
PAUL RODRIGUEZ (CONSERVATIVE)	20	
THOMAS P. DINAPOLI (WORKING FAMILIES)	81	
Total Votes	543	
Unrecorded	15	
5/37	10	
PUBLIC COUNTER	146	
MANUALLY COUNTED EMERGENCY	0	
ABSENTEE / MILITARY	1	
FEDERAL	0	
AFFIDAVIT		
	148	
Total Ballots Less - Inapplicable Federal/Special Presidential Ballots	0	
	148	
Total Applicable Ballots		
THOMAS P. DINAPOLI (DEMOCRATIC)	90	
PAUL RODRIGUEZ (REPUBLICAN)	36	
PAUL RODRIGUEZ (CONSERVATIVE)	5	
THOMAS P. DINAPOLI (WORKING FAMILIES)	10	
Total Votes	141	
Unrecorded	7	
5/37		
PUBLIC COUNTER	223	
MANUALLY COUNTED EMERGENCY	0	
ABSENTEE / MILITARY	11_	
FEDERAL	0	
AFFIDAVIT	2	
Total Ballots	236	
Less - Inapplicable Federal/Special Presidential Ballots	0	
Total Applicable Ballots	236	
THOMAS P. DINAPOLI (DEMOCRATIC)	121	
PAUL RODRIGUEZ (REPUBLICAN)	73	
PAUL RODRIGUEZ (CONSERVATIVE)	12	
THOMAS P. DINAPOLI (WORKING FAMILIES)	20	
UNATTRIBUTABLE WRITE-IN (WRITE-IN)	1	
Total Votes	227	
Unrecorded	9	

### Statement and Return Report by ED/AD General Election - 11/08/2022 Queens County



#### **All Parties and Independent Bodies**

37	
PUBLIC COUNTER	324
MANUALLY COUNTED EMERGENCY	0
ABSENTEE / MILITARY	3
FEDERAL	2
AFFIDAVIT	2
Total Ballots	331
Less - Inapplicable Federal/Special Presidential Ballots	(2)
Total Applicable Ballots	329
THOMAS P. DINAPOLI (DEMOCRATIC)	190
PAUL RODRIGUEZ (REPUBLICAN)	98
PAUL RODRIGUEZ (CONSERVATIVE)	10
THOMAS P. DINAPOLI (WORKING FAMILIES)	15
Total Votes	313
Unrecorded	16
17	
PUBLIC COUNTER	365
MANUALLY COUNTED EMERGENCY	0
ABSENTEE / MILITARY	11
FEDERAL	0
AFFIDAVIT	9
Total Ballots	385
Less - Inapplicable Federal/Special Presidential Ballots	0
Total Applicable Ballots	385
THOMAS P. DINAPOLI (DEMOCRATIC)	214
PAUL RODRIGUEZ (REPUBLICAN)	93
PAUL RODRIGUEZ (CONSERVATIVE)	8
THOMAS P. DINAPOLI (WORKING FAMILIES)	41
JOHN C. LIU (WRITE-IN)	1
Total Votes	357
Unrecorded	28

### Statement and Return Report by ED/AD General Election - 11/08/2022 Queens County



#### All Parties and Independent Bodies

State Comptroller (Citywide), vote in	UI I	ON THE PARTY OF TH
019/37		
PUBLIC COUNTER	494	
MANUALLY COUNTED EMERGENCY	0	
ABSENTEE / MILITARY	22	
FEDERAL	1	
AFFIDAVIT	6	
Total Ballots	523	
Less - Inapplicable Federal/Special Presidential Ballots	(1)	
Total Applicable Ballots	522	
THOMAS P. DINAPOLI (DEMOCRATIC)	282	
PAUL RODRIGUEZ (REPUBLICAN)	119	
PAUL RODRIGUEZ (CONSERVATIVE)	11	
THOMAS P. DINAPOLI (WORKING FAMILIES)	91	
UNATTRIBUTABLE WRITE-IN (WRITE-IN)	1	
Total Votes	504	
Unrecorded	18	
20/37		
PUBLIC COUNTER	573	
MANUALLY COUNTED EMERGENCY	0	
ABSENTEE / MILITARY	30	
FEDERAL	2	
AFFIDAVIT	6	
Total Ballots	611	
Less - Inapplicable Federal/Special Presidential Ballots	(2)	
Total Applicable Ballots	609	
THOMAS P. DINAPOLI (DEMOCRATIC)	344	
PAUL RODRIGUEZ (REPUBLICAN)	118	
PAUL RODRIGUEZ (CONSERVATIVE)	18	
THOMAS P. DINAPOLI (WORKING FAMILIES)	103	
MARSHALL ERIKSON (WRITE-IN)	1	
UNATTRIBUTABLE WRITE-IN (WRITE-IN)	1	
Total Votes	585	
Unrecorded	24	

### Statement and Return Report by ED/AD General Election - 11/08/2022 Queens County



### All Parties and Independent Bodies

PUBLIC COUNTER         580           MANUALLY COUNTED EMERGENCY         0           ABSENTEE / MILITARY         44           FEDERAL         3           AFFIDAVIT         4           Total Ballots         631           Less - Inapplicable Federal/Special Presidential Ballots         (3)           Total Applicable Ballots         628           THOMAS P. DINAPOLI (DEMOCRATIC)         371           PAUL RODRIGUEZ (REPUBLICAN)         122           PAUL RODRIGUEZ (CONSERVATIVE)         12           THOMAS P. DINAPOLI (WORKING FAMILIES)         114           Total Votes         619           Unrecorded         9           022/37           PUBLIC COUNTER         697           MANUALLY COUNTED EMERGENCY         0           ABSENTEE / MILITARY         51           FEDERAL         3           AFFIDAVIT         12           Total Ballots         763           Less - Inapplicable Federal/Special Presidential Ballots         (3)           Total Applicable Ballots         760           THOMAS P. DINAPOLI (DEMOCRATIC)         399           PAUL RODRIGUEZ (CONSERVATIVE)         15           THOMAS P. DINAPOLI (WORKING FAMILIES)         146	21/37	
ABSENTEE / MILITARY         44           FEDERAL         3           AFFIDAVIT         4           Total Ballots         631           Less - Inapplicable Federal/Special Presidential Ballots         63           Total Applicable Ballots         628           THOMAS P. DINAPOLI (DEMOCRATIC)         371           PAUL RODRIGUEZ (REPUBLICAN)         122           PAUL RODRIGUEZ (CONSERVATIVE)         12           THOMAS P. DINAPOLI (WORKING FAMILIES)         114           Total Votes         619           Unrecorded         9           22/37         9           MANUALLY COUNTER         697           MANUALLY COUNTED EMERGENCY         0           ABSENTEE / MILITARY         51           FEDERAL         3           AFFIDAVIT         12           Total Ballots         760           Less - Inapplicable Federal/Special Presidential Ballots         760           THOMAS P. DINAPOLI (DEMOCRATIC)         399           PAUL RODRIGUEZ (REPUBLICAN)         15           THOMAS P. DINAPOLI (WORKING FAMILIES)         16           THOMAS P. DINAPOLI (WORKING FAMILIES)         16           MAHSA AMINI (WRITE-IN)         1           WALTER (WACHIW (W	PUBLIC COUNTER	580
FEDERAL         3           AFFIDAVIT         4           Total Ballots         631           Less - Inapplicable Federal/Special Presidential Ballots         63           Total Applicable Ballots         628           THOMAS P. DINAPOLI (DEMOCRATIC)         371           PAUL RODRIGUEZ (REPUBLICAN)         122           PAUL RODRIGUEZ (CONSERVATIVE)         12           THOMAS P. DINAPOLI (WORKING FAMILIES)         114           Total Votes         619           Unrecorded         9           22/37         89           MANUALLY COUNTER         697           MANUALLY COUNTED EMERGENCY         0           ABSENTEE / MILITARY         51           FEDERAL         3           AFFIDAVIT         12           Total Ballots         763           Less - Inapplicable Federal/Special Presidential Ballots         760           THOMAS P. DINAPOLI (DEMOCRATIC)         399           PAUL RODRIGUEZ (REPUBLICAN)         15           THOMAS P. DINAPOLI (WORKING FAMILIES)         15           THOMAS P. DINAPOLI (WORKING FAMILIES)         146           MAHSA AMINI (WRITE-IN)         1           WALTER IWACHIW (WRITE-IN)         1           Total Vote	MANUALLY COUNTED EMERGENCY	0
AFFIDAVIT 4  Total Ballots 631 Less - Inapplicable Federal/Special Presidential Ballots (3)  Total Applicable Ballots 628  THOMAS P. DINAPOLI (DEMOCRATIC) 371 PAUL RODRIGUEZ (REPUBLICAN) 122 PAUL RODRIGUEZ (CONSERVATIVE) 12 THOMAS P. DINAPOLI (WORKING FAMILIES) 114 Total Votes 619 Unrecorded 99  Z/37  PUBLIC COUNTER 697 MANUALLY COUNTED EMERGENCY 0 ABSENTEE / MILITARY 51 FEDERAL 3 AFFIDAVIT 12  Total Ballots 763 Less - Inapplicable Federal/Special Presidential Ballots (3) Total Applicable Ballots 763 THOMAS P. DINAPOLI (DEMOCRATIC) 399 PAUL RODRIGUEZ (REPUBLICAN) 178 PAUL RODRIGUEZ (REPUBLICAN) 178 PAUL RODRIGUEZ (REPUBLICAN) 178 PAUL RODRIGUEZ (REPUBLICAN) 178 PAUL RODRIGUEZ (CONSERVATIVE) 15 THOMAS P. DINAPOLI (DEMOCRATIC) 178 PAUL RODRIGUEZ (CONSERVATIVE) 15 THOMAS P. DINAPOLI (WORKING FAMILIES) 146 MAHSA AMINI (WRITE-IN) 1 WALTER IWACHIW (WRITE-IN) 1	ABSENTEE / MILITARY	44
Total Ballots         631           Less - Inapplicable Federal/Special Presidential Ballots         (3)           Total Applicable Ballots         628           THOMAS P. DINAPOLI (DEMOCRATIC)         371           PAUL RODRIGUEZ (REPUBLICAN)         122           PAUL RODRIGUEZ (CONSERVATIVE)         12           THOMAS P. DINAPOLI (WORKING FAMILIES)         114           Total Votes         619           Unrecorded         9           2/2/37         697           MANUALLY COUNTER         697           MANUALLY COUNTED EMERGENCY         0           ABSENTEE / MILITARY         51           FEDERAL         3           AFFIDAVIT         12           Total Ballots         763           Less - Inapplicable Federal/Special Presidential Ballots         (3)           Total Applicable Ballots         760           THOMAS P. DINAPOLI (DEMOCRATIC)         399           PAUL RODRIGUEZ (REPUBLICAN)         178           PAUL RODRIGUEZ (CONSERVATIVE)         15           THOMAS P. DINAPOLI (WORKING FAMILIES)         146           MAHSA AMINI (WRITE-IN)         1           WALTER IWACHIW (WRITE-IN)         1           WALTER IWACHIW (WRITE-IN)         1	FEDERAL	3
Less - Inapplicable Federal/Special Presidential Ballots         (3)           Total Applicable Ballots         628           THOMAS P. DINAPOLI (DEMOCRATIC)         371           PAUL RODRIGUEZ (REPUBLICAN)         122           PAUL RODRIGUEZ (CONSERVATIVE)         12           THOMAS P. DINAPOLI (WORKING FAMILIES)         114           Total Votes         619           Unrecorded         9           WANUALLY COUNTER         697           MANUALLY COUNTED EMERGENCY         0           ABSENTEE / MILITARY         51           FEDERAL         3           AFFIDAVIT         12           Total Ballots         763           Less - Inapplicable Federal/Special Presidential Ballots         (3)           Total Applicable Ballots         760           THOMAS P. DINAPOLI (DEMOCRATIC)         399           PAUL RODRIGUEZ (REPUBLICAN)         178           PAUL RODRIGUEZ (CONSERVATIVE)         15           THOMAS P. DINAPOLI (WORKING FAMILIES)         146           MAHSA AMINI (WRITE-IN)         1           WALTER IWACHIW (WRITE-IN)         1           Total Votes         740	AFFIDAVIT	4
Total Applicable Ballots         628           THOMAS P. DINAPOLI (DEMOCRATIC)         371           PAUL RODRIGUEZ (REPUBLICAN)         122           PAUL RODRIGUEZ (CONSERVATIVE)         12           THOMAS P. DINAPOLI (WORKING FAMILIES)         114           Total Votes         619           Unrecorded         9           V337         697           MANUALLY COUNTED EMERGENCY         0           ABSENTEE / MILITARY         51           FEDERAL         3           AFFIDAVIT         12           Total Ballots         763           Less - Inapplicable Federal/Special Presidential Ballots         (3)           Total Applicable Ballots         760           THOMAS P. DINAPOLI (DEMOCRATIC)         399           PAUL RODRIGUEZ (REPUBLICAN)         178           PAUL RODRIGUEZ (CONSERVATIVE)         15           THOMAS P. DINAPOLI (WORKING FAMILIES)         146           MAHSA AMINI (WRITE-IN)         1           WALTER IWACHIW (WRITE-IN)         1           Total Votes         740	Total Ballots	631
THOMAS P. DINAPOLI (DEMOCRATIC)         371           PAUL RODRIGUEZ (REPUBLICAN)         122           PAUL RODRIGUEZ (CONSERVATIVE)         12           THOMAS P. DINAPOLI (WORKING FAMILIES)         114           Total Votes         619           Unrecorded         9           2/37         697           MANUALLY COUNTER         697           MANUALLY COUNTED EMERGENCY         0           ABSENTEE / MILITARY         51           FEDERAL         3           AFFIDAVIT         12           Total Ballots         763           Less - Inapplicable Federal/Special Presidential Ballots         (3)           Total Applicable Ballots         760           THOMAS P. DINAPOLI (DEMOCRATIC)         399           PAUL RODRIGUEZ (REPUBLICAN)         178           PAUL RODRIGUEZ (CONSERVATIVE)         15           THOMAS P. DINAPOLI (WORKING FAMILIES)         146           MAHSA AMINI (WRITE-IN)         1           WALTER IWACHIW (WRITE-IN)         1           Total Votes         740	Less - Inapplicable Federal/Special Presidential Ballots	(3)
PAUL RODRIGUEZ (REPUBLICAN)         122           PAUL RODRIGUEZ (CONSERVATIVE)         12           THOMAS P. DINAPOLI (WORKING FAMILIES)         114           Total Votes         619           Unrecorded         9           2/37         697           MANUALLY COUNTED EMERGENCY         0           ABSENTEE / MILITARY         51           FEDERAL         3           AFFIDAVIT         12           Total Ballots         763           Less - Inapplicable Federal/Special Presidential Ballots         (3)           Total Applicable Ballots         760           THOMAS P. DINAPOLI (DEMOCRATIC)         399           PAUL RODRIGUEZ (REPUBLICAN)         178           PAUL RODRIGUEZ (CONSERVATIVE)         15           THOMAS P. DINAPOLI (WORKING FAMILIES)         146           MAHSA AMINI (WRITE-IN)         1           WALTER IWACHIW (WRITE-IN)         1           Total Votes         740	Total Applicable Ballots	628
PAUL RODRIGUEZ (CONSERVATIVE)         12           THOMAS P. DINAPOLI (WORKING FAMILIES)         114           Total Votes         619           Unrecorded         9           /37           PUBLIC COUNTER         697           MANUALLY COUNTED EMERGENCY         0           ABSENTEE / MILITARY         51           FEDERAL         3           AFFIDAVIT         12           Total Ballots         763           Less - Inapplicable Federal/Special Presidential Ballots         (3)           Total Applicable Ballots         760           THOMAS P. DINAPOLI (DEMOCRATIC)         399           PAUL RODRIGUEZ (REPUBLICAN)         178           PAUL RODRIGUEZ (CONSERVATIVE)         15           THOMAS P. DINAPOLI (WORKING FAMILIES)         146           MAHSA AMINI (WRITE-IN)         1           WALTER IWACHIW (WRITE-IN)         1           Total Votes         740	THOMAS P. DINAPOLI (DEMOCRATIC)	371
THOMAS P. DINAPOLI (WORKING FAMILIES)         114           Total Votes         619           Unrecorded         9           /37           PUBLIC COUNTER         697           MANUALLY COUNTED EMERGENCY         0           ABSENTEE / MILITARY         51           FEDERAL         3           AFFIDAVIT         12           Total Ballots         763           Less - Inapplicable Federal/Special Presidential Ballots         (3)           Total Applicable Ballots         760           THOMAS P. DINAPOLI (DEMOCRATIC)         399           PAUL RODRIGUEZ (REPUBLICAN)         178           PAUL RODRIGUEZ (CONSERVATIVE)         15           THOMAS P. DINAPOLI (WORKING FAMILIES)         146           MAHSA AMINI (WRITE-IN)         1           WALTER IWACHIW (WRITE-IN)         1           Total Votes         740	PAUL RODRIGUEZ (REPUBLICAN)	122
Total Votes         619           Unrecorded         9           2/37           PUBLIC COUNTER         697           MANUALLY COUNTED EMERGENCY         0           ABSENTEE / MILITARY         51           FEDERAL         3           AFFIDAVIT         12           Total Ballots         763           Less - Inapplicable Federal/Special Presidential Ballots         (3)           Total Applicable Ballots         760           THOMAS P. DINAPOLI (DEMOCRATIC)         399           PAUL RODRIGUEZ (REPUBLICAN)         178           PAUL RODRIGUEZ (CONSERVATIVE)         15           THOMAS P. DINAPOLI (WORKING FAMILIES)         146           MAHSA AMINI (WRITE-IN)         1           WALTER IWACHIW (WRITE-IN)         1           Total Votes         740	PAUL RODRIGUEZ (CONSERVATIVE)	12
Unrecorded   9	THOMAS P. DINAPOLI (WORKING FAMILIES)	114
2/37         PUBLIC COUNTER         697           MANUALLY COUNTED EMERGENCY         0           ABSENTEE / MILITARY         51           FEDERAL         3           AFFIDAVIT         12           Total Ballots         763           Less - Inapplicable Federal/Special Presidential Ballots         (3)           Total Applicable Ballots         760           THOMAS P. DINAPOLI (DEMOCRATIC)         399           PAUL RODRIGUEZ (REPUBLICAN)         178           PAUL RODRIGUEZ (CONSERVATIVE)         15           THOMAS P. DINAPOLI (WORKING FAMILIES)         146           MAHSA AMINI (WRITE-IN)         1           WALTER IWACHIW (WRITE-IN)         1           Total Votes         740	Total Votes	619
PUBLIC COUNTER         697           MANUALLY COUNTED EMERGENCY         0           ABSENTEE / MILITARY         51           FEDERAL         3           AFFIDAVIT         12           Total Ballots         763           Less - Inapplicable Federal/Special Presidential Ballots         (3)           Total Applicable Ballots         760           THOMAS P. DINAPOLI (DEMOCRATIC)         399           PAUL RODRIGUEZ (REPUBLICAN)         178           PAUL RODRIGUEZ (CONSERVATIVE)         15           THOMAS P. DINAPOLI (WORKING FAMILIES)         146           MAHSA AMINI (WRITE-IN)         1           WALTER IWACHIW (WRITE-IN)         1           Total Votes         740	Unrecorded	9
MANUALLY COUNTED EMERGENCY       0         ABSENTEE / MILITARY       51         FEDERAL       3         AFFIDAVIT       12         Total Ballots       763         Less - Inapplicable Federal/Special Presidential Ballots       (3)         Total Applicable Ballots       760         THOMAS P. DINAPOLI (DEMOCRATIC)       399         PAUL RODRIGUEZ (REPUBLICAN)       178         PAUL RODRIGUEZ (CONSERVATIVE)       15         THOMAS P. DINAPOLI (WORKING FAMILIES)       146         MAHSA AMINI (WRITE-IN)       1         WALTER IWACHIW (WRITE-IN)       1         Total Votes       740	1/37	
ABSENTEE / MILITARY       51         FEDERAL       3         AFFIDAVIT       12         Total Ballots       763         Less - Inapplicable Federal/Special Presidential Ballots       (3)         Total Applicable Ballots       760         THOMAS P. DINAPOLI (DEMOCRATIC)       399         PAUL RODRIGUEZ (REPUBLICAN)       178         PAUL RODRIGUEZ (CONSERVATIVE)       15         THOMAS P. DINAPOLI (WORKING FAMILIES)       146         MAHSA AMINI (WRITE-IN)       1         WALTER IWACHIW (WRITE-IN)       1         Total Votes       740	PUBLIC COUNTER	697
FEDERAL       3         AFFIDAVIT       12         Total Ballots       763         Less - Inapplicable Federal/Special Presidential Ballots       (3)         Total Applicable Ballots       760         THOMAS P. DINAPOLI (DEMOCRATIC)       399         PAUL RODRIGUEZ (REPUBLICAN)       178         PAUL RODRIGUEZ (CONSERVATIVE)       15         THOMAS P. DINAPOLI (WORKING FAMILIES)       146         MAHSA AMINI (WRITE-IN)       1         WALTER IWACHIW (WRITE-IN)       1         Total Votes       740	MANUALLY COUNTED EMERGENCY	0
AFFIDAVIT         12           Total Ballots         763           Less - Inapplicable Federal/Special Presidential Ballots         (3)           Total Applicable Ballots         760           THOMAS P. DINAPOLI (DEMOCRATIC)         399           PAUL RODRIGUEZ (REPUBLICAN)         178           PAUL RODRIGUEZ (CONSERVATIVE)         15           THOMAS P. DINAPOLI (WORKING FAMILIES)         146           MAHSA AMINI (WRITE-IN)         1           WALTER IWACHIW (WRITE-IN)         1           Total Votes         740	ABSENTEE / MILITARY	51
Total Ballots         763           Less - Inapplicable Federal/Special Presidential Ballots         (3)           Total Applicable Ballots         760           THOMAS P. DINAPOLI (DEMOCRATIC)         399           PAUL RODRIGUEZ (REPUBLICAN)         178           PAUL RODRIGUEZ (CONSERVATIVE)         15           THOMAS P. DINAPOLI (WORKING FAMILIES)         146           MAHSA AMINI (WRITE-IN)         1           WALTER IWACHIW (WRITE-IN)         1           Total Votes         740	FEDERAL	3
Less - Inapplicable Federal/Special Presidential Ballots         (3)           Total Applicable Ballots         760           THOMAS P. DINAPOLI (DEMOCRATIC)         399           PAUL RODRIGUEZ (REPUBLICAN)         178           PAUL RODRIGUEZ (CONSERVATIVE)         15           THOMAS P. DINAPOLI (WORKING FAMILIES)         146           MAHSA AMINI (WRITE-IN)         1           WALTER IWACHIW (WRITE-IN)         1           Total Votes         740	AFFIDAVIT	12
Total Applicable Ballots         760           THOMAS P. DINAPOLI (DEMOCRATIC)         399           PAUL RODRIGUEZ (REPUBLICAN)         178           PAUL RODRIGUEZ (CONSERVATIVE)         15           THOMAS P. DINAPOLI (WORKING FAMILIES)         146           MAHSA AMINI (WRITE-IN)         1           WALTER IWACHIW (WRITE-IN)         1           Total Votes         740	Total Ballots	763
THOMAS P. DINAPOLI (DEMOCRATIC)       399         PAUL RODRIGUEZ (REPUBLICAN)       178         PAUL RODRIGUEZ (CONSERVATIVE)       15         THOMAS P. DINAPOLI (WORKING FAMILIES)       146         MAHSA AMINI (WRITE-IN)       1         WALTER IWACHIW (WRITE-IN)       1         Total Votes       740	Less - Inapplicable Federal/Special Presidential Ballots	(3)
PAUL RODRIGUEZ (REPUBLICAN)       178         PAUL RODRIGUEZ (CONSERVATIVE)       15         THOMAS P. DINAPOLI (WORKING FAMILIES)       146         MAHSA AMINI (WRITE-IN)       1         WALTER IWACHIW (WRITE-IN)       1         Total Votes       740	Total Applicable Ballots	760
PAUL RODRIGUEZ (CONSERVATIVE)       15         THOMAS P. DINAPOLI (WORKING FAMILIES)       146         MAHSA AMINI (WRITE-IN)       1         WALTER IWACHIW (WRITE-IN)       1         Total Votes       740	THOMAS P. DINAPOLI (DEMOCRATIC)	399
THOMAS P. DINAPOLI (WORKING FAMILIES)         146           MAHSA AMINI (WRITE-IN)         1           WALTER IWACHIW (WRITE-IN)         1           Total Votes         740	PAUL RODRIGUEZ (REPUBLICAN)	178
THOMAS P. DINAPOLI (WORKING FAMILIES)         146           MAHSA AMINI (WRITE-IN)         1           WALTER IWACHIW (WRITE-IN)         1           Total Votes         740	PAUL RODRIGUEZ (CONSERVATIVE)	15
WALTER IWACHIW (WRITE-IN) 1 Total Votes 740		146
Total Votes 740	MAHSA AMINI (WRITE-IN)	1
	WALTER IWACHIW (WRITE-IN)	1
Lland and ad	Total Votes	740
Unrecorded	Unrecorded	20

### Statement and Return Report by ED/AD General Election - 11/08/2022 Queens County



## All Parties and Independent Bodies

State Comptroller	(Citywide), vote for 1
-------------------	------------------------

23/37		
PUBLIC COUNTER	466	
MANUALLY COUNTED EMERGENCY	0	
ABSENTEE / MILITARY	33	
FEDERAL		
AFFIDAVIT	6	
Total Ballots	507	
Less - Inapplicable Federal/Special Presidential Ballots	(2)	
Total Applicable Ballots	505	
THOMAS P. DINAPOLI (DEMOCRATIC)	302	
PAUL RODRIGUEZ (REPUBLICAN)	95	
PAUL RODRIGUEZ (CONSERVATIVE)	9	
THOMAS P. DINAPOLI (WORKING FAMILIES)	87	
Total Votes	493	
Unrecorded	12	
24/37		
PUBLIC COUNTER	641	
MANUALLY COUNTED EMERGENCY	0	
ABSENTEE / MILITARY	23	
FEDERAL	4	
AFFIDAVIT	8	
Total Ballots	676	
Less - Inapplicable Federal/Special Presidential Ballots	(4)	
Total Applicable Ballots	672	
THOMAS P. DINAPOLI (DEMOCRATIC)	401	
PAUL RODRIGUEZ (REPUBLICAN)	137	
PAUL RODRIGUEZ (CONSERVATIVE)	10	
THOMAS P. DINAPOLI (WORKING FAMILIES)	103	
Total Votes	651	
Unrecorded	21	
25/37		
PUBLIC COUNTER	511	
MANUALLY COUNTED EMERGENCY	0	
ABSENTEE / MILITARY	20	
FEDERAL	6	
AFFIDAVIT	4	
Total Ballots	541	
Less - Inapplicable Federal/Special Presidential Ballots	(6)	
Total Applicable Ballots	535	
THOMAS P. DINAPOLI (DEMOCRATIC)	324	
PAUL RODRIGUEZ (REPUBLICAN)	99	
PAUL RODRIGUEZ (CONSERVATIVE)	10	
THOMAS P. DINAPOLI (WORKING FAMILIES)	85	
Total Votes	518	

### Statement and Return Report by ED/AD General Election - 11/08/2022 Queens County



#### All Parties and Independent Bodies

37	
PUBLIC COUNTER	483
MANUALLY COUNTED EMERGENCY	0
ABSENTEE / MILITARY	20
FEDERAL	1
AFFIDAVIT	6
Total Ballots	510
Less - Inapplicable Federal/Special Presidential Ballots	(1)
Total Applicable Ballots	509
THOMAS P. DINAPOLI (DEMOCRATIC)	314
PAUL RODRIGUEZ (REPUBLICAN)	92
PAUL RODRIGUEZ (CONSERVATIVE)	9
THOMAS P. DINAPOLI (WORKING FAMILIES)	70
WILLIAM K. SCHMIDT (WRITE-IN)	1
Total Votes	486
Unrecorded	23
37	
PUBLIC COUNTER	715
MANUALLY COUNTED EMERGENCY	0
ABSENTEE / MILITARY	42
FEDERAL	7
AFFIDAVIT	9
Total Ballots	773
Less - Inapplicable Federal/Special Presidential Ballots	(7)
Total Applicable Ballots	766
THOMAS P. DINAPOLI (DEMOCRATIC)	444
PAUL RODRIGUEZ (REPUBLICAN)	143
PAUL RODRIGUEZ (CONSERVATIVE)	16
THOMAS P. DINAPOLI (WORKING FAMILIES)	148
BOUSLEY RODRIGUEZ (WRITE-IN)	1
DONALD J TRUMP (WRITE-IN)	1
Total Votes	753
Unrecorded	13

### Statement and Return Report by ED/AD General Election - 11/08/2022 Queens County



# All Parties and Independent Bodies

State Comptroller (Citywide), vote for	or 1	CAP OF ME
28/37		
PUBLIC COUNTER	629	
MANUALLY COUNTED EMERGENCY	0	
ABSENTEE / MILITARY	27	
FEDERAL	1	
AFFIDAVIT	13	
Total Ballots	670	
Less - Inapplicable Federal/Special Presidential Ballots	(1)	
Total Applicable Ballots	669	
THOMAS P. DINAPOLI (DEMOCRATIC)	411	
PAUL RODRIGUEZ (REPUBLICAN)	130	
PAUL RODRIGUEZ (CONSERVATIVE)	11	
THOMAS P. DINAPOLI (WORKING FAMILIES)	104	
Total Votes	656	
Unrecorded	13	
9/37	-	
PUBLIC COUNTER	508	
MANUALLY COUNTED EMERGENCY	0	
ABSENTEE / MILITARY	29	
FEDERAL	5	
AFFIDAVIT	9	
Total Ballots	551	
Less - Inapplicable Federal/Special Presidential Ballots	(5)	
Total Applicable Ballots	546	
THOMAS P. DINAPOLI (DEMOCRATIC)	307	
PAUL RODRIGUEZ (REPUBLICAN)	94	
PAUL RODRIGUEZ (CONSERVATIVE)	9	
THOMAS P. DINAPOLI (WORKING FAMILIES)	118	
PAPERBOY LOVE PRINCE (WRITE-IN)	1	
Total Votes	529	
Unrecorded	17	
0/37	17	
PUBLIC COUNTER	462	
MANUALLY COUNTED EMERGENCY ABSENTEE / MILITARY	0	
FEDERAL	32	
AFFIDAVIT	4	
	1	
Total Ballots Less - Inapplicable Federal/Special Presidential Ballots	<b>499</b> (4)	
Total Applicable Ballots	495	
THOMAS P. DINAPOLI (DEMOCRATIC)	292	
PAUL RODRIGUEZ (REPUBLICAN)	124	
PAUL RODRIGUEZ (CONSERVATIVE)	4	
THOMAS P. DINAPOLI (WORKING FAMILIES)	58	
Total Votes	478	
Unrecorded	17	

### Statement and Return Report by ED/AD General Election - 11/08/2022 Queens County



# All Parties and Independent Bodies

31/37		
PUBLIC COUNTER	521	
MANUALLY COUNTED EMERGENCY	0	
ABSENTEE / MILITARY	27	
FEDERAL	3	
AFFIDAVIT	12	
Total Ballots	563	
Less - Inapplicable Federal/Special Presidential Ballots	(3)	
Total Applicable Ballots	560	
THOMAS P. DINAPOLI (DEMOCRATIC)	325	
PAUL RODRIGUEZ (REPUBLICAN)	116	
PAUL RODRIGUEZ (CONSERVATIVE)	13	
THOMAS P. DINAPOLI (WORKING FAMILIES)	90	
Total Votes	544	
Unrecorded	16	
12/37		
PUBLIC COUNTER	207	
MANUALLY COUNTED EMERGENCY	0	
ABSENTEE / MILITARY	7	
FEDERAL	2	
AFFIDAVIT	4	
	220	
Total Ballots Less - Inapplicable Federal/Special Presidential Ballots	(2)	
Total Applicable Ballots	218	
THOMAS P. DINAPOLI (DEMOCRATIC)	131	
PAUL RODRIGUEZ (REPUBLICAN)	40	
PAUL RODRIGUEZ (CONSERVATIVE)	4	
THOMAS P. DINAPOLI (WORKING FAMILIES)	39	
Total Votes	214	
Unrecorded	4	
3/37		
PUBLIC COUNTER	487	
MANUALLY COUNTED EMERGENCY	0	
ABSENTEE / MILITARY	32	
FEDERAL	2	
AFFIDAVIT	9	
Total Ballots	530	
Less - Inapplicable Federal/Special Presidential Ballots	(2)	
Total Applicable Ballots	528	
THOMAS P. DINAPOLI (DEMOCRATIC)	290	
PAUL RODRIGUEZ (REPUBLICAN)	123	
PAUL RODRIGUEZ (CONSERVATIVE)	14	
THOMAS P. DINAPOLI (WORKING FAMILIES)	95	
Total Votes	522	
Unrecorded	6	

### Statement and Return Report by ED/AD General Election - 11/08/2022 **Queens County**



# All Parties and Independent Bodies

Cialo Compulsion (Oxywiac), vote i		
M37		
PUBLIC COUNTER	317	
MANUALLY COUNTED EMERGENCY	0	
ABSENTEE / MILITARY	12	
FEDERAL	1	
AFFIDAVIT	4	
Total Ballots	334	
Less - Inapplicable Federal/Special Presidential Ballots	(1)	
Total Applicable Ballots	333	
THOMAS P. DINAPOLI (DEMOCRATIC)	190	
PAUL RODRIGUEZ (REPUBLICAN)	87	
PAUL RODRIGUEZ (CONSERVATIVE)	5	
THOMAS P. DINAPOLI (WORKING FAMILIES)	44	
Total Votes	326	
Unrecorded	7	
/37	·	
PUBLIC COUNTER	782	
MANUALLY COUNTED EMERGENCY	0	
ABSENTEE / MILITARY	45	
FEDERAL	8	
AFFIDAVIT	7	
Total Ballots	842	
Less - Inapplicable Federal/Special Presidential Ballots	(8)	
Total Applicable Ballots	834	
THOMAS P. DINAPOLI (DEMOCRATIC)	497	
PAUL RODRIGUEZ (REPUBLICAN)	142 21	
PAUL RODRIGUEZ (CONSERVATIVE)		
THOMAS P. DINAPOLI (WORKING FAMILIES)	162	
Total Votes	822	
Unrecorded	12	
37		
PUBLIC COUNTER	991	
MANUALLY COUNTED EMERGENCY	0	
ABSENTEE / MILITARY	71	
FEDERAL	4	
AFFIDAVIT	10	
Total Ballots	1,076	
Less - Inapplicable Federal/Special Presidential Ballots	(4)	
Total Applicable Ballots	1,072	
THOMAS P. DINAPOLI (DEMOCRATIC)	586	
PAUL RODRIGUEZ (REPUBLICAN)	274	
PAUL RODRIGUEZ (CONSERVATIVE)	22	
THOMAS P. DINAPOLI (WORKING FAMILIES)	154	
MILLY SALOMAN (WRITE-IN)	1	
Total Votes	1,037	
Unrecorded	35	

### Statement and Return Report by ED/AD General Election - 11/08/2022 **Queens County**



# All Parties and Independent Bodies

8
0
3
3
3
7
3)
4
4
<del></del>
2
0
7
7
1
0
7
<del></del>
0
9
1)
8
6
3
2
2
6
0
0
0
0
<del></del>
0
6
2
<u>-</u> 4
0
0
6

### Statement and Return Report by ED/AD General Election - 11/08/2022 Queens County



#### **All Parties and Independent Bodies** State Comptroller (Citywide), vote for 1

41/37	
PUBLIC COUNTER	19
MANUALLY COUNTED EMERGENCY	0
ABSENTEE / MILITARY	5
FEDERAL	0
AFFIDAVIT	1
Total Ballots	25
Less - Inapplicable Federal/Special Presidential Ballots	0
Total Applicable Ballots	25
THOMAS P. DINAPOLI (DEMOCRATIC)	10
PAUL RODRIGUEZ (REPUBLICAN)	8
PAUL RODRIGUEZ (CONSERVATIVE)	<u></u>
THOMAS P. DINAPOLI (WORKING FAMILIES)	4
Total Votes	23
Unrecorded	2
2/37	<del>_</del>
PUBLIC COUNTER	1
MANUALLY COUNTED EMERGENCY	0
ABSENTEE / MILITARY	0
FEDERAL	0
AFFIDAVIT	0
Total Ballots	1
Less - Inapplicable Federal/Special Presidential Ballots	0
Total Applicable Ballots	1
THOMAS P. DINAPOLI (DEMOCRATIC)	1
PAUL RODRIGUEZ (REPUBLICAN)	0
PAUL RODRIGUEZ (CONSERVATIVE)	0
THOMAS P. DINAPOLI (WORKING FAMILIES)	0
Total Votes	<u>_</u>
/37	
PUBLIC COUNTER	498
MANUALLY COUNTED EMERGENCY	0
ABSENTEE / MILITARY	21
FEDERAL	0
AFFIDAVIT	10
Total Ballots	529
Less - Inapplicable Federal/Special Presidential Ballots	0
Total Applicable Ballots	529
THOMAS P. DINAPOLI (DEMOCRATIC)	248
PAUL RODRIGUEZ (REPUBLICAN)	202
PAUL RODRIGUEZ (CONSERVATIVE)	15
THOMAS P. DINAPOLI (WORKING FAMILIES)	44
Total Votes	509
Unrecorded	20
Onicoorded	20

### Statement and Return Report by ED/AD General Election - 11/08/2022 Queens County



# All Parties and Independent Bodies

44/37		
PUBLIC COUNTER	362	
MANUALLY COUNTED EMERGENCY	0	
ABSENTEE / MILITARY	10	
FEDERAL	0	
AFFIDAVIT	8	
Total Ballots	380	
Less - Inapplicable Federal/Special Presidential Ballots	0	
Total Applicable Ballots	380	
THOMAS P. DINAPOLI (DEMOCRATIC)	157	
PAUL RODRIGUEZ (REPUBLICAN)	123	
PAUL RODRIGUEZ (CONSERVATIVE)	10	
THOMAS P. DINAPOLI (WORKING FAMILIES)	74	
Total Votes	364	
Unrecorded	16	
45/37	-	
PUBLIC COUNTER	20	
MANUALLY COUNTED EMERGENCY	0	
ABSENTEE / MILITARY	1	
FEDERAL	0	
AFFIDAVIT	1	
Total Ballots	22	
Less - Inapplicable Federal/Special Presidential Ballots	0	
Total Applicable Ballots	22	
THOMAS P. DINAPOLI (DEMOCRATIC)	10	
PAUL RODRIGUEZ (REPUBLICAN)	8	
PAUL RODRIGUEZ (CONSERVATIVE)	1	
THOMAS P. DINAPOLI (WORKING FAMILIES)	2	
Total Votes	21	
Unrecorded	1	
16/37	·	
PUBLIC COUNTER	354	
MANUALLY COUNTED EMERGENCY	0	
ABSENTEE / MILITARY	23	
FEDERAL	0	
AFFIDAVIT	7	
Total Ballots	384	
Less - Inapplicable Federal/Special Presidential Ballots	0	
Total Applicable Ballots	384	
THOMAS P. DINAPOLI (DEMOCRATIC)	129	
PAUL RODRIGUEZ (REPUBLICAN)	213	
PAUL RODRIGUEZ (CONSERVATIVE)	16	
THOMAS P. DINAPOLI (WORKING FAMILIES)	17	
Total Votes	375	
Unrecorded	9	

### Statement and Return Report by ED/AD General Election - 11/08/2022 Queens County



PRINTED		Queens County		152 A 2 3 1 2 2 3 2 3 3 3 3 3 3 3 3 3 3 3 3 3
12/1/2022	2:25:58PM	All Parties and Independent Bodies		
2 17 12 7		State Comptroller (Citywide), vote for 1		0.000
047/37				
	PUBLIC COUNTER		468	
	MANUALLY COUNTED EMERG	ENCY	0	
	ABSENTEE / MILITARY		15	
	FEDERAL		2	
	AFFIDAVIT		1	
	Total Ballots		486	
	Less - Inapplicable Federal/Spec	ial Presidential Ballots	(2)	
	Total Applicable Ballots		484	
	THOMAS P. DINAPOLI (DEMOC	CRATIC)	176	
	PAUL RODRIGUEZ (REPUBLIC	AN)	257	
	PAUL RODRIGUEZ (CONSERVA	ATIVE)	22	
	THOMAS P. DINAPOLI (WORKI	NG FAMILIES)	22	
	UNATTRIBUTABLE WRITE-IN (\	VRITE-IN)	1	
	Total Votes		478	
	Unrecorded		6	
048/37				
	PUBLIC COUNTER		381	
	MANUALLY COUNTED EMERG	ENCY	0	
	ABSENTEE / MILITARY		19	
	FEDERAL		0	
	AFFIDAVIT		5	
	Total Ballots		405	
	Less - Inapplicable Federal/Spec	ial Presidential Ballots	0	
	Total Applicable Ballots		405	
	THOMAS P. DINAPOLI (DEMOC	CRATIC)	143	
	PAUL RODRIGUEZ (REPUBLICA		208	
	PAUL RODRIGUEZ (CONSERVA	·	14	
	THOMAS P. DINAPOLI (WORKI	·	19	
	Total Votes	110 17 timeles	384	
	Unrecorded		21	
049/37	Officeorded		21	
	PUBLIC COUNTER		200	
	MANUALLY COUNTED EMERG	ENCV	0	
	ABSENTEE / MILITARY	LINGT		
	FEDERAL		9	
	AFFIDAVIT			
	Total Ballots Less - Inapplicable Federal/Spec	ial Presidential Rallots	<b>211</b> 0	
	Less - mappilicable redetal/Spec	iai i resideritiai Daliuts	<u> </u>	

AFFIDAVIT	2
Total Ballots	211
Less - Inapplicable Federal/Special Presidential Ballots	0
Total Applicable Ballots	211
THOMAS P. DINAPOLI (DEMOCRATIC)	84
PAUL RODRIGUEZ (REPUBLICAN)	97
PAUL RODRIGUEZ (CONSERVATIVE)	10
THOMAS P. DINAPOLI (WORKING FAMILIES)	16
Total Votes	207
Unrecorded	4

### Statement and Return Report by ED/AD General Election - 11/08/2022 Queens County



## All Parties and Independent Bodies

60/37		
PUBLIC COUNTER	530	
MANUALLY COUNTED EMERGENCY	0	
ABSENTEE / MILITARY	26	
FEDERAL	0	
AFFIDAVIT	6	
Total Ballots	562	
Less - Inapplicable Federal/Special Presidential Ballots	0	
Total Applicable Ballots	562	
THOMAS P. DINAPOLI (DEMOCRATIC)	203	
PAUL RODRIGUEZ (REPUBLICAN)	284	
PAUL RODRIGUEZ (CONSERVATIVE)	18	
THOMAS P. DINAPOLI (WORKING FAMILIES)	34	
Total Votes	539	
Unrecorded	23	
1/37		
PUBLIC COUNTER	574	
MANUALLY COUNTED EMERGENCY	0	
ABSENTEE / MILITARY	33	
FEDERAL	0	
AFFIDAVIT	6	
Total Ballots	613	
Less - Inapplicable Federal/Special Presidential Ballots	0	
Total Applicable Ballots	613	
THOMAS P. DINAPOLI (DEMOCRATIC)	227	
PAUL RODRIGUEZ (REPUBLICAN)	306	
PAUL RODRIGUEZ (CONSERVATIVE)	35	
THOMAS P. DINAPOLI (WORKING FAMILIES)	27	
UNATTRIBUTABLE WRITE-IN (WRITE-IN)	1	
Total Votes	596	
Unrecorded	17	
2/37		
PUBLIC COUNTER	535	
MANUALLY COUNTED EMERGENCY	0	
ABSENTEE / MILITARY	24	
FEDERAL	3	
AFFIDAVIT	2	
Total Ballots	564	
Less - Inapplicable Federal/Special Presidential Ballots	(3)	
Total Applicable Ballots	561	
THOMAS P. DINAPOLI (DEMOCRATIC)	200	
PAUL RODRIGUEZ (REPUBLICAN)	239	
PAUL RODRIGUEZ (CONSERVATIVE)	20	
THOMAS P. DINAPOLI (WORKING FAMILIES)	78	
Total Votes	537	
Unrecorded	24	

### Statement and Return Report by ED/AD General Election - 11/08/2022 Queens County



# All Parties and Independent Bodies State Comptroller (Citywide) yets for 1

State Comptroller	(Citywide), vote for 1
-------------------	------------------------

3/37	· ·	The same of the sa
	5.10	
PUBLIC COUNTER	516	
MANUALLY COUNTED EMERGENCY	0	
ABSENTEE / MILITARY	27	
FEDERAL	2	
AFFIDAVIT	10	
Total Ballots	555	
Less - Inapplicable Federal/Special Presidential Ballots	(2)	
Total Applicable Ballots	553_	
THOMAS P. DINAPOLI (DEMOCRATIC)	203	
PAUL RODRIGUEZ (REPUBLICAN)	231	
PAUL RODRIGUEZ (CONSERVATIVE)	18	
THOMAS P. DINAPOLI (WORKING FAMILIES)	89	
Total Votes	541	
Unrecorded	12	
4/37		
PUBLIC COUNTER	408	
MANUALLY COUNTED EMERGENCY	0	
ABSENTEE / MILITARY	14	
FEDERAL	0	
AFFIDAVIT	10	
Total Ballots	432	
Less - Inapplicable Federal/Special Presidential Ballots	0	
Total Applicable Ballots	432	
THOMAS P. DINAPOLI (DEMOCRATIC)	208	
PAUL RODRIGUEZ (REPUBLICAN)	115	
PAUL RODRIGUEZ (CONSERVATIVE)	9	
THOMAS P. DINAPOLI (WORKING FAMILIES)	92	
Total Votes	424	
Unrecorded 5/37	8	
	200	
PUBLIC COUNTER	389	
MANUALLY COUNTED EMERGENCY	0	
ABSENTEE / MILITARY	13	
FEDERAL	1	
AFFIDAVIT	4	
Total Ballots	407	
Less - Inapplicable Federal/Special Presidential Ballots	(1)	
Total Applicable Ballots	406	
THOMAS P. DINAPOLI (DEMOCRATIC)	172	
PAUL RODRIGUEZ (REPUBLICAN)	132	
PAUL RODRIGUEZ (CONSERVATIVE)	9	
THOMAS P. DINAPOLI (WORKING FAMILIES)	82	
JACK LUNDQUIST (WRITE-IN)	1	
Total Votes	396	
Unrecorded	10	

### Statement and Return Report by ED/AD General Election - 11/08/2022 Queens County



# All Parties and Independent Bodies

56/37		To common or a
PUBLIC COUNTER	260	
MANUALLY COUNTED EMERGENCY	0	
ABSENTEE / MILITARY	14	
FEDERAL	0	
AFFIDAVIT	4	
Total Ballots	278	
Less - Inapplicable Federal/Special Presidential Ballots	0	
Total Applicable Ballots	278	
THOMAS P. DINAPOLI (DEMOCRATIC)	134	
PAUL RODRIGUEZ (REPUBLICAN)	73	
PAUL RODRIGUEZ (CONSERVATIVE)	8	
THOMAS P. DINAPOLI (WORKING FAMILIES)	56	
WILLIAM K. SCHMIDT (WRITE-IN)	1	
Total Votes	272	
Unrecorded	6	
57/37		
PUBLIC COUNTER	356	
MANUALLY COUNTED EMERGENCY	0	
ABSENTEE / MILITARY	13	
FEDERAL	1	
AFFIDAVIT	5	
Total Ballots	375	
Less - Inapplicable Federal/Special Presidential Ballots	(1)	
Total Applicable Ballots	374	
THOMAS P. DINAPOLI (DEMOCRATIC)	167	
PAUL RODRIGUEZ (REPUBLICAN)	89	
PAUL RODRIGUEZ (CONSERVATIVE)	7	
THOMAS P. DINAPOLI (WORKING FAMILIES)	102	
Total Votes	365	
Unrecorded	9	
58/37		
PUBLIC COUNTER	310	
MANUALLY COUNTED EMERGENCY	0	
ABSENTEE / MILITARY	9	
FEDERAL	0	
AFFIDAVIT	7	
Total Ballots	326	
Less - Inapplicable Federal/Special Presidential Ballots	0	
Total Applicable Ballots	326	
THOMAS P. DINAPOLI (DEMOCRATIC)	164	
PAUL RODRIGUEZ (REPUBLICAN)	94	
PAUL RODRIGUEZ (CONSERVATIVE)	4	
THOMAS P. DINAPOLI (WORKING FAMILIES)	54	
Total Votes	316	
Unrecorded	10	

### Statement and Return Report by ED/AD General Election - 11/08/2022 Queens County



# All Parties and Independent Bodies

59/37		
PUBLIC COUNTER	402	
MANUALLY COUNTED EMERGENCY	0	
ABSENTEE / MILITARY	21	
FEDERAL	0	
AFFIDAVIT	6	
Total Ballots	429	
Less - Inapplicable Federal/Special Presidential Ballots	0	
Total Applicable Ballots	429	
THOMAS P. DINAPOLI (DEMOCRATIC)	187	
PAUL RODRIGUEZ (REPUBLICAN)	94	
PAUL RODRIGUEZ (CONSERVATIVE)	9	
THOMAS P. DINAPOLI (WORKING FAMILIES)	127	
Total Votes	417	
Unrecorded	12	
60/37		
PUBLIC COUNTER	152	
MANUALLY COUNTED EMERGENCY	0	
ABSENTEE / MILITARY	11	
FEDERAL	0	
AFFIDAVIT	4	
Total Ballots	167	
Less - Inapplicable Federal/Special Presidential Ballots	0	
Total Applicable Ballots	167	
THOMAS P. DINAPOLI (DEMOCRATIC)	84	
PAUL RODRIGUEZ (REPUBLICAN)	30	
PAUL RODRIGUEZ (CONSERVATIVE)	2	
THOMAS P. DINAPOLI (WORKING FAMILIES)	44	
Total Votes	160	
Unrecorded	7	
61/37		
PUBLIC COUNTER	452	
MANUALLY COUNTED EMERGENCY	0	
ABSENTEE / MILITARY	17	
FEDERAL	1	
AFFIDAVIT	14	
Total Ballots	484	
Less - Inapplicable Federal/Special Presidential Ballots	(1)	
Total Applicable Ballots	483	
THOMAS P. DINAPOLI (DEMOCRATIC)	256	
PAUL RODRIGUEZ (REPUBLICAN)	85	
PAUL RODRIGUEZ (CONSERVATIVE)	5	
THOMAS P. DINAPOLI (WORKING FAMILIES)	130	
Total Votes	476	
Unrecorded	7	

### Statement and Return Report by ED/AD General Election - 11/08/2022 **Queens County**



# All Parties and Independent Bodies

062/37		
PUBLIC COUNTER	192	
MANUALLY COUNTED EMERGENCY	0	
ABSENTEE / MILITARY	10	
FEDERAL	2	
AFFIDAVIT	1	
Total Ballots	205	
Less - Inapplicable Federal/Special Presidential Ballots	(2)	
Total Applicable Ballots	203	
THOMAS P. DINAPOLI (DEMOCRATIC)	75	
PAUL RODRIGUEZ (REPUBLICAN)	70	
PAUL RODRIGUEZ (CONSERVATIVE)	11	
THOMAS P. DINAPOLI (WORKING FAMILIES)	41	
Total Votes	197	
Unrecorded	6	
63/37		
PUBLIC COUNTER	514	
MANUALLY COUNTED EMERGENCY	0	
ABSENTEE / MILITARY	23	
FEDERAL	0	
AFFIDAVIT	19	
Total Ballots	556	
Less - Inapplicable Federal/Special Presidential Ballots	0	
Total Applicable Ballots	556	
THOMAS P. DINAPOLI (DEMOCRATIC)	270	
PAUL RODRIGUEZ (REPUBLICAN)	137	
PAUL RODRIGUEZ (CONSERVATIVE)	15	
THOMAS P. DINAPOLI (WORKING FAMILIES)	125	
Total Votes	547	
Unrecorded	9	
64/37	9	
PUBLIC COUNTER	200	
MANUALLY COUNTED EMERGENCY	399	
ABSENTEE / MILITARY	24	
FEDERAL	0	
AFFIDAVIT	12	
Total Ballots	435	
Less - Inapplicable Federal/Special Presidential Ballots	0	
Total Applicable Ballots	435	
THOMAS P. DINAPOLI (DEMOCRATIC)	198	
PAUL RODRIGUEZ (REPUBLICAN)	127	
PAUL RODRIGUEZ (CONSERVATIVE)	7	
THOMAS P. DINAPOLI (WORKING FAMILIES)	95	
Total Votes	427	
Unrecorded	8	

### Statement and Return Report by ED/AD General Election - 11/08/2022 **Queens County**



# All Parties and Independent Bodies

65/37		
PUBLIC COUNTER	226	
MANUALLY COUNTED EMERGENCY	336	
ABSENTEE / MILITARY	9	
FEDERAL		
AFFIDAVIT	12	
	357	
Total Ballots Less - Inapplicable Federal/Special Presidential Ballots	0	
Total Applicable Ballots	357	
THOMAS P. DINAPOLI (DEMOCRATIC)	192	
PAUL RODRIGUEZ (REPUBLICAN)	58_	
PAUL RODRIGUEZ (CONSERVATIVE)	3	
THOMAS P. DINAPOLI (WORKING FAMILIES)	101	
Total Votes	354	
Unrecorded	3	
66/37		
PUBLIC COUNTER	356	
MANUALLY COUNTED EMERGENCY	0	
ABSENTEE / MILITARY	28	
FEDERAL	0	
AFFIDAVIT	10	
Total Ballots	394	
Less - Inapplicable Federal/Special Presidential Ballots	0	
Total Applicable Ballots	394	
THOMAS P. DINAPOLI (DEMOCRATIC)	233	
PAUL RODRIGUEZ (REPUBLICAN)	77	
PAUL RODRIGUEZ (CONSERVATIVE)	5	
THOMAS P. DINAPOLI (WORKING FAMILIES)	68	
Total Votes	383	
Unrecorded	11	
00/37		
PUBLIC COUNTER	0	
MANUALLY COUNTED EMERGENCY	0	
ABSENTEE / MILITARY	0	
FEDERAL	0	
AFFIDAVIT	0	
Total Ballots	0	
Less - Inapplicable Federal/Special Presidential Ballots	0	
Total Applicable Ballots	0	
THOMAS P. DINAPOLI (DEMOCRATIC)	0	
PAUL RODRIGUEZ (REPUBLICAN)	0	
PAUL RODRIGUEZ (CONSERVATIVE)	0	
THOMAS P. DINAPOLI (WORKING FAMILIES)	0	
Total Votes	<u> </u>	

### Statement and Return Report by ED/AD General Election - 11/08/2022 Queens County



#### All Parties and Independent Bodies

202/37	
PUBLIC COUNTER	0
MANUALLY COUNTED EMERGENCY	0
ABSENTEE / MILITARY	0
FEDERAL	0
AFFIDAVIT	0
Total Ballots	0
Less - Inapplicable Federal/Special Presidential Ballots	0
Total Applicable Ballots	0_
THOMAS P. DINAPOLI (DEMOCRATIC)	0
PAUL RODRIGUEZ (REPUBLICAN)	0
PAUL RODRIGUEZ (CONSERVATIVE)	0
THOMAS P. DINAPOLI (WORKING FAMILIES)	0
Total Votes	0
203/37 COMBINED into: 041/37	
204/37 COMBINED into: 006/37	
205/37 COMBINED into: 006/37	
206/37 COMBINED into: 045/37	
207/37 COMBINED into: 004/37	
208/37 COMBINED into: 004/37	
209/37 COMBINED into: 002/37	
210/37 COMBINED into: 006/37	
211/37 COMBINED into: 006/37	
212/37 COMBINED into: 006/37	
-	

### Statement and Return Report by ED/AD General Election - 11/08/2022 Queens County



#### All Parties and Independent Bodies

PUBLIC COUNTER MANUALLY COUNTED EMERGENCY ABSENTEE / MILITARY FEDERAL AFFIDAVIT Total Ballots Less - Inapplicable Federal/Special Presidential Ballots TOTAL Applicable Ballots THOMAS P. DINAPOLI (DEMOCRATIC) PAUL RODRIGUEZ (REPUBLICAN) PAUL RODRIGUEZ (CONSERVATIVE) THOMAS P. DINAPOLI (WORKING FAMILIES) ABRAHAM LINCOLN (WRITE-IN) TOTAL VOTES Unrecorded  PUBLIC COUNTER MANUALLY COUNTED EMERGENCY ABSENTEE / MILITARY FEDERAL AFFIDAVIT Total Ballots Less - Inapplicable Federal/Special Presidential Ballots Total Applicable Ballots	387 0 13 0 7 407 0 407 230 64 6
ABSENTEE / MILITARY FEDERAL AFFIDAVIT Total Ballots Less - Inapplicable Federal/Special Presidential Ballots Total Applicable Ballots THOMAS P. DINAPOLI (DEMOCRATIC) PAUL RODRIGUEZ (REPUBLICAN) PAUL RODRIGUEZ (CONSERVATIVE) THOMAS P. DINAPOLI (WORKING FAMILIES) ABRAHAM LINCOLN (WRITE-IN) Total Votes Unrecorded  PUBLIC COUNTER MANUALLY COUNTED EMERGENCY ABSENTEE / MILITARY FEDERAL AFFIDAVIT Total Ballots Less - Inapplicable Federal/Special Presidential Ballots	13 0 7 407 0 407 230 64
FEDERAL AFFIDAVIT Total Ballots Less - Inapplicable Federal/Special Presidential Ballots Total Applicable Ballots THOMAS P. DINAPOLI (DEMOCRATIC) PAUL RODRIGUEZ (REPUBLICAN) PAUL RODRIGUEZ (CONSERVATIVE) THOMAS P. DINAPOLI (WORKING FAMILIES) ABRAHAM LINCOLN (WRITE-IN) Total Votes Unrecorded  PUBLIC COUNTER MANUALLY COUNTED EMERGENCY ABSENTEE / MILITARY FEDERAL AFFIDAVIT Total Ballots Less - Inapplicable Federal/Special Presidential Ballots	0 7 407 0 407 230 64
AFFIDAVIT  Total Ballots Less - Inapplicable Federal/Special Presidential Ballots  Total Applicable Ballots  THOMAS P. DINAPOLI (DEMOCRATIC) PAUL RODRIGUEZ (REPUBLICAN) PAUL RODRIGUEZ (CONSERVATIVE) THOMAS P. DINAPOLI (WORKING FAMILIES)  ABRAHAM LINCOLN (WRITE-IN)  Total Votes  Unrecorded  PUBLIC COUNTER  MANUALLY COUNTED EMERGENCY  ABSENTEE / MILITARY FEDERAL  AFFIDAVIT  Total Ballots  Less - Inapplicable Federal/Special Presidential Ballots	7 407 0 407 230 64 6
Total Ballots Less - Inapplicable Federal/Special Presidential Ballots Total Applicable Ballots THOMAS P. DINAPOLI (DEMOCRATIC) PAUL RODRIGUEZ (REPUBLICAN) PAUL RODRIGUEZ (CONSERVATIVE) THOMAS P. DINAPOLI (WORKING FAMILIES) ABRAHAM LINCOLN (WRITE-IN) Total Votes Unrecorded  PUBLIC COUNTER MANUALLY COUNTED EMERGENCY ABSENTEE / MILITARY FEDERAL AFFIDAVIT Total Ballots Less - Inapplicable Federal/Special Presidential Ballots	407 0 407 230 64 6
Less - Inapplicable Federal/Special Presidential Ballots  Total Applicable Ballots  THOMAS P. DINAPOLI (DEMOCRATIC)  PAUL RODRIGUEZ (REPUBLICAN)  PAUL RODRIGUEZ (CONSERVATIVE)  THOMAS P. DINAPOLI (WORKING FAMILIES)  ABRAHAM LINCOLN (WRITE-IN)  Total Votes  Unrecorded  PUBLIC COUNTER  MANUALLY COUNTED EMERGENCY  ABSENTEE / MILITARY  FEDERAL  AFFIDAVIT  Total Ballots  Less - Inapplicable Federal/Special Presidential Ballots	0 <b>407</b> 230 64 6
Total Applicable Ballots THOMAS P. DINAPOLI (DEMOCRATIC) PAUL RODRIGUEZ (REPUBLICAN) PAUL RODRIGUEZ (CONSERVATIVE) THOMAS P. DINAPOLI (WORKING FAMILIES) ABRAHAM LINCOLN (WRITE-IN) Total Votes Unrecorded  PUBLIC COUNTER MANUALLY COUNTED EMERGENCY ABSENTEE / MILITARY FEDERAL AFFIDAVIT Total Ballots Less - Inapplicable Federal/Special Presidential Ballots	407 230 64 6
THOMAS P. DINAPOLI (DEMOCRATIC) PAUL RODRIGUEZ (REPUBLICAN) PAUL RODRIGUEZ (CONSERVATIVE) THOMAS P. DINAPOLI (WORKING FAMILIES) ABRAHAM LINCOLN (WRITE-IN) Total Votes Unrecorded  PUBLIC COUNTER MANUALLY COUNTED EMERGENCY ABSENTEE / MILITARY FEDERAL AFFIDAVIT Total Ballots Less - Inapplicable Federal/Special Presidential Ballots	230 64 6
PAUL RODRIGUEZ (REPUBLICAN) PAUL RODRIGUEZ (CONSERVATIVE) THOMAS P. DINAPOLI (WORKING FAMILIES) ABRAHAM LINCOLN (WRITE-IN) Total Votes Unrecorded  PUBLIC COUNTER MANUALLY COUNTED EMERGENCY ABSENTEE / MILITARY FEDERAL AFFIDAVIT Total Ballots Less - Inapplicable Federal/Special Presidential Ballots	64
PAUL RODRIGUEZ (CONSERVATIVE) THOMAS P. DINAPOLI (WORKING FAMILIES) ABRAHAM LINCOLN (WRITE-IN) Total Votes Unrecorded  PUBLIC COUNTER MANUALLY COUNTED EMERGENCY ABSENTEE / MILITARY FEDERAL AFFIDAVIT Total Ballots Less - Inapplicable Federal/Special Presidential Ballots	6
THOMAS P. DINAPOLI (WORKING FAMILIES)  ABRAHAM LINCOLN (WRITE-IN)  Total Votes  Unrecorded  PUBLIC COUNTER  MANUALLY COUNTED EMERGENCY  ABSENTEE / MILITARY  FEDERAL  AFFIDAVIT  Total Ballots  Less - Inapplicable Federal/Special Presidential Ballots	
ABRAHAM LINCOLN (WRITE-IN)  Total Votes  Unrecorded  PUBLIC COUNTER  MANUALLY COUNTED EMERGENCY  ABSENTEE / MILITARY  FEDERAL  AFFIDAVIT  Total Ballots  Less - Inapplicable Federal/Special Presidential Ballots	94
Total Votes Unrecorded  PUBLIC COUNTER  MANUALLY COUNTED EMERGENCY  ABSENTEE / MILITARY  FEDERAL  AFFIDAVIT  Total Ballots  Less - Inapplicable Federal/Special Presidential Ballots	
PUBLIC COUNTER MANUALLY COUNTED EMERGENCY ABSENTEE / MILITARY FEDERAL AFFIDAVIT Total Ballots Less - Inapplicable Federal/Special Presidential Ballots	1
PUBLIC COUNTER  MANUALLY COUNTED EMERGENCY  ABSENTEE / MILITARY  FEDERAL  AFFIDAVIT  Total Ballots  Less - Inapplicable Federal/Special Presidential Ballots	395
MANUALLY COUNTED EMERGENCY ABSENTEE / MILITARY FEDERAL AFFIDAVIT Total Ballots Less - Inapplicable Federal/Special Presidential Ballots	12
MANUALLY COUNTED EMERGENCY ABSENTEE / MILITARY FEDERAL AFFIDAVIT Total Ballots Less - Inapplicable Federal/Special Presidential Ballots	
ABSENTEE / MILITARY FEDERAL AFFIDAVIT Total Ballots Less - Inapplicable Federal/Special Presidential Ballots	351
FEDERAL AFFIDAVIT Total Ballots Less - Inapplicable Federal/Special Presidential Ballots	0
AFFIDAVIT  Total Ballots  Less - Inapplicable Federal/Special Presidential Ballots	16
Total Ballots Less - Inapplicable Federal/Special Presidential Ballots	1
Less - Inapplicable Federal/Special Presidential Ballots	9
·	377
Total Applicable Ballots	(1)
	376
THOMAS P. DINAPOLI (DEMOCRATIC)	188
PAUL RODRIGUEZ (REPUBLICAN)	76
PAUL RODRIGUEZ (CONSERVATIVE)	
THOMAS P. DINAPOLI (WORKING FAMILIES)	11
Total Votes	11 85
Unrecorded	

### Statement and Return Report by ED/AD General Election - 11/08/2022 Queens County



#### All Parties and Independent Bodies

State Comptroller (Citywide), vote to	<u> </u>	ON THE PARTY OF TH
3/38		
PUBLIC COUNTER	285	
MANUALLY COUNTED EMERGENCY	0	
ABSENTEE / MILITARY	18	
FEDERAL	1	
AFFIDAVIT	13	
Total Ballots	317	
Less - Inapplicable Federal/Special Presidential Ballots	(1)	
Total Applicable Ballots	316	
THOMAS P. DINAPOLI (DEMOCRATIC)	181	
PAUL RODRIGUEZ (REPUBLICAN)	43	
PAUL RODRIGUEZ (CONSERVATIVE)	5	
THOMAS P. DINAPOLI (WORKING FAMILIES)	81	
KANYE WEST (WRITE-IN)	1	
UNATTRIBUTABLE WRITE-IN (WRITE-IN)	1	
Total Votes	312	
Unrecorded	4	
N/38		
PUBLIC COUNTER	366	
MANUALLY COUNTED EMERGENCY	0	
ABSENTEE / MILITARY	22	
FEDERAL	1	
AFFIDAVIT	8	
Total Ballots	397	
Less - Inapplicable Federal/Special Presidential Ballots	(1)	
Total Applicable Ballots	396	
THOMAS P. DINAPOLI (DEMOCRATIC)	252	
PAUL RODRIGUEZ (REPUBLICAN)	52	
PAUL RODRIGUEZ (CONSERVATIVE)	7	
THOMAS P. DINAPOLI (WORKING FAMILIES)	71	
UNCOUNTED WRITE-IN PER STATUTE (WRITE-IN)	1	
WILLIAM K. SCHMIDT (WRITE-IN)	1	
Total Votes	384	
Unrecorded	12	

### Statement and Return Report by ED/AD General Election - 11/08/2022 Queens County



#### All Parties and Independent Bodies

38	
PUBLIC COUNTER	142
MANUALLY COUNTED EMERGENCY	0
ABSENTEE / MILITARY	7
FEDERAL	1
AFFIDAVIT	5
Total Ballots	155
Less - Inapplicable Federal/Special Presidential Ballots	(1)
Total Applicable Ballots	154
THOMAS P. DINAPOLI (DEMOCRATIC)	63
PAUL RODRIGUEZ (REPUBLICAN)	39
PAUL RODRIGUEZ (CONSERVATIVE)	2
THOMAS P. DINAPOLI (WORKING FAMILIES)	42
RICHARD D. WOLFF (WRITE-IN)	1
Total Votes	147
Unrecorded	7
8	
PUBLIC COUNTER	469
MANUALLY COUNTED EMERGENCY	0
ABSENTEE / MILITARY	16
FEDERAL	2
AFFIDAVIT	4
Total Ballots	491
Less - Inapplicable Federal/Special Presidential Ballots	(2)
Total Applicable Ballots	489
THOMAS P. DINAPOLI (DEMOCRATIC)	236
PAUL RODRIGUEZ (REPUBLICAN)	123
PAUL RODRIGUEZ (CONSERVATIVE)	7
THOMAS P. DINAPOLI (WORKING FAMILIES)	108
GENE DINAPOLI (WRITE-IN)	1
UNATTRIBUTABLE WRITE-IN (WRITE-IN)	1
Total Votes	476
Unrecorded	13

## Statement and Return Report by ED/AD General Election - 11/08/2022 Queens County



**All Parties and Independent Bodies** State Comptroller (Citywide), vote for 1

State Comptioner (Citywide), vote it	<del>* '</del>	- Common
07/38		
PUBLIC COUNTER	509	
MANUALLY COUNTED EMERGENCY	0	
ABSENTEE / MILITARY	17	
FEDERAL	0	
AFFIDAVIT	9	
Total Ballots	535	
Less - Inapplicable Federal/Special Presidential Ballots	0	
Total Applicable Ballots	535	
THOMAS P. DINAPOLI (DEMOCRATIC)	304	
PAUL RODRIGUEZ (REPUBLICAN)	111	
PAUL RODRIGUEZ (CONSERVATIVE)	6	
THOMAS P. DINAPOLI (WORKING FAMILIES)	99	
Total Votes	520	
Unrecorded	15	
8/38		
PUBLIC COUNTER	0	
MANUALLY COUNTED EMERGENCY	0	
ABSENTEE / MILITARY	0	
FEDERAL	0	
AFFIDAVIT	0	
Total Ballots	0	
Less - Inapplicable Federal/Special Presidential Ballots	0	
Total Applicable Ballots	0	
THOMAS P. DINAPOLI (DEMOCRATIC)	0	
PAUL RODRIGUEZ (REPUBLICAN)	0	
PAUL RODRIGUEZ (CONSERVATIVE)	0	
THOMAS P. DINAPOLI (WORKING FAMILIES)	0	
Total Votes	0	
9/38	<u> </u>	
	EEO	
PUBLIC COUNTER  MANUALLY COUNTED EMERGENCY	558	
ABSENTEE / MILITARY	43	
FEDERAL	<u></u>	
AFFIDAVIT	11	
	613	
Total Ballots Less - Inapplicable Federal/Special Presidential Ballots	(1)	
·	612	
Total Applicable Ballots		
THOMAS P. DINAPOLI (DEMOCRATIC)	256	
PAUL RODRIGUEZ (REPUBLICAN)	273	
PAUL RODRIGUEZ (CONSERVATIVE)	28	
THOMAS P. DINAPOLI (WORKING FAMILIES)	40	
Total Votes	597	
Unrecorded	15	

### Statement and Return Report by ED/AD General Election - 11/08/2022 Queens County



#### All Parties and Independent Bodies

)/38	
PUBLIC COUNTER	424
MANUALLY COUNTED EMERGENCY	0
ABSENTEE / MILITARY	21
FEDERAL	0
AFFIDAVIT	10
Total Ballots	455
Less - Inapplicable Federal/Special Presidential Ballots	0
Total Applicable Ballots	455
THOMAS P. DINAPOLI (DEMOCRATIC)	196
PAUL RODRIGUEZ (REPUBLICAN)	188
PAUL RODRIGUEZ (CONSERVATIVE)	10
THOMAS P. DINAPOLI (WORKING FAMILIES)	43
Total Votes	437
Unrecorded	18
38	
PUBLIC COUNTER	577
MANUALLY COUNTED EMERGENCY	0
ABSENTEE / MILITARY	41
FEDERAL	0
AFFIDAVIT	8
Total Ballots	626
Less - Inapplicable Federal/Special Presidential Ballots	0
Total Applicable Ballots	626
THOMAS P. DINAPOLI (DEMOCRATIC)	261
PAUL RODRIGUEZ (REPUBLICAN)	267
PAUL RODRIGUEZ (CONSERVATIVE)	32
THOMAS P. DINAPOLI (WORKING FAMILIES)	52
THOMAS C. MAURER (WRITE-IN)	1
Total Votes	613
Unrecorded	13

### Statement and Return Report by ED/AD General Election - 11/08/2022 Queens County



#### All Parties and Independent Bodies

2/38	
PUBLIC COUNTER	513
MANUALLY COUNTED EMERGENCY	0
ABSENTEE / MILITARY	20
FEDERAL	0
AFFIDAVIT	5
Total Ballots	538
Less - Inapplicable Federal/Special Presidential Ballots	0
Total Applicable Ballots	538
THOMAS P. DINAPOLI (DEMOCRATIC)	217
PAUL RODRIGUEZ (REPUBLICAN)	257
PAUL RODRIGUEZ (CONSERVATIVE)	24
THOMAS P. DINAPOLI (WORKING FAMILIES)	33
UNATTRIBUTABLE WRITE-IN (WRITE-IN)	1
Total Votes	532
Unrecorded	6
38	
PUBLIC COUNTER	421
MANUALLY COUNTED EMERGENCY	0
ABSENTEE / MILITARY	18
FEDERAL	0
AFFIDAVIT	3
Total Ballots	442
Less - Inapplicable Federal/Special Presidential Ballots	0
Total Applicable Ballots	442
THOMAS P. DINAPOLI (DEMOCRATIC)	143
PAUL RODRIGUEZ (REPUBLICAN)	231
PAUL RODRIGUEZ (CONSERVATIVE)	21
THOMAS P. DINAPOLI (WORKING FAMILIES)	29
UNCOUNTED WRITE-IN PER STATUTE (WRITE-IN)	1
Total Votes	425
Unrecorded	17

### Statement and Return Report by ED/AD General Election - 11/08/2022 **Queens County**



# All Parties and Independent Bodies

<u>'</u>	- Common -
693_	
260	
353	
22	
37	
672	
21	
678	
0	
27	
1	
7	
712	
247	
<u> </u>	
24	
67	
0	
3	
0	
1	
71	
<u>71</u>	
38	
25	
4	
3	
	633 0 52 1 8 694 (1) 693 260 353 22 37 672 21 678 0 27 1 7 713 (1) 712 247 381 37 22 1 688 24 67 67 7 713 (1) 714 247 381 37 22 1 381 37 22 1 381 37 22 47 381 381 381 381 381 381 381 381

## Statement and Return Report by ED/AD General Election - 11/08/2022 Queens County



## All Parties and Independent Bodies

17/38		
PUBLIC COUNTER	598	
MANUALLY COUNTED EMERGENCY	0	
ABSENTEE / MILITARY	35	
FEDERAL	4	
AFFIDAVIT	4	
Total Ballots	641	
Less - Inapplicable Federal/Special Presidential Ballots	(4)	
Total Applicable Ballots	637	
THOMAS P. DINAPOLI (DEMOCRATIC)	259	
PAUL RODRIGUEZ (REPUBLICAN)	302	
PAUL RODRIGUEZ (CONSERVATIVE)	24	
THOMAS P. DINAPOLI (WORKING FAMILIES)	36	
	621	
Total Votes		
Unrecorded	16	
18/38		
PUBLIC COUNTER	287	
MANUALLY COUNTED EMERGENCY	0	
ABSENTEE / MILITARY	6	
FEDERAL	0	
AFFIDAVIT	0	
Total Ballots	293	
Less - Inapplicable Federal/Special Presidential Ballots	0	
Total Applicable Ballots	293	
THOMAS P. DINAPOLI (DEMOCRATIC)	161	
PAUL RODRIGUEZ (REPUBLICAN)	96	
PAUL RODRIGUEZ (CONSERVATIVE)	12	
THOMAS P. DINAPOLI (WORKING FAMILIES)	14	
Total Votes	283	
Unrecorded	10	
19/38		
PUBLIC COUNTER	325	
MANUALLY COUNTED EMERGENCY	0	
ABSENTEE / MILITARY	21	
FEDERAL	0	
AFFIDAVIT	0	
Total Ballots	346	
Less - Inapplicable Federal/Special Presidential Ballots	0	
Total Applicable Ballots	346	
THOMAS P. DINAPOLI (DEMOCRATIC)	187	
PAUL RODRIGUEZ (REPUBLICAN)	112	
	112	
PAUL RODRIGUEZ (CONSERVATIVE) THOMAS B. DINAPOLL (MORKING FAMILIES)		
THOMAS P. DINAPOLI (WORKING FAMILIES)	21	
Total Votes Unrecorded		

## Statement and Return Report by ED/AD General Election - 11/08/2022 Queens County



### All Parties and Independent Bodies

020/38	
PUBLIC COUNTER	494
MANUALLY COUNTED EMERGENCY	0
ABSENTEE / MILITARY	28
FEDERAL	0
AFFIDAVIT	3
Total Ballots	525
Less - Inapplicable Federal/Special Presidential Ballots	0
Total Applicable Ballots	525
THOMAS P. DINAPOLI (DEMOCRATIC)	278
PAUL RODRIGUEZ (REPUBLICAN)	174
PAUL RODRIGUEZ (CONSERVATIVE)	26
THOMAS P. DINAPOLI (WORKING FAMILIES)	35
Total Votes	513
Unrecorded	12
21/38	
PUBLIC COUNTER	318
MANUALLY COUNTED EMERGENCY	0
ABSENTEE / MILITARY	28
FEDERAL	0
AFFIDAVIT	6
Total Ballots	352
Less - Inapplicable Federal/Special Presidential Ballots	0
Total Applicable Ballots	352
THOMAS P. DINAPOLI (DEMOCRATIC)	174
PAUL RODRIGUEZ (REPUBLICAN)	122
PAUL RODRIGUEZ (CONSERVATIVE)	11
THOMAS P. DINAPOLI (WORKING FAMILIES)	25
KIMBERLEY W FOGAL (WRITE-IN)	1
LINDA HERRICK (WRITE-IN)	1
Total Votes	334
Unrecorded	18

### Statement and Return Report by ED/AD General Election - 11/08/2022 Queens County



State Comptroller (Citywide), vote to	/I I	National State of the State of
2/38		
PUBLIC COUNTER	336	
MANUALLY COUNTED EMERGENCY	0	
ABSENTEE / MILITARY	8	
FEDERAL	0	
AFFIDAVIT	7	
Total Ballots	351	
Less - Inapplicable Federal/Special Presidential Ballots	0	
Total Applicable Ballots	351	
THOMAS P. DINAPOLI (DEMOCRATIC)	206	
PAUL RODRIGUEZ (REPUBLICAN)	99	
PAUL RODRIGUEZ (CONSERVATIVE)	10	
THOMAS P. DINAPOLI (WORKING FAMILIES)	22	
Total Votes	337	
Unrecorded	14	
3/38	··	
PUBLIC COUNTER	408	
MANUALLY COUNTED EMERGENCY	0	
ABSENTEE / MILITARY	24	
FEDERAL	0	
AFFIDAVIT	4	
Total Ballots	436	
Less - Inapplicable Federal/Special Presidential Ballots	0	
Total Applicable Ballots	436	
THOMAS P. DINAPOLI (DEMOCRATIC)	249	
PAUL RODRIGUEZ (REPUBLICAN)	132	
PAUL RODRIGUEZ (CONSERVATIVE)	14	
THOMAS P. DINAPOLI (WORKING FAMILIES)	33	
Total Votes	428	
Unrecorded	8	
W38	<u> </u>	
PUBLIC COUNTER	337	
MANUALLY COUNTED EMERGENCY	0	
ABSENTEE / MILITARY	21	
FEDERAL	0	
AFFIDAVIT	1	
Total Ballots	359	
Less - Inapplicable Federal/Special Presidential Ballots	0	
Total Applicable Ballots	359	
THOMAS P. DINAPOLI (DEMOCRATIC)	187	
PAUL RODRIGUEZ (REPUBLICAN)	137	
PAUL RODRIGUEZ (CONSERVATIVE)	8	
THOMAS P. DINAPOLI (WORKING FAMILIES)	17	
UNCOUNTED WRITE-IN PER STATUTE (WRITE-IN)	<u></u>	
Total Votes	350	
Unrecorded	9	

## Statement and Return Report by ED/AD General Election - 11/08/2022 Queens County



State Comptroller (Citywide), Vote		The same of the sa
25/38		
PUBLIC COUNTER	173	
MANUALLY COUNTED EMERGENCY	0	
ABSENTEE / MILITARY	12	
FEDERAL	0	
AFFIDAVIT	3	
Total Ballots	188	
Less - Inapplicable Federal/Special Presidential Ballots	0	
Total Applicable Ballots	188	
THOMAS P. DINAPOLI (DEMOCRATIC)	126	
PAUL RODRIGUEZ (REPUBLICAN)	41	
PAUL RODRIGUEZ (CONSERVATIVE)	3	
THOMAS P. DINAPOLI (WORKING FAMILIES)	11	
Total Votes	181	
Unrecorded	7	
26/38		
PUBLIC COUNTER	338	
MANUALLY COUNTED EMERGENCY	0	
ABSENTEE / MILITARY	8	
FEDERAL	2	
AFFIDAVIT	3	
Total Ballots	351	
Less - Inapplicable Federal/Special Presidential Ballots	(2)	
Total Applicable Ballots	349	
THOMAS P. DINAPOLI (DEMOCRATIC)	184	
PAUL RODRIGUEZ (REPUBLICAN)	111	
PAUL RODRIGUEZ (CONSERVATIVE)	12	
THOMAS P. DINAPOLI (WORKING FAMILIES)	26	
Total Votes	333	
Unrecorded	16	
27/38	· ·	
PUBLIC COUNTER	232	
MANUALLY COUNTED EMERGENCY	0	
ABSENTEE / MILITARY	20	
FEDERAL	0	
AFFIDAVIT	4	
Total Ballots	256	
Less - Inapplicable Federal/Special Presidential Ballots	0	
Total Applicable Ballots	256	
THOMAS P. DINAPOLI (DEMOCRATIC)	129	
PAUL RODRIGUEZ (REPUBLICAN)	102	
PAUL RODRIGUEZ (CONSERVATIVE)	8	
THOMAS P. DINAPOLI (WORKING FAMILIES)	5	
Total Votes	244	
Unrecorded	12	

## Statement and Return Report by ED/AD General Election - 11/08/2022 Queens County



#### **All Parties and Independent Bodies**

3/38	
PUBLIC COUNTER	357
MANUALLY COUNTED EMERGENCY	0
ABSENTEE / MILITARY	23
FEDERAL	2
AFFIDAVIT	1
Total Ballots	383
Less - Inapplicable Federal/Special Presidential Ballots	(2)
Total Applicable Ballots	381
THOMAS P. DINAPOLI (DEMOCRATIC)	215
PAUL RODRIGUEZ (REPUBLICAN)	109
PAUL RODRIGUEZ (CONSERVATIVE)	9
THOMAS P. DINAPOLI (WORKING FAMILIES)	28
UNATTRIBUTABLE WRITE-IN (WRITE-IN)	1
Total Votes	362
Unrecorded	19
38	
PUBLIC COUNTER	273
MANUALLY COUNTED EMERGENCY	0
ABSENTEE / MILITARY	7
FEDERAL	0
AFFIDAVIT	2
Total Ballots	282
Less - Inapplicable Federal/Special Presidential Ballots	0
Total Applicable Ballots	282
THOMAS P. DINAPOLI (DEMOCRATIC)	171
PAUL RODRIGUEZ (REPUBLICAN)	84
PAUL RODRIGUEZ (CONSERVATIVE)	8
THOMAS P. DINAPOLI (WORKING FAMILIES)	5
WILLIAM K. SCHMIDT (WRITE-IN)	1
Total Votes	269
Unrecorded	13

## Statement and Return Report by ED/AD General Election - 11/08/2022 Queens County



State Comptroller (Citywide), vote for	or 1	DA OR WAR
30/38		
PUBLIC COUNTER	298	
MANUALLY COUNTED EMERGENCY	0	
ABSENTEE / MILITARY	32	
FEDERAL	1	
AFFIDAVIT	3	
Total Ballots	334	
Less - Inapplicable Federal/Special Presidential Ballots	(1)	
Total Applicable Ballots	333	
THOMAS P. DINAPOLI (DEMOCRATIC)	191	
PAUL RODRIGUEZ (REPUBLICAN)	92	
PAUL RODRIGUEZ (CONSERVATIVE)	10	
THOMAS P. DINAPOLI (WORKING FAMILIES)	30	
Total Votes	323	
Unrecorded	10	
31/38		
PUBLIC COUNTER	170	
MANUALLY COUNTED EMERGENCY	0	
ABSENTEE / MILITARY	20	
FEDERAL	0	
AFFIDAVIT	0	
Total Ballots	190	
Less - Inapplicable Federal/Special Presidential Ballots	0	
Total Applicable Ballots	190	
THOMAS P. DINAPOLI (DEMOCRATIC)	97	
PAUL RODRIGUEZ (REPUBLICAN)	69	
PAUL RODRIGUEZ (CONSERVATIVE)	8	
THOMAS P. DINAPOLI (WORKING FAMILIES)	6	
Total Votes	180	
Unrecorded	10	
32/38		
PUBLIC COUNTER	421	
MANUALLY COUNTED EMERGENCY	0	
ABSENTEE / MILITARY	32	
FEDERAL	0	
AFFIDAVIT	3	
Total Ballots	456	
Less - Inapplicable Federal/Special Presidential Ballots	0	
Total Applicable Ballots	456	
THOMAS P. DINAPOLI (DEMOCRATIC)	265	
PAUL RODRIGUEZ (REPUBLICAN)	135	
PAUL RODRIGUEZ (CONSERVATIVE)	17	
THOMAS P. DINAPOLI (WORKING FAMILIES)	19	
UNATTRIBUTABLE WRITE-IN (WRITE-IN)	1	
Total Votes	437	
Unrecorded	19	

### Statement and Return Report by ED/AD General Election - 11/08/2022 Queens County



State Comptioner (Citywide), vote in		The comments of the contract o
033/38		
PUBLIC COUNTER	431	
MANUALLY COUNTED EMERGENCY	0	
ABSENTEE / MILITARY	21	
FEDERAL	0	
AFFIDAVIT	9	
Total Ballots	461	
Less - Inapplicable Federal/Special Presidential Ballots	0	
Total Applicable Ballots	461	
THOMAS P. DINAPOLI (DEMOCRATIC)	263	
PAUL RODRIGUEZ (REPUBLICAN)	149	
PAUL RODRIGUEZ (CONSERVATIVE)	12	
THOMAS P. DINAPOLI (WORKING FAMILIES)	12	
Total Votes	436	
Unrecorded	25	
034/38		
PUBLIC COUNTER	351	
MANUALLY COUNTED EMERGENCY	0	
ABSENTEE / MILITARY	21	
FEDERAL	4	
AFFIDAVIT	4	
Total Ballots	380	
Less - Inapplicable Federal/Special Presidential Ballots	(4)	
Total Applicable Ballots	376	
THOMAS P. DINAPOLI (DEMOCRATIC)	209	
PAUL RODRIGUEZ (REPUBLICAN)	121	
PAUL RODRIGUEZ (CONSERVATIVE)	16	
THOMAS P. DINAPOLI (WORKING FAMILIES)	20	
Total Votes	366	
Unrecorded	10	
35/38		
PUBLIC COUNTER	352	
MANUALLY COUNTED EMERGENCY	0	
ABSENTEE / MILITARY	32	
FEDERAL	2	
AFFIDAVIT	3	
Total Ballots	389	
Less - Inapplicable Federal/Special Presidential Ballots	(2)	
Total Applicable Ballots	387	
THOMAS P. DINAPOLI (DEMOCRATIC)	235	
PAUL RODRIGUEZ (REPUBLICAN)	113	
PAUL RODRIGUEZ (CONSERVATIVE)	12	
THOMAS P. DINAPOLI (WORKING FAMILIES)	15	
Total Votes	375	
Unrecorded	12	

## Statement and Return Report by ED/AD General Election - 11/08/2022 Queens County



## All Parties and Independent Bodies

State Comptroller	(Citywide)	), vote for 1
-------------------	------------	---------------

36/38		
PUBLIC COUNTER	293	
MANUALLY COUNTED EMERGENCY	0	
ABSENTEE / MILITARY	20	
FEDERAL	0	
AFFIDAVIT	3	
Total Ballots	316	
Less - Inapplicable Federal/Special Presidential Ballots	0	
Total Applicable Ballots	316	
THOMAS P. DINAPOLI (DEMOCRATIC)	205	
PAUL RODRIGUEZ (REPUBLICAN)	66	
PAUL RODRIGUEZ (CONSERVATIVE)	7	
THOMAS P. DINAPOLI (WORKING FAMILIES)	14	
UNATTRIBUTABLE WRITE-IN (WRITE-IN)	2	
Total Votes	294	
Unrecorded	22	
7/38		
PUBLIC COUNTER	329	
MANUALLY COUNTED EMERGENCY	0	
ABSENTEE / MILITARY	25	
FEDERAL	0	
AFFIDAVIT	3	
Total Ballots	357	
Less - Inapplicable Federal/Special Presidential Ballots	0	
Total Applicable Ballots	357	
1.7		
THOMAS P. DINAPOLI (DEMOCRATIC)	224	
PAUL RODRIGUEZ (REPUBLICAN)	97	
PAUL RODRIGUEZ (CONSERVATIVE)	5	
THOMAS P. DINAPOLI (WORKING FAMILIES)	15	
Total Votes	341	
Unrecorded	16	
8/38		
PUBLIC COUNTER	206	
MANUALLY COUNTED EMERGENCY	0	
ABSENTEE / MILITARY	8	
FEDERAL	0	
AFFIDAVIT	3	
Total Ballots	217	
Less - Inapplicable Federal/Special Presidential Ballots	0	
Total Applicable Ballots	217	
THOMAS P. DINAPOLI (DEMOCRATIC)	123	
PAUL RODRIGUEZ (REPUBLICAN)	73	
PAUL RODRIGUEZ (CONSERVATIVE)	6_	
THOMAS P. DINAPOLI (WORKING FAMILIES)	6_	
Total Votes	208	
Unrecorded	9	

THOMAS P. DINAPOLI (WORKING FAMILIES)

**Total Votes** 

Unrecorded

## Statement and Return Report by ED/AD General Election - 11/08/2022 Queens County



		ns County	
12/1/202		Independent Bodies er (Citywide), vote for 1	TO OF MENTAL
039/38		(Onlywide), voice for 1	~amm
	PUBLIC COUNTER	238	
	MANUALLY COUNTED EMERGENCY	0	
	ABSENTEE / MILITARY	16	
	FEDERAL	0	
	AFFIDAVIT	0	
	Total Ballots	254	
	Less - Inapplicable Federal/Special Presidential Ballots	0	
	Total Applicable Ballots	254	
	THOMAS P. DINAPOLI (DEMOCRATIC)	125	
	PAUL RODRIGUEZ (REPUBLICAN)	102	
	PAUL RODRIGUEZ (CONSERVATIVE)	8	
	THOMAS P. DINAPOLI (WORKING FAMILIES)	8	
	Total Votes	243	
	Unrecorded	11	
040/38	3		
	PUBLIC COUNTER	158	
	MANUALLY COUNTED EMERGENCY	0	
	ABSENTEE / MILITARY	3	
	FEDERAL	1	
	AFFIDAVIT	6	
	Total Ballots	168	
	Less - Inapplicable Federal/Special Presidential Ballots	(1)	
	Total Applicable Ballots	167	
	THOMAS P. DINAPOLI (DEMOCRATIC)	96	
	PAUL RODRIGUEZ (REPUBLICAN)	55	
	PAUL RODRIGUEZ (CONSERVATIVE)	3	
	THOMAS P. DINAPOLI (WORKING FAMILIES)	4	
	Total Votes	158	
	Unrecorded	9	
041/38	3		
	PUBLIC COUNTER	174	
	MANUALLY COUNTED EMERGENCY	0	
	ABSENTEE / MILITARY	6	
	FEDERAL	0	
	AFFIDAVIT	4	
	Total Ballots	184	
	Less - Inapplicable Federal/Special Presidential Ballots	0	
	Total Applicable Ballots	184	
	THOMAS P. DINAPOLI (DEMOCRATIC)	91	
	PAUL RODRIGUEZ (REPUBLICAN)	78	
	PAUL RODRIGUEZ (CONSERVATIVE)	4	
	THOMAS D. DINADOLL (MODICING FAMILIES)		

6

5

179

## Statement and Return Report by ED/AD General Election - 11/08/2022 **Queens County**



## All Parties and Independent Bodies

8	
PUBLIC COUNTER	110_
MANUALLY COUNTED EMERGENCY	0
ABSENTEE / MILITARY	3
FEDERAL	0
AFFIDAVIT	3
Total Ballots	116
Less - Inapplicable Federal/Special Presidential Ballots	0
Total Applicable Ballots	116
THOMAS P. DINAPOLI (DEMOCRATIC)	63
PAUL RODRIGUEZ (REPUBLICAN)	42
PAUL RODRIGUEZ (CONSERVATIVE)	4
THOMAS P. DINAPOLI (WORKING FAMILIES)	4
Total Votes	113
Unrecorded	3
8	
PUBLIC COUNTER	10
MANUALLY COUNTED EMERGENCY	0
ABSENTEE / MILITARY	0
FEDERAL	0
AFFIDAVIT	0
Total Ballots	10
Less - Inapplicable Federal/Special Presidential Ballots	0
Total Applicable Ballots	10
THOMAS P. DINAPOLI (DEMOCRATIC)	6
PAUL RODRIGUEZ (REPUBLICAN)	3
PAUL RODRIGUEZ (CONSERVATIVE)	0
THOMAS P. DINAPOLI (WORKING FAMILIES)	<u> </u>
Total Votes	10
	10
8	
PUBLIC COUNTER	81
MANUALLY COUNTED EMERGENCY	0
ABSENTEE / MILITARY	2
FEDERAL	0
AFFIDAVIT	1
Total Ballots	<b>84</b> 0
Less - Inapplicable Federal/Special Presidential Ballots	<u> </u>
Total Applicable Ballots	84
THOMAS P. DINAPOLI (DEMOCRATIC)	42
PAUL RODRIGUEZ (REPUBLICAN)	32
PAUL RODRIGUEZ (CONSERVATIVE)	2
THOMAS P. DINAPOLI (WORKING FAMILIES)	4
Total Votes	80

### Statement and Return Report by ED/AD General Election - 11/08/2022 Queens County



State Comptroller (Citywide), vote to	<u> </u>	The same of the sa
045/38		
PUBLIC COUNTER	172	
MANUALLY COUNTED EMERGENCY	0	
ABSENTEE / MILITARY	11	
FEDERAL	0	
AFFIDAVIT	4	
Total Ballots	187	
Less - Inapplicable Federal/Special Presidential Ballots	0	
Total Applicable Ballots	187	
THOMAS P. DINAPOLI (DEMOCRATIC)	105	
PAUL RODRIGUEZ (REPUBLICAN)	72	
PAUL RODRIGUEZ (CONSERVATIVE)	3	
THOMAS P. DINAPOLI (WORKING FAMILIES)	5	
Total Votes	185	
Unrecorded	2	
46/38		
PUBLIC COUNTER	499	
MANUALLY COUNTED EMERGENCY	0	
ABSENTEE / MILITARY	17	
FEDERAL	1	
AFFIDAVIT	7	
Total Ballots	524	
Less - Inapplicable Federal/Special Presidential Ballots	(1)	
Total Applicable Ballots	523	
THOMAS P. DINAPOLI (DEMOCRATIC)	261	
PAUL RODRIGUEZ (REPUBLICAN)	184	
PAUL RODRIGUEZ (CONSERVATIVE)	17	
THOMAS P. DINAPOLI (WORKING FAMILIES)	40	
Total Votes	502	
Unrecorded	21	
7/38		
PUBLIC COUNTER	87	
MANUALLY COUNTED EMERGENCY	0	
ABSENTEE / MILITARY	8	
FEDERAL	0	
AFFIDAVIT	0	
Total Ballots	95	
Less - Inapplicable Federal/Special Presidential Ballots	0	
Total Applicable Ballots	95	
THOMAS P. DINAPOLI (DEMOCRATIC)	60	
PAUL RODRIGUEZ (REPUBLICAN)	28	
PAUL RODRIGUEZ (CONSERVATIVE) THOMAS P. DINAPOLL (WORKING FAMILIES)	3	
THOMAS P. DINAPOLI (WORKING FAMILIES)	3	
Total Votes	94	
Unrecorded	1	

### Statement and Return Report by ED/AD General Election - 11/08/2022 **Queens County**



## All Parties and Independent Bodies

48/38		
PUBLIC COUNTER	355	
MANUALLY COUNTED EMERGENCY	0	
ABSENTEE / MILITARY	17	
FEDERAL	0	
AFFIDAVIT	4	
Total Ballots	376	
Less - Inapplicable Federal/Special Presidential Ballots	0	
Total Applicable Ballots	376	
THOMAS P. DINAPOLI (DEMOCRATIC)	194	
PAUL RODRIGUEZ (REPUBLICAN)	131	
PAUL RODRIGUEZ (CONSERVATIVE)	7	
THOMAS P. DINAPOLI (WORKING FAMILIES)	16	
Total Votes	348	
Unrecorded	28	
49/38	20	
PUBLIC COUNTER	05	
MANUALLY COUNTED EMERGENCY	95	
	0	
ABSENTEE / MILITARY	12	
FEDERAL	0	
AFFIDAVIT	1	
Total Ballots	108	
Less - Inapplicable Federal/Special Presidential Ballots	0	
Total Applicable Ballots	108	
THOMAS P. DINAPOLI (DEMOCRATIC)	58	
PAUL RODRIGUEZ (REPUBLICAN)	44	
PAUL RODRIGUEZ (CONSERVATIVE)	1	
THOMAS P. DINAPOLI (WORKING FAMILIES)	2	
Total Votes	105	
Unrecorded	3	
50/38		
PUBLIC COUNTER	391	
MANUALLY COUNTED EMERGENCY	0	
ABSENTEE / MILITARY	11	
FEDERAL	0	
AFFIDAVIT	0	
Total Ballots	402	
Less - Inapplicable Federal/Special Presidential Ballots	0	
Total Applicable Ballots	402	
THOMAS P. DINAPOLI (DEMOCRATIC)	239	
PAUL RODRIGUEZ (REPUBLICAN)	134	
PAUL RODRIGUEZ (CONSERVATIVE)	12	
THOMAS P. DINAPOLI (WORKING FAMILIES)	9	
Total Votes	394	
Unrecorded	8	

## Statement and Return Report by ED/AD General Election - 11/08/2022 Queens County



State Comptioner (Citywide), vote it	• •	Common of the Co
51/38		
PUBLIC COUNTER	330	
MANUALLY COUNTED EMERGENCY	0	
ABSENTEE / MILITARY	14	
FEDERAL	4	
AFFIDAVIT	5	
Total Ballots	353	
Less - Inapplicable Federal/Special Presidential Ballots	(4)	
Total Applicable Ballots	349	
THOMAS P. DINAPOLI (DEMOCRATIC)	230	
PAUL RODRIGUEZ (REPUBLICAN)	101	
PAUL RODRIGUEZ (CONSERVATIVE)	3	
THOMAS P. DINAPOLI (WORKING FAMILIES)	5	
Total Votes	339	
Unrecorded	10	
00/38		
PUBLIC COUNTER	0	
MANUALLY COUNTED EMERGENCY	0	
ABSENTEE / MILITARY	0	
FEDERAL	0	
AFFIDAVIT	0	
Total Ballots	0	
Less - Inapplicable Federal/Special Presidential Ballots	0	
Total Applicable Ballots	0	
THOMAS P. DINAPOLI (DEMOCRATIC)	0	
PAUL RODRIGUEZ (REPUBLICAN)	0	
PAUL RODRIGUEZ (CONSERVATIVE)	0	
THOMAS P. DINAPOLI (WORKING FAMILIES)	0	
Total Votes	0	
01/38 COMBINED into: 008/38		
02/38 COMBINED into: 008/38		
03/38		
PUBLIC COUNTER	1	
MANUALLY COUNTED EMERGENCY	0	
ABSENTEE / MILITARY	0	
FEDERAL	0	
AFFIDAVIT	0	
Total Ballots	<u>1</u> _	
Less - Inapplicable Federal/Special Presidential Ballots	0	
Total Applicable Ballots	1	
THOMAS P. DINAPOLI (DEMOCRATIC)	0	
PAUL RODRIGUEZ (REPUBLICAN)	1	
PAUL RODRIGUEZ (CONSERVATIVE)	0	
THOMAS P. DINAPOLI (WORKING FAMILIES)	0	
Total Votes	1	

## Statement and Return Report by ED/AD General Election - 11/08/2022 Queens County



## All Parties and Independent Bodies

001/39	
PUBLIC COUNTER	717
MANUALLY COUNTED EMERGENCY	0
ABSENTEE / MILITARY	26
FEDERAL	0
AFFIDAVIT	9
Total Ballots	752
Less - Inapplicable Federal/Special Presidential Ballots	0
Total Applicable Ballots	752
THOMAS P. DINAPOLI (DEMOCRATIC)	419
PAUL RODRIGUEZ (REPUBLICAN)	159
PAUL RODRIGUEZ (CONSERVATIVE)	14
THOMAS P. DINAPOLI (WORKING FAMILIES)	129
CHRISTIAN JEOVANNY BUSTAMUNTE (WRITE-IN)	1
Total Votes	722
Unrecorded	30
2/39	
PUBLIC COUNTER	773
MANUALLY COUNTED EMERGENCY	0
ABSENTEE / MILITARY	57
FEDERAL	5
AFFIDAVIT	7
Total Ballots	842
Less - Inapplicable Federal/Special Presidential Ballots	(5)
Total Applicable Ballots	837
THOMAS P. DINAPOLI (DEMOCRATIC)	536
PAUL RODRIGUEZ (REPUBLICAN)	105
PAUL RODRIGUEZ (CONSERVATIVE)	18
THOMAS P. DINAPOLI (WORKING FAMILIES)	164
GABRIEL SATINOFF (WRITE-IN)	1
UNCOUNTED WRITE-IN PER STATUTE (WRITE-IN)	1
Total Votes	825
Unrecorded	12

## Statement and Return Report by ED/AD General Election - 11/08/2022 Queens County



## All Parties and Independent Bodies

13/39		-44.HIII
PUBLIC COUNTER	589	
MANUALLY COUNTED EMERGENCY	0	
ABSENTEE / MILITARY	32	
FEDERAL	4	
AFFIDAVIT	5	
Total Ballots	630	
Less - Inapplicable Federal/Special Presidential Ballots	(4)	
Total Applicable Ballots	626	
THOMAS P. DINAPOLI (DEMOCRATIC)	347	
PAUL RODRIGUEZ (REPUBLICAN)	146	
PAUL RODRIGUEZ (CONSERVATIVE)	10	
THOMAS P. DINAPOLI (WORKING FAMILIES)	98	
LAWRENCE KENCHEN (WRITE-IN)	1	
Total Votes	602	
Unrecorded	24	
4/39		
PUBLIC COUNTER	571	
MANUALLY COUNTED EMERGENCY	0	
ABSENTEE / MILITARY	29	
FEDERAL	3	
AFFIDAVIT	6	
Total Ballots	609	
Less - Inapplicable Federal/Special Presidential Ballots	(3)	
Total Applicable Ballots	606	
THOMAS P. DINAPOLI (DEMOCRATIC)	373	
PAUL RODRIGUEZ (REPUBLICAN)	117	
PAUL RODRIGUEZ (CONSERVATIVE)	9	
THOMAS P. DINAPOLI (WORKING FAMILIES)	93	
Total Votes	592	
Unrecorded	14	
5/39		
PUBLIC COUNTER	637	
MANUALLY COUNTED EMERGENCY	0	
ABSENTEE / MILITARY	34	
FEDERAL	4	
AFFIDAVIT	9	
Total Ballots	684	
Less - Inapplicable Federal/Special Presidential Ballots	(4)	
Total Applicable Ballots	680	
THOMAS P. DINAPOLI (DEMOCRATIC)	377	
PAUL RODRIGUEZ (REPUBLICAN)	137	
PAUL RODRIGUEZ (CONSERVATIVE)	12	
THOMAS P. DINAPOLI (WORKING FAMILIES)	118	
Total Votes	644	
Unrecorded	36	

## Statement and Return Report by ED/AD General Election - 11/08/2022 **Queens County**



## All Parties and Independent Bodies

## Statement and Return Report by ED/AD General Election - 11/08/2022 Queens County



## All Parties and Independent Bodies

9/39		
PUBLIC COUNTER	308	
MANUALLY COUNTED EMERGENCY	0	
ABSENTEE / MILITARY	24	
FEDERAL	3	
AFFIDAVIT	3	
Total Ballots	338	
Less - Inapplicable Federal/Special Presidential Ballots	(3)	
Total Applicable Ballots	335	
THOMAS P. DINAPOLI (DEMOCRATIC)	211	
PAUL RODRIGUEZ (REPUBLICAN)	58	
PAUL RODRIGUEZ (CONSERVATIVE)	4	
THOMAS P. DINAPOLI (WORKING FAMILIES)	51	
Total Votes	324	
Unrecorded	11	
0/39		
PUBLIC COUNTER	368	
MANUALLY COUNTED EMERGENCY	0	
ABSENTEE / MILITARY	20	
FEDERAL	2	
AFFIDAVIT	9	
Total Ballots	399	
Less - Inapplicable Federal/Special Presidential Ballots	(2)	
Total Applicable Ballots	397	
THOMAS P. DINAPOLI (DEMOCRATIC)	229	
PAUL RODRIGUEZ (REPUBLICAN)	83	
PAUL RODRIGUEZ (CONSERVATIVE)	4	
THOMAS P. DINAPOLI (WORKING FAMILIES)	66	
Total Votes	382	
Unrecorded	15	
1/39		
PUBLIC COUNTER	21	
MANUALLY COUNTED EMERGENCY	0	
ABSENTEE / MILITARY	2	
FEDERAL	0	
AFFIDAVIT	0	
Total Ballots	23	
Less - Inapplicable Federal/Special Presidential Ballots	0	
Total Applicable Ballots	23_	
THOMAS P. DINAPOLI (DEMOCRATIC)	10	
PAUL RODRIGUEZ (REPUBLICAN)	10	
PAUL RODRIGUEZ (CONSERVATIVE)	0	
THOMAS P. DINAPOLI (WORKING FAMILIES)	3	
Total Votes	23	

## Statement and Return Report by ED/AD General Election - 11/08/2022 Queens County



## All Parties and Independent Bodies

State Comptioner (Citywide), vote ic		The same of the sa
12/39		
PUBLIC COUNTER	223	
MANUALLY COUNTED EMERGENCY	0	
ABSENTEE / MILITARY	22	
FEDERAL	3	
AFFIDAVIT	5	
Total Ballots	253	
Less - Inapplicable Federal/Special Presidential Ballots	(3)	
Total Applicable Ballots	250	
THOMAS P. DINAPOLI (DEMOCRATIC)	141	
PAUL RODRIGUEZ (REPUBLICAN)	78	
PAUL RODRIGUEZ (CONSERVATIVE)	5	
THOMAS P. DINAPOLI (WORKING FAMILIES)	13	
Total Votes	237	
Unrecorded	13	
13/39		
PUBLIC COUNTER	163	
MANUALLY COUNTED EMERGENCY	0	
ABSENTEE / MILITARY	5	
FEDERAL	1	
AFFIDAVIT	2	
Total Ballots	171	
Less - Inapplicable Federal/Special Presidential Ballots	(1)	
Total Applicable Ballots	170	
THOMAS P. DINAPOLI (DEMOCRATIC)	107	
PAUL RODRIGUEZ (REPUBLICAN)	43	
PAUL RODRIGUEZ (CONSERVATIVE)	3	
THOMAS P. DINAPOLI (WORKING FAMILIES)	10	
ZEPHYR TEACHOUT (WRITE-IN)	1	
Total Votes	164	
Unrecorded	6	
14/39		
PUBLIC COUNTER	234	
MANUALLY COUNTED EMERGENCY	0	
ABSENTEE / MILITARY	12	
FEDERAL	3	
AFFIDAVIT	3	
Total Ballots	252	
Less - Inapplicable Federal/Special Presidential Ballots	(3)	
Total Applicable Ballots	249_	
THOMAS P. DINAPOLI (DEMOCRATIC)	134	
PAUL RODRIGUEZ (REPUBLICAN)	70	
PAUL RODRIGUEZ (CONSERVATIVE)	11	
THOMAS P. DINAPOLI (WORKING FAMILIES)	22	
Total Votes	237	
Unrecorded	12	

## Statement and Return Report by ED/AD General Election - 11/08/2022 Queens County



State Comptioner (Citywide), vote it		The second second
015/39		
PUBLIC COUNTER	446	
MANUALLY COUNTED EMERGENCY	0	
ABSENTEE / MILITARY	14	
FEDERAL	1	
AFFIDAVIT	1	
Total Ballots	462	
Less - Inapplicable Federal/Special Presidential Ballots	(1)	
Total Applicable Ballots	461	
THOMAS P. DINAPOLI (DEMOCRATIC)	237	
PAUL RODRIGUEZ (REPUBLICAN)	154	
PAUL RODRIGUEZ (CONSERVATIVE)	12	
THOMAS P. DINAPOLI (WORKING FAMILIES)	33	
Total Votes	436	
Unrecorded	25	
016/39		
PUBLIC COUNTER	22	
MANUALLY COUNTED EMERGENCY	0	
ABSENTEE / MILITARY	3	
FEDERAL	0	
AFFIDAVIT	1	
Total Ballots	26	
Less - Inapplicable Federal/Special Presidential Ballots	0	
Total Applicable Ballots	26	
THOMAS P. DINAPOLI (DEMOCRATIC)	16	
PAUL RODRIGUEZ (REPUBLICAN)	7	
PAUL RODRIGUEZ (CONSERVATIVE)	0	
THOMAS P. DINAPOLI (WORKING FAMILIES)	2	
Total Votes	25	
Unrecorded	1	
17/39		
PUBLIC COUNTER	59	
MANUALLY COUNTED EMERGENCY	0	
ABSENTEE / MILITARY	<u>-</u> 1	
FEDERAL	<u> </u>	
AFFIDAVIT	1	
Total Ballots	62	
Less - Inapplicable Federal/Special Presidential Ballots	(1)	
Total Applicable Ballots	61	
THOMAS P. DINAPOLI (DEMOCRATIC)	37	
PAUL RODRIGUEZ (REPUBLICAN)	15	
PAUL RODRIGUEZ (CONSERVATIVE)	0	
THOMAS P. DINAPOLI (WORKING FAMILIES)	6	
Total Votes	58	
Unrecorded	3	

## Statement and Return Report by ED/AD General Election - 11/08/2022 Queens County



State Comptioner (Citywide), vote to	1 1	The same of the sa
18/39		
PUBLIC COUNTER	372	
MANUALLY COUNTED EMERGENCY	0	
ABSENTEE / MILITARY	22	
FEDERAL	2	
AFFIDAVIT	4	
Total Ballots	400	
Less - Inapplicable Federal/Special Presidential Ballots	(2)	
Total Applicable Ballots	398	
THOMAS P. DINAPOLI (DEMOCRATIC)	227	
PAUL RODRIGUEZ (REPUBLICAN)	134	
PAUL RODRIGUEZ (CONSERVATIVE)	2	
THOMAS P. DINAPOLI (WORKING FAMILIES)	15	
Total Votes	378	
Unrecorded	20	
9/39		
PUBLIC COUNTER	444	
MANUALLY COUNTED EMERGENCY	0	
ABSENTEE / MILITARY	30	
FEDERAL	1	
AFFIDAVIT	3	
Total Ballots	478	
Less - Inapplicable Federal/Special Presidential Ballots	(1)	
Total Applicable Ballots	477	
THOMAS P. DINAPOLI (DEMOCRATIC)	269	
PAUL RODRIGUEZ (REPUBLICAN)	143	
PAUL RODRIGUEZ (CONSERVATIVE)	12	
THOMAS P. DINAPOLI (WORKING FAMILIES)	28	
UNCOUNTED WRITE-IN PER STATUTE (WRITE-IN)		
Total Votes	453	
Unrecorded	24	
0/39		
PUBLIC COUNTER	75	
MANUALLY COUNTED EMERGENCY	0	
ABSENTEE / MILITARY	3	
FEDERAL	0	
AFFIDAVIT	3	
Total Ballots	81	
Less - Inapplicable Federal/Special Presidential Ballots	0	
Total Applicable Ballots	81	
THOMAS P. DINAPOLI (DEMOCRATIC)	50	
PAUL RODRIGUEZ (REPUBLICAN)	21	
PAUL RODRIGUEZ (REPUBLICAN) PAUL RODRIGUEZ (CONSERVATIVE)	1	
THOMAS P. DINAPOLI (WORKING FAMILIES)	3	
Total Votes	75	
Unrecorded	6	

## Statement and Return Report by ED/AD General Election - 11/08/2022 Queens County



## All Parties and Independent Bodies

State Comptroller	(Citywide), vote for 1
-------------------	------------------------

State Comptioner (Citywide), v	rote for 1	The same of the sa
021/39		
PUBLIC COUNTER	207	
MANUALLY COUNTED EMERGENCY	0	
ABSENTEE / MILITARY	14_	
FEDERAL	0	
AFFIDAVIT	4	
Total Ballots	225	
Less - Inapplicable Federal/Special Presidential Ballots	0	
Total Applicable Ballots	225	
THOMAS P. DINAPOLI (DEMOCRATIC)	129	
PAUL RODRIGUEZ (REPUBLICAN)	70	
PAUL RODRIGUEZ (CONSERVATIVE)	0	
THOMAS P. DINAPOLI (WORKING FAMILIES)	15	
Total Votes	214	
Unrecorded	11	
22/39		
PUBLIC COUNTER	265	
MANUALLY COUNTED EMERGENCY	0	
ABSENTEE / MILITARY	22	
FEDERAL	0	
AFFIDAVIT	7	
Total Ballots	294	
Less - Inapplicable Federal/Special Presidential Ballots	0	
Total Applicable Ballots	294	
THOMAS P. DINAPOLI (DEMOCRATIC)	161	
PAUL RODRIGUEZ (REPUBLICAN)	101	
PAUL RODRIGUEZ (CONSERVATIVE)	2	
THOMAS P. DINAPOLI (WORKING FAMILIES)	17	
Total Votes	281	
Unrecorded	13	
23/39		
PUBLIC COUNTER	244	
MANUALLY COUNTED EMERGENCY	0	
ABSENTEE / MILITARY	13_	
FEDERAL	1	
AFFIDAVIT	0	
Total Ballots	258	
Less - Inapplicable Federal/Special Presidential Ballots	(1)	
Total Applicable Ballots	257_	
THOMAS P. DINAPOLI (DEMOCRATIC)	148	
PAUL RODRIGUEZ (REPUBLICAN)	75	
PAUL RODRIGUEZ (CONSERVATIVE)	8	
THOMAS P. DINAPOLI (WORKING FAMILIES)	16	
Total Votes	247	
THOMAS P. DINAPOLI (WORKING FAMILIES)	16	

### Statement and Return Report by ED/AD General Election - 11/08/2022 Queens County



## All Parties and Independent Bodies

221	
0	
8	
0	
2	
231	
0	
231	
125	
69	
17	
254	
393	
224	
122	
4	
21	
371	
22	
353	
0	
17	
3	
4	
374	
აეე	
	0 8 0 2 231 0 231 125 69 5 15 214 17 351 0 34 1 8 394 (1) 393 224 122 4 21 371 22

## Statement and Return Report by ED/AD General Election - 11/08/2022 Queens County



State Comptroller (Citywide), vote fo	r 1	A Old Marian
027/39		
PUBLIC COUNTER	189	
MANUALLY COUNTED EMERGENCY	0	
ABSENTEE / MILITARY	6	
FEDERAL	0	
AFFIDAVIT	3	
Total Ballots	198	
Less - Inapplicable Federal/Special Presidential Ballots	0	
Total Applicable Ballots	198	
THOMAS P. DINAPOLI (DEMOCRATIC)	110	
PAUL RODRIGUEZ (REPUBLICAN)	69	
PAUL RODRIGUEZ (CONSERVATIVE)	2	
THOMAS P. DINAPOLI (WORKING FAMILIES)	9	
Total Votes	190	
Unrecorded	8	
28/39		
PUBLIC COUNTER	719	
MANUALLY COUNTED EMERGENCY	0	
ABSENTEE / MILITARY	44	
FEDERAL	5	
AFFIDAVIT	3	
Total Ballots	771	
Less - Inapplicable Federal/Special Presidential Ballots	(5)	
Total Applicable Ballots	766	
THOMAS P. DINAPOLI (DEMOCRATIC)	251	
PAUL RODRIGUEZ (REPUBLICAN)	410	
PAUL RODRIGUEZ (CONSERVATIVE)	34	
THOMAS P. DINAPOLI (WORKING FAMILIES)	48	
Total Votes	743	
Unrecorded	23	
29/39		
PUBLIC COUNTER	178	
MANUALLY COUNTED EMERGENCY	0	
ABSENTEE / MILITARY	5	
FEDERAL	0	
AFFIDAVIT	1	
Total Ballots	184	
Less - Inapplicable Federal/Special Presidential Ballots	0	
Total Applicable Ballots	184	
THOMAS P. DINAPOLI (DEMOCRATIC)	107	
PAUL RODRIGUEZ (REPUBLICAN)	58	
PAUL RODRIGUEZ (CONSERVATIVE)	5	
THOMAS P. DINAPOLI (WORKING FAMILIES)	7	
Total Votes	177	
Unrecorded	7	
Onrecorded	ľ	

## Statement and Return Report by ED/AD General Election - 11/08/2022 **Queens County**



## All Parties and Independent Bodies

60/39		4,1111,11
PUBLIC COUNTER	255	
MANUALLY COUNTED EMERGENCY	0	
ABSENTEE / MILITARY	11	
FEDERAL	1	
AFFIDAVIT	0	
Total Ballots	267	
Less - Inapplicable Federal/Special Presidential Ballots	(1)	
Total Applicable Ballots	266	
THOMAS P. DINAPOLI (DEMOCRATIC)	131	
	103	
PAUL RODRIGUEZ (REPUBLICAN)		
PAUL RODRIGUEZ (CONSERVATIVE)	9	
THOMAS P. DINAPOLI (WORKING FAMILIES)	247	
Total Votes		
Unrecorded	19	
1/39		
PUBLIC COUNTER	208	
MANUALLY COUNTED EMERGENCY	0	
ABSENTEE / MILITARY	10_	
FEDERAL	2	
AFFIDAVIT	0	
Total Ballots	220	
Less - Inapplicable Federal/Special Presidential Ballots	(2)	
Total Applicable Ballots	218	
THOMAS P. DINAPOLI (DEMOCRATIC)	109	
PAUL RODRIGUEZ (REPUBLICAN)	70	
PAUL RODRIGUEZ (CONSERVATIVE)	5	
THOMAS P. DINAPOLI (WORKING FAMILIES)	16	
Total Votes	200	
Unrecorded	18	
22/39		
PUBLIC COUNTER	372	
MANUALLY COUNTED EMERGENCY	0	
ABSENTEE / MILITARY	9	
FEDERAL	2	
AFFIDAVIT		
Total Ballots	387	
Less - Inapplicable Federal/Special Presidential Ballots	(2)	
Total Applicable Ballots	385	
	184	
THOMAS P. DINAPOLI (DEMOCRATIC)	151	
PAUL RODRIGUEZ (REPUBLICAN)		
PAUL RODRIGUEZ (CONSERVATIVE)  THOMAS P. DINAPOLL (MORKING FAMILIES)	11	
THOMAS P. DINAPOLI (WORKING FAMILIES)	13	
Total Votes	359	

## Statement and Return Report by ED/AD General Election - 11/08/2022 Queens County



#### All Parties and Independent Bodies

State Comptioner (Citywide), vote	5 IUI I	The same of the sa
033/39		
PUBLIC COUNTER	251	
MANUALLY COUNTED EMERGENCY	0	
ABSENTEE / MILITARY	9	
FEDERAL	4	
AFFIDAVIT	2	
Total Ballots	266	
Less - Inapplicable Federal/Special Presidential Ballots	(4)	
Total Applicable Ballots	262	
THOMAS P. DINAPOLI (DEMOCRATIC)	118	
PAUL RODRIGUEZ (REPUBLICAN)	98	
PAUL RODRIGUEZ (CONSERVATIVE)	10	
THOMAS P. DINAPOLI (WORKING FAMILIES)	12	
HUO YUAN YAN (WRITE-IN)	1	
UNATTRIBUTABLE WRITE-IN (WRITE-IN)	1	
Total Votes	240	
Unrecorded	22	
034/39		
PUBLIC COUNTER	227	
MANUALLY COUNTED EMERGENCY	0	
ABSENTEE / MILITARY	10	
FEDERAL	0	
AFFIDAVIT	4	
Total Ballots	241	
Less - Inapplicable Federal/Special Presidential Ballots	0	
Total Applicable Ballots	241	
THOMAS P. DINAPOLI (DEMOCRATIC)	138	
PAUL RODRIGUEZ (REPUBLICAN)	73	
PAUL RODRIGUEZ (CONSERVATIVE)	5	
THOMAS P. DINAPOLI (WORKING FAMILIES)	9	
Total Votes	225	
Unrecorded	16	

## Statement and Return Report by ED/AD General Election - 11/08/2022 Queens County



## All Parties and Independent Bodies

035/39		
PUBLIC COUNTER	351	
MANUALLY COUNTED EMERGENCY	0	
ABSENTEE / MILITARY	19	
FEDERAL	0	
AFFIDAVIT	5	
Total Ballots	375	
Less - Inapplicable Federal/Special Presidential Ballots	0	
Total Applicable Ballots	375	
THOMAS P. DINAPOLI (DEMOCRATIC)	206	
PAUL RODRIGUEZ (REPUBLICAN)	129	
PAUL RODRIGUEZ (CONSERVATIVE)	4	
THOMAS P. DINAPOLI (WORKING FAMILIES)	15	
UNATTRIBUTABLE WRITE-IN (WRITE-IN)	1	
Total Votes	355	
Unrecorded	20	
36/39		
PUBLIC COUNTER	290	
MANUALLY COUNTED EMERGENCY	0	
ABSENTEE / MILITARY	11	
FEDERAL	0	
AFFIDAVIT	2	
Total Ballots	303	
Less - Inapplicable Federal/Special Presidential Ballots	0	
Total Applicable Ballots	303	
THOMAS P. DINAPOLI (DEMOCRATIC)	157	
PAUL RODRIGUEZ (REPUBLICAN)	94	
PAUL RODRIGUEZ (CONSERVATIVE)	13	
THOMAS P. DINAPOLI (WORKING FAMILIES)	18	
Total Votes	282	
Unrecorded	21	
37/39		
PUBLIC COUNTER	179	
MANUALLY COUNTED EMERGENCY	0	
ABSENTEE / MILITARY	10	
FEDERAL	0	
AFFIDAVIT	2	
Total Ballots	191	
Less - Inapplicable Federal/Special Presidential Ballots	0	
Total Applicable Ballots	191	
THOMAS P. DINAPOLI (DEMOCRATIC)	119	
PAUL RODRIGUEZ (REPUBLICAN)	45	
PAUL RODRIGUEZ (CONSERVATIVE)	3	
THOMAS P. DINAPOLI (WORKING FAMILIES)	12	
Total Votes	179	
Unrecorded	12	

Unrecorded

## Statement and Return Report by ED/AD General Election - 11/08/2022 Queens County



2/1/2022 2:25:58PM	All Parties and Independent Bodies State Comptroller (Citywide), vote for 1		TV OF WAR
	State Comptioner (Citywide), vote for 1		
PUBLIC COUNTER		166	
MANUALLY COUNTED E	MERGENCY	0	
ABSENTEE / MILITARY		16	
FEDERAL		0	
AFFIDAVIT		0	
Total Ballots		182	
Less - Inapplicable Federa	l/Special Presidential Ballots	0	
Total Applicable Ballots		182	
THOMAS P. DINAPOLI (D	EMOCRATIC)	78	
PAUL RODRIGUEZ (REP	JBLICAN)	82	
PAUL RODRIGUEZ (CON	SERVATIVE)	4	
THOMAS P. DINAPOLI (V	/ORKING FAMILIES)	10	
Total Votes		174	
Unrecorded		8	
39/39			
PUBLIC COUNTER		234	
MANUALLY COUNTED EI	MERGENCY	0	
ABSENTEE / MILITARY		11	
FEDERAL		1	
AFFIDAVIT		4	
Total Ballots		250	
Less - Inapplicable Federa	l/Special Presidential Ballots	(1)	
Total Applicable Ballots		249	
THOMAS P. DINAPOLI (D	EMOCRATIC)	127	
PAUL RODRIGUEZ (REPI	JBLICAN)	87	
PAUL RODRIGUEZ (CON	SERVATIVE)	2	
THOMAS P. DINAPOLI (W	/ORKING FAMILIES)	18	
Total Votes	·	234	
Unrecorded		15	

9	
PUBLIC COUNTER	
MANUALLY COUNTED EMERGENCY	
ABSENTEE / MILITARY	
FEDERAL	
AFFIDAVIT	
Total Ballots	
Less - Inapplicable Federal/Special Presidential Ballots	
Total Applicable Ballots	
THOMAS P. DINAPOLI (DEMOCRATIC)	
PAUL RODRIGUEZ (REPUBLICAN)	
PAUL RODRIGUEZ (CONSERVATIVE)	
THOMAS P. DINAPOLI (WORKING FAMILIES)	
Total Votes	

3

### Statement and Return Report by ED/AD General Election - 11/08/2022 Queens County



State Comptroller (Citywide), vote to	OI 1	The same of the sa
1/39		
PUBLIC COUNTER	478	
MANUALLY COUNTED EMERGENCY	0	
ABSENTEE / MILITARY	23	
FEDERAL	3	
AFFIDAVIT	10	
Total Ballots	514	
Less - Inapplicable Federal/Special Presidential Ballots	(3)	
Total Applicable Ballots	511	
THOMAS P. DINAPOLI (DEMOCRATIC)	280	
PAUL RODRIGUEZ (REPUBLICAN)	175	
PAUL RODRIGUEZ (CONSERVATIVE)	18	
THOMAS P. DINAPOLI (WORKING FAMILIES)	25	
Total Votes	498	
Unrecorded	13	
2/39		
PUBLIC COUNTER	198	
MANUALLY COUNTED EMERGENCY	0	
ABSENTEE / MILITARY	16	
FEDERAL	0	
AFFIDAVIT	3	
Total Ballots	217	
Less - Inapplicable Federal/Special Presidential Ballots	0	
Total Applicable Ballots	217	
THOMAS P. DINAPOLI (DEMOCRATIC)	116	
PAUL RODRIGUEZ (REPUBLICAN)	80	
PAUL RODRIGUEZ (CONSERVATIVE)	5	
THOMAS P. DINAPOLI (WORKING FAMILIES)	11	
ANDREW YANG (WRITE-IN)		
Total Votes	213	
Unrecorded	4	
/39	·	
PUBLIC COUNTER	230	
MANUALLY COUNTED EMERGENCY	0	
ABSENTEE / MILITARY	17	
FEDERAL	0	
AFFIDAVIT	3	
Total Ballots	250	
Less - Inapplicable Federal/Special Presidential Ballots	0	
Total Applicable Ballots	250	
THOMAS P. DINAPOLI (DEMOCRATIC)	116	
PAUL RODRIGUEZ (REPUBLICAN)	106	
PAUL RODRIGUEZ (CONSERVATIVE)	5	
THOMAS P. DINAPOLI (WORKING FAMILIES)	9	
Total Votes	236	
Unrecorded	14	

## Statement and Return Report by ED/AD General Election - 11/08/2022 Queens County



State Comptroller (Citywide), vote to	л і	The same of the sa
044/39		
PUBLIC COUNTER	280	
MANUALLY COUNTED EMERGENCY	0	
ABSENTEE / MILITARY	38	
FEDERAL	1	
AFFIDAVIT	11	
Total Ballots	330	
Less - Inapplicable Federal/Special Presidential Ballots	(1)	
Total Applicable Ballots	329	
THOMAS P. DINAPOLI (DEMOCRATIC)	157	
PAUL RODRIGUEZ (REPUBLICAN)	142	
PAUL RODRIGUEZ (CONSERVATIVE)	8	
THOMAS P. DINAPOLI (WORKING FAMILIES)	12	
Total Votes	319	
Unrecorded	10	
45/39		
PUBLIC COUNTER	339	
MANUALLY COUNTED EMERGENCY	0	
ABSENTEE / MILITARY	51	
FEDERAL	3	
AFFIDAVIT	4	
Total Ballots	397	
Less - Inapplicable Federal/Special Presidential Ballots	(3)	
Total Applicable Ballots	394	
THOMAS P. DINAPOLI (DEMOCRATIC)	171	
PAUL RODRIGUEZ (REPUBLICAN)	165	
PAUL RODRIGUEZ (CONSERVATIVE)	23	
THOMAS P. DINAPOLI (WORKING FAMILIES)	22	
Total Votes		
Unrecorded	13	
16/39	10	
PUBLIC COUNTER	610	
MANUALLY COUNTED EMERGENCY	0	
ABSENTEE / MILITARY	39	
FEDERAL	1	
AFFIDAVIT	2	
Total Ballots	652	
Less - Inapplicable Federal/Special Presidential Ballots	(1)	
Total Applicable Ballots	651	
THOMAS P. DINAPOLI (DEMOCRATIC)	206	
PAUL RODRIGUEZ (REPUBLICAN)	356	
PAUL RODRIGUEZ (CONSERVATIVE)	26	
THOMAS P. DINAPOLI (WORKING FAMILIES)	43	
Total Votes	631	
Unrecorded	20	

## Statement and Return Report by ED/AD General Election - 11/08/2022 Queens County



#### All Parties and Independent Bodies

047/39	
PUBLIC COUNTER	594
MANUALLY COUNTED EMERGENCY	0
ABSENTEE / MILITARY	38
FEDERAL	3
AFFIDAVIT	1
Total Ballots	636
Less - Inapplicable Federal/Special Presidential Ballots	(3)
Total Applicable Ballots	633
THOMAS P. DINAPOLI (DEMOCRATIC)	217
PAUL RODRIGUEZ (REPUBLICAN)	353
PAUL RODRIGUEZ (CONSERVATIVE)	27
THOMAS P. DINAPOLI (WORKING FAMILIES)	17
Total Votes	614
Unrecorded	19
201/39 COMBINED into: 041/39	
202/39	
PUBLIC COUNTER	0
MANUALLY COUNTED EMERGENCY	0
ABSENTEE / MILITARY	0
FEDERAL	0
AFFIDAVIT	0
Total Ballots	0
Less - Inapplicable Federal/Special Presidential Ballots	0
Total Applicable Ballots	0
THOMAS P. DINAPOLI (DEMOCRATIC)	0
PAUL RODRIGUEZ (REPUBLICAN)	0
PAUL RODRIGUEZ (CONSERVATIVE)	0
THOMAS P. DINAPOLI (WORKING FAMILIES)	0
Total Votes	0

## Statement and Return Report by ED/AD General Election - 11/08/2022 **Queens County**



## All Parties and Independent Bodies

## Statement and Return Report by ED/AD General Election - 11/08/2022 Queens County



State Comptroller (Citywide), vote f	or 1	A D OE WEST
04/40		
PUBLIC COUNTER	301	
MANUALLY COUNTED EMERGENCY	0	
ABSENTEE / MILITARY	41	
FEDERAL	1	
AFFIDAVIT	3	
Total Ballots	346	
Less - Inapplicable Federal/Special Presidential Ballots	(1)	
Total Applicable Ballots	345	
THOMAS P. DINAPOLI (DEMOCRATIC)	163	
PAUL RODRIGUEZ (REPUBLICAN)	132	
PAUL RODRIGUEZ (CONSERVATIVE)	9	
THOMAS P. DINAPOLI (WORKING FAMILIES)	19	
Total Votes	323	
Unrecorded	22	
05/40		
PUBLIC COUNTER	275	
MANUALLY COUNTED EMERGENCY	0	
ABSENTEE / MILITARY	35	
FEDERAL	1	
AFFIDAVIT	<del>'</del>	
Total Ballots	312	
Less - Inapplicable Federal/Special Presidential Ballots	(1)	
Total Applicable Ballots	311	
THOMAS P. DINAPOLI (DEMOCRATIC)	131	
PAUL RODRIGUEZ (REPUBLICAN)	131	
PAUL RODRIGUEZ (CONSERVATIVE)		
THOMAS P. DINAPOLI (WORKING FAMILIES)		
Total Votes	292	
Unrecorded	19	
6/40		
PUBLIC COUNTER	205	
MANUALLY COUNTED EMERGENCY	0	
ABSENTEE / MILITARY	12	
FEDERAL	2	
AFFIDAVIT	1	
Total Ballots	220	
Less - Inapplicable Federal/Special Presidential Ballots	(2)	
Total Applicable Ballots	218	
THOMAS P. DINAPOLI (DEMOCRATIC)	91	
PAUL RODRIGUEZ (REPUBLICAN)	108	
PAUL RODRIGUEZ (CONSERVATIVE)	4	
THOMAS P. DINAPOLI (WORKING FAMILIES)	5	
MICHAE C BURON JR (WRITE-IN)	1	
Total Votes	209	
Unrecorded	9	

## Statement and Return Report by ED/AD General Election - 11/08/2022 **Queens County**



## All Parties and Independent Bodies

State Comptroller (Citywide), vote fo	<u>                                     </u>	A Old Roy
7/40		
PUBLIC COUNTER	338	
MANUALLY COUNTED EMERGENCY	0	
ABSENTEE / MILITARY	42	
FEDERAL	0	
AFFIDAVIT	6	
Total Ballots	386	
Less - Inapplicable Federal/Special Presidential Ballots	0	
Total Applicable Ballots	386	
THOMAS P. DINAPOLI (DEMOCRATIC)	199	
PAUL RODRIGUEZ (REPUBLICAN)	132	
PAUL RODRIGUEZ (CONSERVATIVE)	9	
THOMAS P. DINAPOLI (WORKING FAMILIES)	29	
Total Votes	369	
Unrecorded	17	
8/40		
PUBLIC COUNTER	465	
MANUALLY COUNTED EMERGENCY	0	
ABSENTEE / MILITARY	65	
FEDERAL	1	
AFFIDAVIT	15	
Total Ballots	546	
Less - Inapplicable Federal/Special Presidential Ballots	(1)	
Total Applicable Ballots	545	
THOMAS P. DINAPOLI (DEMOCRATIC)	255	
PAUL RODRIGUEZ (REPUBLICAN)	220	
PAUL RODRIGUEZ (CONSERVATIVE)	13	
THOMAS P. DINAPOLI (WORKING FAMILIES)	18	
Total Votes	506	
Unrecorded	39	
9/40		
PUBLIC COUNTER	410	
MANUALLY COUNTED EMERGENCY	0	
ABSENTEE / MILITARY	52	
FEDERAL	2	
AFFIDAVIT	10	
Total Ballots	474	
Less - Inapplicable Federal/Special Presidential Ballots	(2)	
Total Applicable Ballots	472	
THOMAS P. DINAPOLI (DEMOCRATIC)	258	
PAUL RODRIGUEZ (REPUBLICAN)	147	
PAUL RODRIGUEZ (CONSERVATIVE)	10	
THOMAS P. DINAPOLI (WORKING FAMILIES)	21	
UNATTRIBUTABLE WRITE-IN (WRITE-IN)	1	
Total Votes	437	
Unrecorded	35	

### Statement and Return Report by ED/AD General Election - 11/08/2022 Queens County



010/40	5 101 1	
	400	
PUBLIC COUNTER	199	
MANUALLY COUNTED EMERGENCY	0	
ABSENTEE / MILITARY	43	
FEDERAL	0	
AFFIDAVIT	3	
Total Ballots	<b>245</b>	
Less - Inapplicable Federal/Special Presidential Ballots		
Total Applicable Ballots	245	
THOMAS P. DINAPOLI (DEMOCRATIC)	122	
PAUL RODRIGUEZ (REPUBLICAN)	96	
PAUL RODRIGUEZ (CONSERVATIVE)	5	
THOMAS P. DINAPOLI (WORKING FAMILIES)	8	
Total Votes	231	
Unrecorded	14	
11/40		
PUBLIC COUNTER	313	
MANUALLY COUNTED EMERGENCY	0	
ABSENTEE / MILITARY	21	
FEDERAL	0	
AFFIDAVIT	5	
Total Ballots	339	
Less - Inapplicable Federal/Special Presidential Ballots	0	
Total Applicable Ballots	339	
THOMAS P. DINAPOLI (DEMOCRATIC)	224	
PAUL RODRIGUEZ (REPUBLICAN)	84	
PAUL RODRIGUEZ (CONSERVATIVE)	6	
THOMAS P. DINAPOLI (WORKING FAMILIES)	8	
BRAD LANDED (WRITE-IN)	1	
Total Votes	323	
Unrecorded	16	
2/40	10	
PUBLIC COUNTER	437	
MANUALLY COUNTED EMERGENCY	0	
ABSENTEE / MILITARY	59	
FEDERAL	2	
AFFIDAVIT	10	
Total Ballots	508	
Less - Inapplicable Federal/Special Presidential Ballots	(2)	
Total Applicable Ballots	506	
THOMAS P. DINAPOLI (DEMOCRATIC)	201	
PAUL RODRIGUEZ (REPUBLICAN)	235	
PAUL RODRIGUEZ (CONSERVATIVE)	6	
THOMAS P. DINAPOLI (WORKING FAMILIES)	9	
Total Votes	451	
Unrecorded	55	

## Statement and Return Report by ED/AD General Election - 11/08/2022 Queens County



## All Parties and Independent Bodies

13/40		
PUBLIC COUNTER	161	
MANUALLY COUNTED EMERGENCY	0	
ABSENTEE / MILITARY	19	
FEDERAL	1	
AFFIDAVIT	3	
Total Ballots	184	
Less - Inapplicable Federal/Special Presidential Ballots	(1)	
Total Applicable Ballots	183	
THOMAS P. DINAPOLI (DEMOCRATIC)	98	
PAUL RODRIGUEZ (REPUBLICAN)	60	
PAUL RODRIGUEZ (CONSERVATIVE)	3	
THOMAS P. DINAPOLI (WORKING FAMILIES)		
Total Votes	172	
Unrecorded		
4/40		
PUBLIC COUNTER	165	
MANUALLY COUNTED EMERGENCY	0	
ABSENTEE / MILITARY	21	
FEDERAL	0	
AFFIDAVIT	2	
Total Ballots	188	
Less - Inapplicable Federal/Special Presidential Ballots	0	
Total Applicable Ballots	188	
THOMAS P. DINAPOLI (DEMOCRATIC)	125	
PAUL RODRIGUEZ (REPUBLICAN)	42	
PAUL RODRIGUEZ (CONSERVATIVE)	<u></u> 1	
THOMAS P. DINAPOLI (WORKING FAMILIES)	3	
TWITTY LYNETTE (WRITE-IN)	<u>-</u> 1	
Total Votes	172	
Unrecorded	16	
5/40		
PUBLIC COUNTER	239	
MANUALLY COUNTED EMERGENCY	0	
ABSENTEE / MILITARY	29	
FEDERAL	0	
AFFIDAVIT	5	
Total Ballots	273	
Less - Inapplicable Federal/Special Presidential Ballots	0	
Total Applicable Ballots	273	
THOMAS P. DINAPOLI (DEMOCRATIC)	102	
PAUL RODRIGUEZ (REPUBLICAN)	142	
PAUL RODRIGUEZ (CONSERVATIVE)	9	
THOMAS P. DINAPOLI (WORKING FAMILIES)	17	
Total Votes	270	
Unrecorded	3	

## Statement and Return Report by ED/AD General Election - 11/08/2022 Queens County



State Comptroller (Citywide), vote to	<u> </u>	The same of the sa
6/40		
PUBLIC COUNTER	290	
MANUALLY COUNTED EMERGENCY	0	
ABSENTEE / MILITARY	69	
FEDERAL	0	
AFFIDAVIT	4	
Total Ballots	363	
Less - Inapplicable Federal/Special Presidential Ballots	0	
Total Applicable Ballots	363	
THOMAS P. DINAPOLI (DEMOCRATIC)	178	
PAUL RODRIGUEZ (REPUBLICAN)	136	
PAUL RODRIGUEZ (CONSERVATIVE)	5	
THOMAS P. DINAPOLI (WORKING FAMILIES)	12	
Total Votes	331	
Unrecorded	32	
7/40		
PUBLIC COUNTER	176	
MANUALLY COUNTED EMERGENCY	0	
ABSENTEE / MILITARY	32	
FEDERAL	1	
AFFIDAVIT	3	
Total Ballots	212	
Less - Inapplicable Federal/Special Presidential Ballots	(1)	
Total Applicable Ballots	211	
THOMAS P. DINAPOLI (DEMOCRATIC)	103	
PAUL RODRIGUEZ (REPUBLICAN)	74	
PAUL RODRIGUEZ (CONSERVATIVE)	4	
THOMAS P. DINAPOLI (WORKING FAMILIES)	9	
UNCOUNTED WRITE-IN PER STATUTE (WRITE-IN)	1	
Total Votes	191	
Unrecorded	20	
8/40		
PUBLIC COUNTER	275	
MANUALLY COUNTED EMERGENCY	0	
ABSENTEE / MILITARY	56	
FEDERAL	4	
AFFIDAVIT	9	
Total Ballots	344	
Less - Inapplicable Federal/Special Presidential Ballots	(4)	
Total Applicable Ballots	340	
THOMAS P. DINAPOLI (DEMOCRATIC)	147	
PAUL RODRIGUEZ (REPUBLICAN)	145	
PAUL RODRIGUEZ (CONSERVATIVE)	12	
THOMAS P. DINAPOLI (WORKING FAMILIES)	13	
Total Votes	317	
Unrecorded	23	

# Statement and Return Report by ED/AD General Election - 11/08/2022 Queens County



### **All Parties and Independent Bodies**

9/40	
PUBLIC COUNTER	324
MANUALLY COUNTED EMERGENCY	0
ABSENTEE / MILITARY	47
FEDERAL	1
AFFIDAVIT	9
Total Ballots	381
Less - Inapplicable Federal/Special Presidential Ballots	(1)
Total Applicable Ballots	380
THOMAS P. DINAPOLI (DEMOCRATIC)	178
PAUL RODRIGUEZ (REPUBLICAN)	141
PAUL RODRIGUEZ (CONSERVATIVE)	12
THOMAS P. DINAPOLI (WORKING FAMILIES)	17
Total Votes	348
Unrecorded	32
/40	
PUBLIC COUNTER	410
MANUALLY COUNTED EMERGENCY	0
ABSENTEE / MILITARY	58
FEDERAL	2
AFFIDAVIT	3
Total Ballots	473
Less - Inapplicable Federal/Special Presidential Ballots	(2)
Total Applicable Ballots	471
THOMAS P. DINAPOLI (DEMOCRATIC)	219
PAUL RODRIGUEZ (REPUBLICAN)	185
PAUL RODRIGUEZ (CONSERVATIVE)	9
THOMAS P. DINAPOLI (WORKING FAMILIES)	16
UNATTRIBUTABLE WRITE-IN (WRITE-IN)	1
UNCOUNTED WRITE-IN PER STATUTE (WRITE-IN)	1
Total Votes	431
Unrecorded	40

# Statement and Return Report by ED/AD General Election - 11/08/2022 Queens County



### **All Parties and Independent Bodies** State Comptroller (Citywide), vote for 1

State Comptioner (Citywide), vote in		Townson or a
21/40		
PUBLIC COUNTER	315	
MANUALLY COUNTED EMERGENCY	0	
ABSENTEE / MILITARY	81	
FEDERAL	3	
AFFIDAVIT	14	
Total Ballots	413	
Less - Inapplicable Federal/Special Presidential Ballots	(3)	
Total Applicable Ballots	410	
THOMAS P. DINAPOLI (DEMOCRATIC)	219	
PAUL RODRIGUEZ (REPUBLICAN)	146	
PAUL RODRIGUEZ (CONSERVATIVE)	3	
THOMAS P. DINAPOLI (WORKING FAMILIES)	10	
Total Votes	378	
Unrecorded	32	
22/40		
PUBLIC COUNTER	160	
MANUALLY COUNTED EMERGENCY	0	
ABSENTEE / MILITARY	31	
FEDERAL	0	
AFFIDAVIT	0	
Total Ballots	191	
Less - Inapplicable Federal/Special Presidential Ballots	0	
Total Applicable Ballots	191	
THOMAS P. DINAPOLI (DEMOCRATIC)	90	
PAUL RODRIGUEZ (REPUBLICAN)	79	
PAUL RODRIGUEZ (CONSERVATIVE)	4	
THOMAS P. DINAPOLI (WORKING FAMILIES)	10	
Total Votes	183	
Unrecorded	8	
23/40		
PUBLIC COUNTER	390	
MANUALLY COUNTED EMERGENCY	0	
ABSENTEE / MILITARY	129	
FEDERAL	2	
AFFIDAVIT	9	
Total Ballots	530	
Less - Inapplicable Federal/Special Presidential Ballots	(2)	
Total Applicable Ballots	528	
THOMAS P. DINAPOLI (DEMOCRATIC)	249	
PAUL RODRIGUEZ (REPUBLICAN)	199	
PAUL RODRIGUEZ (CONSERVATIVE)	15	
THOMAS P. DINAPOLI (WORKING FAMILIES)	23	
Total Votes	486	
Unrecorded	42	

### Statement and Return Report by ED/AD General Election - 11/08/2022 Queens County



# All Parties and Independent Bodies

	The same of the sa
260	
0	
32	
1	
6	
299	
(1)	
298	
155	
109	
1	
16	
281	
17	
373	
0	
83	
2	
7	
465	
(2)	
463	
232	
170	
2	
13	
417	
46	
575	
0	
71	
2	
10	
658	
(2)	
656	
286	
302	
15	
20	
623	
33	
	0 32 1 6 299 (1) 298 155 109 1 16 281 17 373 0 83 2 7 465 (2) 463 232 170 2 13 417 46 575 0 71 2 10 658 (2) 656 286 302 15 20 623

# Statement and Return Report by ED/AD General Election - 11/08/2022 Queens County



### **All Parties and Independent Bodies** State Comptroller (Citywide), vote for 1

State Comptroller (Citywide), vote for	<u> </u>	Common of the Co
028/40		
PUBLIC COUNTER	651	
MANUALLY COUNTED EMERGENCY	0	
ABSENTEE / MILITARY	84	
FEDERAL	1	
AFFIDAVIT	5	
Total Ballots	741	
Less - Inapplicable Federal/Special Presidential Ballots	(1)	
Total Applicable Ballots	740	
THOMAS P. DINAPOLI (DEMOCRATIC)	362	
PAUL RODRIGUEZ (REPUBLICAN)	291	
PAUL RODRIGUEZ (CONSERVATIVE)	23	
THOMAS P. DINAPOLI (WORKING FAMILIES)	32	
Total Votes	708	
Unrecorded	32	
29/40		
PUBLIC COUNTER	409	
MANUALLY COUNTED EMERGENCY	0	
ABSENTEE / MILITARY	74	
FEDERAL	3	
AFFIDAVIT	8	
Total Ballots	494	
Less - Inapplicable Federal/Special Presidential Ballots	(3)	
Total Applicable Ballots	491	
THOMAS P. DINAPOLI (DEMOCRATIC)	257	
PAUL RODRIGUEZ (REPUBLICAN)	175	
PAUL RODRIGUEZ (CONSERVATIVE)	9	
THOMAS P. DINAPOLI (WORKING FAMILIES)	25	
Total Votes	466	
Unrecorded	25	
30/40		
PUBLIC COUNTER	311	
MANUALLY COUNTED EMERGENCY	0	
ABSENTEE / MILITARY	63	
FEDERAL	0	
AFFIDAVIT	8	
Total Ballots	382	
Less - Inapplicable Federal/Special Presidential Ballots	0	
Total Applicable Ballots	382_	
THOMAS P. DINAPOLI (DEMOCRATIC)	212	
PAUL RODRIGUEZ (REPUBLICAN)	124	
PAUL RODRIGUEZ (CONSERVATIVE)	12	
THOMAS P. DINAPOLI (WORKING FAMILIES)	18	
Total Votes	366	

# Statement and Return Report by ED/AD General Election - 11/08/2022 Queens County



### All Parties and Independent Bodies

/40	
PUBLIC COUNTER	309
MANUALLY COUNTED EMERGENCY	0
ABSENTEE / MILITARY	42
FEDERAL	1
AFFIDAVIT	2
Total Ballots	354
Less - Inapplicable Federal/Special Presidential Ballots	(1)
Total Applicable Ballots	353
THOMAS P. DINAPOLI (DEMOCRATIC)	172
PAUL RODRIGUEZ (REPUBLICAN)	131
PAUL RODRIGUEZ (CONSERVATIVE)	9
THOMAS P. DINAPOLI (WORKING FAMILIES)	19
UNATTRIBUTABLE WRITE-IN (WRITE-IN)	1
Total Votes	332
Unrecorded	21
40	
PUBLIC COUNTER	316
MANUALLY COUNTED EMERGENCY	0
ABSENTEE / MILITARY	40
FEDERAL	1
AFFIDAVIT	5
Total Ballots	362
Less - Inapplicable Federal/Special Presidential Ballots	(1)
Total Applicable Ballots	361
THOMAS P. DINAPOLI (DEMOCRATIC)	154
PAUL RODRIGUEZ (REPUBLICAN)	175
PAUL RODRIGUEZ (CONSERVATIVE)	13
THOMAS P. DINAPOLI (WORKING FAMILIES)	6
MIKE COHN (WRITE-IN)	1
Total Votes	349
Unrecorded	12

# Statement and Return Report by ED/AD General Election - 11/08/2022 Queens County



# All Parties and Independent Bodies

33/40		
PUBLIC COUNTER	263	
MANUALLY COUNTED EMERGENCY	0	
ABSENTEE / MILITARY	53	
FEDERAL	1	
AFFIDAVIT	5	
Total Ballots	322	
Less - Inapplicable Federal/Special Presidential Ballots	(1)	
Total Applicable Ballots	321	
THOMAS P. DINAPOLI (DEMOCRATIC)	154	
PAUL RODRIGUEZ (REPUBLICAN)	126	
PAUL RODRIGUEZ (CONSERVATIVE)	8	
THOMAS P. DINAPOLI (WORKING FAMILIES)	12	
Total Votes	300	
Unrecorded	21	
34/40	<del>- :</del>	
PUBLIC COUNTER	239	
MANUALLY COUNTED EMERGENCY	0	
ABSENTEE / MILITARY	17	
FEDERAL	1	
AFFIDAVIT	5	
Total Ballots	262	
Less - Inapplicable Federal/Special Presidential Ballots	(1)	
Total Applicable Ballots	261	
THOMAS P. DINAPOLI (DEMOCRATIC)	123	
PAUL RODRIGUEZ (REPUBLICAN)	100	
PAUL RODRIGUEZ (CONSERVATIVE)	11	
THOMAS P. DINAPOLI (WORKING FAMILIES)	13	
Total Votes	247	
Unrecorded	14	
35/40	**	
PUBLIC COUNTER	144	
MANUALLY COUNTED EMERGENCY	0	
ABSENTEE / MILITARY	7	
FEDERAL	1	
AFFIDAVIT	1	
Total Ballots	153	
Less - Inapplicable Federal/Special Presidential Ballots	(1)	
Total Applicable Ballots	152	
THOMAS P. DINAPOLI (DEMOCRATIC)	61	
PAUL RODRIGUEZ (REPUBLICAN)	67	
PAUL RODRIGUEZ (CONSERVATIVE)	9	
THOMAS P. DINAPOLI (WORKING FAMILIES)	6	
Total Votes	143	
Unrecorded	9	

# Statement and Return Report by ED/AD General Election - 11/08/2022 Queens County



# All Parties and Independent Bodies

State Comptroller (Citywide), vote it	<u> </u>	The same of the sa
36/40		
PUBLIC COUNTER	35	
MANUALLY COUNTED EMERGENCY	0	
ABSENTEE / MILITARY	5	
FEDERAL	0	
AFFIDAVIT	0	
Total Ballots	40	
Less - Inapplicable Federal/Special Presidential Ballots	0	
Total Applicable Ballots	40	
THOMAS P. DINAPOLI (DEMOCRATIC)	20	
PAUL RODRIGUEZ (REPUBLICAN)	15	
PAUL RODRIGUEZ (CONSERVATIVE)	4	
THOMAS P. DINAPOLI (WORKING FAMILIES)	0	
Total Votes	39	
Unrecorded	1	
37/40		
PUBLIC COUNTER	558	
MANUALLY COUNTED EMERGENCY	0	
ABSENTEE / MILITARY	49	
FEDERAL	5	
AFFIDAVIT	3	
Total Ballots	615	
Less - Inapplicable Federal/Special Presidential Ballots	(5)	
Total Applicable Ballots	610	
THOMAS P. DINAPOLI (DEMOCRATIC)	198	
PAUL RODRIGUEZ (REPUBLICAN)	335	
PAUL RODRIGUEZ (CONSERVATIVE)	27	
THOMAS P. DINAPOLI (WORKING FAMILIES)	27	
UNATTRIBUTABLE WRITE-IN (WRITE-IN)	1	
Total Votes	588	
Unrecorded	22	
38/40		
PUBLIC COUNTER	401	
MANUALLY COUNTED EMERGENCY	0	
ABSENTEE / MILITARY	36	
FEDERAL	0	
AFFIDAVIT	0	
Total Ballots	437	
Less - Inapplicable Federal/Special Presidential Ballots	0	
Total Applicable Ballots	437	
THOMAS P. DINAPOLI (DEMOCRATIC)	156	
PAUL RODRIGUEZ (REPUBLICAN)	230	
PAUL RODRIGUEZ (CONSERVATIVE)	22	
THOMAS P. DINAPOLI (WORKING FAMILIES)	13	
Total Votes	421	
Unrecorded	16	

# Statement and Return Report by ED/AD General Election - 11/08/2022 **Queens County**



# All Parties and Independent Bodies

State Comptroller	(Citywide), vote for 1
-------------------	------------------------

- - - - - - -
- - - -
- - - -
- - -
- - -
- - -
- -
- -
-
_
-
-
_
_
_
_
_
_
_
_
_
-
_
_
_
_
_
<u></u>
<u>)</u>
_
_
_
_
_

# Statement and Return Report by ED/AD General Election - 11/08/2022 Queens County



# All Parties and Independent Bodies

042/40		
PUBLIC COUNTER	8	
MANUALLY COUNTED EMERGENCY	0	
ABSENTEE / MILITARY	0	
FEDERAL	0	
AFFIDAVIT	0	
Total Ballots	8	
Less - Inapplicable Federal/Special Presidential Ballots	0	
Total Applicable Ballots	8	
THOMAS P. DINAPOLI (DEMOCRATIC)	3	
PAUL RODRIGUEZ (REPUBLICAN)	4	
PAUL RODRIGUEZ (CONSERVATIVE)	0	
THOMAS P. DINAPOLI (WORKING FAMILIES)	0	
Total Votes	7	
Unrecorded	1	
043/40	·	
PUBLIC COUNTER	416	
MANUALLY COUNTED EMERGENCY	0	
ABSENTEE / MILITARY	51	
FEDERAL	1	
AFFIDAVIT	4	
Total Ballots	472	
Less - Inapplicable Federal/Special Presidential Ballots	(1)	
Total Applicable Ballots	471	
THOMAS P. DINAPOLI (DEMOCRATIC)	199	
PAUL RODRIGUEZ (REPUBLICAN)	212	
PAUL RODRIGUEZ (CONSERVATIVE)	22	
THOMAS P. DINAPOLI (WORKING FAMILIES)	22	
Total Votes	455	
Unrecorded	16	
044/40	· · · · · · · · · · · · · · · · · · ·	
PUBLIC COUNTER	158	
MANUALLY COUNTED EMERGENCY	0	
ABSENTEE / MILITARY	23	
FEDERAL	1	
AFFIDAVIT	0	
Total Ballots	182	
Less - Inapplicable Federal/Special Presidential Ballots	(1)	
Total Applicable Ballots	181	
THOMAS P. DINAPOLI (DEMOCRATIC)	79	
PAUL RODRIGUEZ (REPUBLICAN)	80	
PAUL RODRIGUEZ (CONSERVATIVE)	5	
THOMAS P. DINAPOLI (WORKING FAMILIES)	10	
Total Votes	174	
Unrecorded	7	

# Statement and Return Report by ED/AD General Election - 11/08/2022 Queens County



# All Parties and Independent Bodies

Take Companies (Oily mady), voice to	· ·	
45/40		
PUBLIC COUNTER	379	
MANUALLY COUNTED EMERGENCY	0	
ABSENTEE / MILITARY	31	
FEDERAL	0	
AFFIDAVIT	2	
Total Ballots	412	
Less - Inapplicable Federal/Special Presidential Ballots	0	
Total Applicable Ballots	412	
THOMAS P. DINAPOLI (DEMOCRATIC)	163	
PAUL RODRIGUEZ (REPUBLICAN)	199	
PAUL RODRIGUEZ (CONSERVATIVE)	12	
THOMAS P. DINAPOLI (WORKING FAMILIES)	24	
Total Votes	398	
Unrecorded	14	
6/40		
PUBLIC COUNTER	219	
MANUALLY COUNTED EMERGENCY	0	
ABSENTEE / MILITARY	26	
FEDERAL	3	
AFFIDAVIT	0	
Total Ballots	248	
Less - Inapplicable Federal/Special Presidential Ballots	(3)	
Total Applicable Ballots	245	
THOMAS P. DINAPOLI (DEMOCRATIC)	100	
PAUL RODRIGUEZ (REPUBLICAN)	112	
PAUL RODRIGUEZ (CONSERVATIVE)	12	
THOMAS P. DINAPOLI (WORKING FAMILIES)	13	
QUANDA FRANCIS (WRITE-IN)	2	
Total Votes	239	
	6	
Unrecorded 7/40	0	
	402	
PUBLIC COUNTER	493	
MANUALLY COUNTED EMERGENCY	0	
ABSENTEE / MILITARY	34	
FEDERAL	1	
AFFIDAVIT	3	
Total Ballots	(1)	
Less - Inapplicable Federal/Special Presidential Ballots	(1)	
Total Applicable Ballots	530_	
THOMAS P. DINAPOLI (DEMOCRATIC)	125	
PAUL RODRIGUEZ (REPUBLICAN)	345	
PAUL RODRIGUEZ (CONSERVATIVE)	27	
THOMAS P. DINAPOLI (WORKING FAMILIES)	19	
Total Votes	516	
Unrecorded	14	

# Statement and Return Report by ED/AD General Election - 11/08/2022 **Queens County**



# All Parties and Independent Bodies

200/40	
PUBLIC COUNTER	0
MANUALLY COUNTED EMERGENCY	0
ABSENTEE / MILITARY	0
FEDERAL	0
AFFIDAVIT	0
Total Ballots	0
Less - Inapplicable Federal/Special Presidential Ballots	0
Total Applicable Ballots	0_
THOMAS P. DINAPOLI (DEMOCRATIC)	0
PAUL RODRIGUEZ (REPUBLICAN)	0
PAUL RODRIGUEZ (CONSERVATIVE)	0
THOMAS P. DINAPOLI (WORKING FAMILIES)	0
Total Votes	0
201/40	
PUBLIC COUNTER	0
MANUALLY COUNTED EMERGENCY	0
ABSENTEE / MILITARY	0
FEDERAL	0
AFFIDAVIT	0
Total Ballots	0
Less - Inapplicable Federal/Special Presidential Ballots	0
Total Applicable Ballots	0
THOMAS P. DINAPOLI (DEMOCRATIC)	0
PAUL RODRIGUEZ (REPUBLICAN)	0
PAUL RODRIGUEZ (CONSERVATIVE)	0
THOMAS P. DINAPOLI (WORKING FAMILIES)	0
Total Votes	0
202/40 COMBINED into: 201/40	
203/40 COMBINED into: 014/40	
204/40	
PUBLIC COUNTER	0
MANUALLY COUNTED EMERGENCY	0
ABSENTEE / MILITARY	0
FEDERAL	0
AFFIDAVIT	0
Total Ballots	0_
Less - Inapplicable Federal/Special Presidential Ballots	0
Total Applicable Ballots	0
THOMAS P. DINAPOLI (DEMOCRATIC)	0
PAUL RODRIGUEZ (REPUBLICAN)	0
PAUL RODRIGUEZ (CONSERVATIVE)	0
THOMAS P. DINAPOLI (WORKING FAMILIES)	0
Total Votes	0
205/40 COMBINED into: 026/40	
·	

# Statement and Return Report by ED/AD General Election - 11/08/2022 Queens County





	ctate comparency (city wide); vote for 1	~40mp>-
206/40 COMBINED into: 026/40		
207/40 COMBINED into: 027/40		
208/40 COMBINED into: 027/40		
209/40 COMBINED into: 027/40		
210/40 COMBINED into: 027/40		
211/40 COMBINED into: 035/40		
212/40 COMBINED into: 035/40		
213/40 COMBINED into: 035/40		

# Statement and Return Report by ED/AD General Election - 11/08/2022 Queens County All Parties and Independent Bodies State Comptroller (Citywide), vote for 1

